Part VI of the Review considers the challenges of building and sustaining frameworks for international collective action on climate change.

It considers the various dimensions of action that will be required to reduce the risks of climate change: both for mitigation (including through carbon prices and markets, interventions to support low-carbon investment and technology diffusion, cooperation on technology development and deployment, and action to reverse deforestation), and for adaptation.

These dimensions of action are not independent. For example, a carbon price is essential to provide incentives for investment in low-carbon technology around the world, and can be strongly complemented by international co-operation to bring down the costs of new low-carbon technologies. The success of international co-operation on mitigation will determine the scale of action required for adaptation.

Part VI is structured as follows:

- Chapter 21 provides a framework for understanding international collective action, drawing on insights from game theory and international relations, and sets out an overview of existing international co-operation on climate change.
- Chapter 22 examines the challenge of creating a broadly comparable price for carbon around the world. It considers what can be learned from the implementation of the Kyoto Protocol, and looks at the scope for expanding and linking emissions trading schemes.
- Chapter 23 considers how the transition to a global low-carbon economy can be accelerated through action to promote the diffusion of technology and investment in low-carbon infrastructure in developing countries and economies in transition. It explores current arrangements including the Clean Development Mechanism and considers how flows of carbon finance can be transformed to respond to the scale of the challenge.
- Chapter 24 provides an analysis of how international co-operation can accelerate innovation in low-emission technologies and in technologies for adaptation.
- Chapter 25 considers the opportunities that exist to reverse the emissions from land use, and in particular the challenge of providing economic incentives to reduce deforestation.
- Chapter 26 examines how international arrangements for adaptation can support national efforts and contribute to an equitable international approach.
- Chapter 27 brings the Review to a conclusion, emphasising the importance of building and sustaining international collective action on climate change.

## 21 Framework for Understanding International Collective Action for Climate Change

### **Key Messages**

Climate change mitigation raises the classic problem of the provision of a global public good. It shares some key characteristics with other environmental challenges that require the international management of common resources to avoid free riding.

International collective action is already taking place in a wide variety of forms, including multilateral, coordinated and parallel approaches.

- Multilateral frameworks such as the UNFCCC and Kyoto Protocol provide an essential foundation to build further co-operation.
- Partnerships, networks and organisations such as the International Energy Agency facilitate coordinated international action.
- Mutual understanding of domestic policy goals supports further action: the EU, China, and California are amongst those that have adopted strong mandatory initiatives that will reduce the growth of greenhouse gas emissions.

Stronger, more coordinated action is required to stabilise concentrations of greenhouse gases in the atmosphere. Successful efforts in many areas, including the protection of the ozone layer, have demonstrated that international co-operation can overcome issues of free riding. Insights from game theory help to inform the design of frameworks for international action.

Countries usually honour international commitments where they conform to shared notions of responsible behaviour, even through international law provides weak tools to enforce co-operation. Existing multilateral frameworks can be enhanced by creating a shared understanding of long-term goals and responsible behaviour.

The transparency and comparability of national action across a range of dimensions of effort are key to mutual understanding and recognition of what others are doing, as well as ensuring public accountability. Enhancing them will require a strong response from existing multilateral institutions, including those with expertise in monitoring economic policy.

Widespread public understanding of the climate change problem and support for action is growing rapidly. Public awareness and support is crucial for encouraging and sustaining co-operation.

### 21.1 Introduction

Climate change is one of the greatest challenges to international co-operation the world is currently facing. As we have described in the preceding Parts of this Review, the scale of the problem and consequences of failure to tackle it are immense. This Review has made a compelling case for action – on both mitigation and adaptation – demonstrating that the global economic costs of business as usual paths are likely to far outweigh the costs of taking action to reduce the risks. We have also explored some of the local and regional co-benefits that can act as incentives to take action. A wide range of policy tools for mitigation and adaptation are available to national governments. However, no two countries will face exactly the same situation in terms of impacts or the costs and benefits of action, and no country can take effective action to control the risks that they face alone. International collective action to tackle the problem is required because climate change is a global public good – countries can freeride on each others' efforts – and because co-operative action will greatly reduce the costs of both mitigation and adaptation. The international collective response to the climate change problem required is therefore unique, both in terms of its complexity and depth.

This chapter sets out a framework for understanding the scale and type of international collective action required for climate change. The first section examines and applies theories and analyses of collective action that have been developed, pointing out both their insights

and limitations. The next section reviews the current arrangements for action on climate change including multilateral, coordinated and parallel action, and initiatives by the private sector that go beyond international frameworks. The final section considers how to build on these initiatives to develop an international response at the much larger scale that is now required, and how to develop an effective and transparent approach to sustaining cooperation.

### 21.2 Understanding international collective action

Reducing the risks of climate change is the most important example of the provision of a global public good, as explained in Chapter 2. It is also in many ways the 'purest' example of a public good in that emissions of greenhouse gases (GHGs) from any one country have the same effect on the atmosphere as those from any other. Climate change also shares some key characteristics with other environmental challenges that require the international management of common resources, including the depletion of fisheries<sup>1</sup>, the protection of the ozone layer, and with the provision of global public goods in other areas including health and development co-operation. While the impact of climate change is much larger in scale that any of these, there is much to be learnt from the experience of tackling these other problems.

Economists seek to understand the incentives relevant to situations that require collective action, and have studied the institutional arrangements that can facilitate co-operation. The study of collective action is concerned with understanding how to overcome the market failures that lead to the under-provision of public goods where individuals or countries face an incentive to free-ride on the actions of others<sup>2</sup>.

In The Logic of Collective Action, Olson (1965) argues that rational, self-interested individuals would not act to secure a common interest unless they were coerced, or induced to do so with incentives that were not available to those who did not participate. Collective action by independent sovereign nations is particularly challenging. In the area of climate change, there is no supranational authority to provide coercive sanctions<sup>3</sup>, so co-operation requires that nations perceive sufficient benefits that they are willing to participate in international treaties or other arrangements, and share a common vision of responsible behaviour. They must also recognise that without their involvement, international collective action may fail.

#### Game theory is a tool that economists have used to study the challenges of collective action, especially the problems of provision of local and global public goods.

Game theory has been used to explore the underlying structure of some common problems. The Prisoner's Dilemma Game<sup>4</sup> has been used to explore a wide range of situations in which individuals act rationally in the light of their own situation and yet find themselves faced with an outcome that leaves them worse off than if they were able to co-operate.

<sup>&</sup>lt;sup>1</sup> See, for example, Gissurarson (2000).

<sup>&</sup>lt;sup>2</sup> Wicksell K. (1896) identified the problem of free-riding. He showed that the voluntary provision of public goods

would lead to undersupply, because all actors hope that others will bear the cost of provision, so do not contribute. <sup>3</sup> In the area of international trade, for example, the rules-based World Trade Organisation exists and can exert coercive sanctions on countries. International trade - or rather, its liberalisation - has some public-good properties akin to action on climate change. The theory of comparative advantage suggests that the world as a whole can gain from the global reduction of trade barriers. However, countries may not wish to liberalise their markets fully and forswear tariffs, because of market power in international markets or distributional impacts. Impacts on the distribution of income can arise, for example, where the returns to capital and the returns to labour before liberalisation differ from the world average. There are also other potential barriers such as security - for example in food and energy production. Schelling (2002) suggests that countries are more willing to accept coercive sanctions in the area of international trade because it is a detailed system based on reciprocity - most sanctions tend to be bilateral and specific, so parties can retaliate and make penalties fit the crime. As we have noted in Chapter 2, the beneficiaries of action on climate change can't so easily organise themselves: today's poor as well as the generations as vet unborn.

<sup>&</sup>lt;sup>4</sup>This is described in any standard microeconomic or game theory textbook, such as Gibbons (1992).

### Box 21.1 Tragedy of the Commons?

Hardin (1968) set out an example of how private incentives might be expected to operate in the absence of co-operation to manage a common environmental resource. In *The Tragedy of the Commons*, he showed that individual farmers had powerful short-term incentives to contribute to the overgrazing and destruction of common land.

The metaphor has been criticised as oversimplified. Ostrom (1990) demonstrated that many local communities can and do co-operate to manage common resources, from irrigation networks to forests. In an article reviewing the impact of Hardin's views, *The Struggle to Manage the Commons*, Dietz, Ostrom and Stern (2003) considered how global trends that drive environmental change limit the ability of local commitments to respond to those challenges.

Global environmental issues require choices to be made between clear and immediate local incentives and diffuse, long-term global benefits. These challenges cannot be resolved through local community action. They require co-operation between governments, as well as community involvement in local implementation.

The theory of collective action now recognises that many types of games are relevant, and in particular that strategic behaviour and repeated games provide a number of important insights for understanding how to promote international co-operation<sup>5</sup>.

- Changing the structure of the incentives in the game can make co-operation more attractive. This can happen through increasing the shared understanding and awareness of the benefits of co-operation and making links to a wider range of benefits as well as through creating side payments (or, where costs of action are involved, sharing costs differently) to secure co-operation.
- Reciprocity plays a key role in situations where the players facing the prisoners' dilemma have the opportunity to play *repeated games* and remember the previous choices of the other player. In particular, many players adopt a strategy of *conditional co-operation*, in which they contribute more to the provision of a public good the more others contribute<sup>6</sup>.
- In repeated games, increasing the frequency of contact and transparency contributes to building co-operation, just as institutional structures and repeated negotiations do in international agreements<sup>7</sup>.
- In repeated games, options for renegotiation of the rules at key stages play an important role<sup>8</sup>. Compliance mechanisms that rely on harsh punishments are hard to enforce, as they often have a detrimental effect on the punisher as well as the punished and create incentives for both the punisher and the defector to seek renegotiation in the event of a breach of co-operation<sup>9</sup>.
- Reputation can play a significant role in influencing outcomes. A leader can create a positive dynamic by demonstrating a willingness to co-operate, and the actions of the leader have a strong influence on the beliefs that others in the game hold about the prospects for co-operation. It does not make a difference whether others in the game interpret these actions as 'rational' or 'irrational' the point is they simply establish reputation<sup>10</sup>.

<sup>&</sup>lt;sup>5</sup> See, for example, Sandler (2004).

<sup>&</sup>lt;sup>6</sup> See, for example, Sugden (1984); Joyce *et al*, (1995); Fischbacher, Gachter and Fehr (2001).

<sup>&</sup>lt;sup>7</sup> See, for example, Axelrod (1984).

<sup>&</sup>lt;sup>8</sup> See, for example, Bernheim, and Ray (1989), Farrell and Maskin (1989).

<sup>&</sup>lt;sup>9</sup> See, for example, Pecorino (1999).

<sup>&</sup>lt;sup>10</sup> See, for example, Kreps *et al* (1982), Seabright (1993); Gaechter (2006).

Though extremely useful as a starting point for analysing international collective action, most of these theories tend to focus only on self-interest very narrowly defined, and so leave out perspectives on responsibility and ethical standards – for example, the views on what constitutes human decency that are expressed by the public. This does not mean the theories should be ignored – on the contrary, their conclusions are always imperative to implement correctly. However, a broader vision can acknowledge the important senses of community and shared endeavour that are evident in the history of many international frameworks for co-operation.

### Game theory has been used to try to identify key criteria for the design of frameworks for international collective action on climate change.

Arrangements for global collective action exist across a wide range of issues including international trade, health, development aid, terrorism and environmental protection. Sandler (2004) identified a number of conditions that would make it more or less likely that collective action would succeed in different circumstances. He found that international collective action was more likely to succeed where there was sufficient mutual self-interest (for example, international standards for telecommunications or aviation); in response to recognition of a shared threat (for example, increased co-operation on counter-terrorism in the immediate aftermath of 9/11), and where there was leadership by a dominant nation (for example, the role of the USA in securing agreement to protect the ozone layer). The barriers to action on climate change therefore included perceptions that country-specific costs of action dwarfed the benefits of action, and that was exacerbated by considerable uncertainty over the latter.

Barrett (2005) applied the lessons of collective action and game theory to an extensive review of over 190 arrangements for environmental co-operation – from the North Pacific Fur Seal Treaty to the Montreal Protocol on Ozone Depleting Substances. From this he concluded that the most successful treaties create a gain for all their parties, and sustain co-operation by changing the rules of the game – by restructuring the incentives for countries to participate and for parties to comply. Box 21.2 provides an example. Barrett suggested this requires a combination of carrots and sticks. Compensating payments may promote wide participation (for example because they distribute the gains from co-operation equally), while penalties, that are not too high to lack credibility, may deter non-participation and non-compliance.

### Box 21.2 Gaining cross-country participation to protect the ozone layer<sup>11</sup>

The Montreal Protocol on Substances that Deplete the Ozone Layer is often cited as an example of successful international co-operation. Just 24 countries signed the original Protocol in 1987, but as at October 2006, the Protocol has 74 ratifications, including the major developing countries. Emissions of most depleting substances have been brought under control. There are strong signs that the ozone layer will recover within the next 100 years.

Several factors contributed to the success of the Protocol. First, there was a high degree of scientific consensus and evidence that there was a problem that required urgent political action, and public opinion galvanised politicians. The Protocol thus established targets and timetables to phase out the use of ozone depleting chemicals, based on recommendations of expert panels including government and industry representatives. Second, although developing countries initial consumption of ozone depleting substances was low, it was growing fast. Developing countries participated because of the science, and because of the financial support provided for their transition to phase out of harmful substances – albeit at a slower pace than that for developed countries. However, the flows involved were not great, and were time-limited. Third, Montreal recognised the importance of stimulating and developing access to technologies in developing countries. Finally, establishing groups of likeminded countries was useful in providing a forum to examine the complex issues involved in and consequences of taking action.

<sup>&</sup>lt;sup>11</sup> Brenton (1994).

### 21.3 Existing international arrangements for co-operation on climate change

International collective action to provide global public goods at the appropriate level can take place in a wide variety of ways, including specific binding treaties, arrangements embedded in other agreements, aspirational declarations, and participation in partnerships and regional coalitions. Formal multilateral agreements are at one end of a spectrum of co-operation, and can, if commitment is strong or enforcement mechanisms are credible, provide a high degree of assurance that countries will contribute to meeting shared goals. Other mechanisms allow for coordinated action even where there is no international legal instrument creating binding obligations. In some areas, where a number of actors perceive an advantage or a responsibility to adopting a leading position, parallel action is motivated by unilateral goals that may themselves be informed by an understanding of the magnitude of the climate change challenge.

### The UN Framework Convention on Climate Change and the Kyoto Protocol embody the core principles of a multilateral response to climate change.

The international response to climate change dates back to 1979 when the first World Climate Conference highlighted concerns arising from the increased carbon dioxide in the atmosphere. In 1988 the UN General Assembly passed a resolution, proposed by Malta, in favour of the protection of the climate for present and future generations. In the same year, the World Meteorological Organisation and the United Nations Environment Programme jointly created the Intergovernmental Panel on Climate Change (IPCC). The IPCC issued its First Assessment Report in 1990, confirming that climate change was a real concern and that human activities were likely to be contributing to it.

In recognition of the global nature of the problem, the United Nations Framework Convention on Climate Change (UNFCCC) was agreed at the Earth Summit in Rio de Janeiro in 1992. 189 countries, including all major developed and developing countries, have ratified the Convention<sup>12</sup>. The UNFCCC sets the overarching objective for multilateral action: to stabilise greenhouse gas (GHG) concentrations in the atmosphere at a level that avoids dangerous anthropogenic climate change. It also establishes key principles to guide the international response, in particular that countries should act consistently with their responsibility for climate change as well as their capacity to do so, and that developed countries should take the lead, given their historical contribution to greenhouse gas emissions. The Convention places a commitment to act on all countries. Whereas for developing countries this commitment is unquantified and linked to assistance from developed countries, the developed countries agreed to return greenhouse gas emissions to 1990 levels by 2000.

The Kyoto Protocol, agreed in December 1997, set out an approach for binding international action and agreed specific commitments up to 2012. It entered into force in February 2005 and has been ratified by 162 countries<sup>13</sup>. However, the US and Australia have declined to join the Protocol, and the Canadian administration has signalled that it is likely to be unable to meet its commitments<sup>14</sup>.

# Climate change is becoming central to international economic relations, along with issues such as trade, development and energy security. A range of other institutions and arrangements support coordinated or parallel action on energy policy and land-use change.

Climate change is now a regular part of the agenda for G8 Summits, along with other aspects of international economic relations including trade and development. The Evian Summit in 2003 resulted in a statement on co-operation on various aspects of science and technology; at Gleneagles in 2005 leaders committed to an Action Plan for Climate Change, Clean Energy and Sustainable Development and launched a dialogue with other major economies; and at St Petersburg in 2006 the links between climate change and energy security were explored. Japan has asked for a report on progress from the Gleneagles Dialogue at its summit in 2008.

 $<sup>^{12}</sup>_{12}$  As of October 2006.

<sup>&</sup>lt;sup>13</sup> As of October 2006.

<sup>&</sup>lt;sup>14</sup> Lessons from the experience gained from implementation of the Kyoto Protocol are considered in Chapter 22.

G8 declarations are non-binding, but they have provided strong direction to a range of other international bodies (including the IFIs and the International Energy Agency (IEA)).

The IEA provides a forum for energy ministers from OECD member countries to debate energy policy and provides a wide range of technical information to support national policymaking. It now produces detailed analyses of the prospects for energy efficiency and technology to reduce greenhouse gas emissions from energy. Energy ministers at the IEA Ministerial in March 2005 considered the challenge of climate change and set out a vision of a "clean, clever and competitive" energy future. The International Energy Forum (IEF) also provides an opportunity to discuss energy policy responses to climate change, as it brings together oil producers including OPEC, and energy consumers including the IEA.

### Box 21.3 Gleneagles Dialogue on Climate Change, Clean Energy and Sustainable Development

The Gleneagles Dialogue is a process that brings together 20 countries with the greatest energy consumption, including the G8 and the major emerging economies of Brazil, China, India, Mexico and South Africa, and allows them to discuss informally innovative ideas and new measures to tackle climate change outside the formal negotiations under the UNFCCC. The Gleneagles Dialogue will also monitor the implementation of the Plan of Action, to ensure delivery of the commitments made by the G8 heads. To assist with the implementation of the Plan of Action, the G8 asked the IEA to develop and advise on alternative energy scenarios and strategies aimed at a 'clean, clever and competitive' energy future. In addition, the G8 have engaged with the World Bank and other international financial institutions to create a new investment framework for clean energy and development, including investment and financing.

The second Gleneagles Dialogue Ministerial meeting was held in Mexico in October 2006. The meeting saw progress on the Gleneagles Plan of Action (on which the Japanese Presidency of the G8 will receive a report in 2008); discussed the progression and debated the future direction of the work undertaken by the World Bank and other International Financial Institutions; considered how the IEA's programme of work can be utilised by governments; and debated the global economic implications of many of these policies.

Climate change is also becoming increasingly important in the work of UN and other agencies (including the UN Environment Programme, and the UN Food and Agriculture Organisation) and partnerships (including. PROFOR, the collaborative programme on forests hosted by the World Bank) dealing with land use and agriculture.

In addition to formal multilateral arrangements, international partnerships launched in recent years allow interested governments, NGOs and private sector firms to co-operate in relevant areas. Some of these have been particularly successful at identifying opportunities for profitable action on climate change, including the Renewable Energy and Energy Efficiency Partnership and the Methane to Markets Partnership.

The Asia Pacific Partnership, launched in 2005, brings together energy, environment and foreign ministers and industry representatives from Australia, China, India, Japan, South Korea, and the USA – countries together responsible for around 50% of global GHG emissions, energy consumption, GDP and population. It has eight sectoral working groups, providing opportunities for networking and the development of joint public-private research and commercial projects for reducing greenhouse gas emissions. Other partnerships, such as the Carbon Sequestration Leadership Forum (CSLF) are focused on particular technologies, and will be discussed further in Chapter 24.

### Many countries, regions, and cities have adopted approaches that complement and go beyond action under the multilateral framework.

National initiatives and policy measures designed to foster national and international cooperation in support of global environment issues are numerous, and rising in numbers. They can be found in countries at all stages of development. A comprehensive UNDP study (2005) found that more than half of these policy measures flow from national policy choices, while the others are undertaken in co-operation with multilateral organisations.

Table 21.1	Goals on climate change and clean energy adopted by 10 largest economies
Brazil	<ul> <li>National objective to increase the share of alternative renewable energy sources (biomass, wind and small hydro) to 10% by 2030</li> <li>Programmes to protect public forests from deforestation by designating some areas that must remain unaltered and others only for sustainable use</li> </ul>
China	<ul> <li>The 11<sup>th</sup> Five Year Plan contains stringent national objectives including</li> <li>20% reduction in energy intensity of GDP from 2005 to 2010</li> <li>10% reduction in emission of air pollutants</li> <li>15% of energy from renewables within the next ten years</li> </ul>
France	<ul> <li>Kyoto Protocol commitment to cap GHG emissions at 1990 levels by the period 2008-2012</li> <li>National objective for 25% reduction from 1990 levels of GHGs by 2020 and fourfold reduction (75-80%) by 2050</li> </ul>
Germany	<ul> <li>Kyoto Protocol commitment to reduce GHG emissions by 21% on 1990 levels by the period 2008-2012</li> <li>Offered to set a target of 40% reduction below 1990 levels by 2020 if EU accepts a 30% reduction target</li> <li>National objective to supply 20% of electricity from renewable sources by 2020</li> </ul>
India	<ul> <li>The 11<sup>th</sup> Five Year Plan contains mandatory and voluntary measures to increase efficiency in power generation and distribution, increase the use of nuclear power and renewable energy, and encourage mass transit programmes.</li> <li>The Integrated Energy Policy<sup>15</sup> estimates that these initiatives could reduce the GHG intensity of the economy by as much as one third.</li> </ul>
Italy	<ul> <li>Kyoto Protocol commitment to reduce GHG emissions by 6.5% on 1990 levels by the period 2008-2012</li> <li>National objective to increase share of electricity from renewable resources to 20% by 2010</li> </ul>
Japan	<ul> <li>Kyoto Protocol commitment to reduce GHG emissions by 6% on 1990 levels by the period 2008-2012</li> <li>National objective for 30% reduction in energy intensity of GDP from 2003 to 2030</li> </ul>
Russian Federation	<ul> <li>Kyoto Protocol commitment to cap GHG emissions at 1990 levels by the period 2008-2012</li> </ul>
United Kingdom	<ul> <li>Kyoto Protocol commitment to reduce GHG emissions by 12.5% on 1990 levels by the period 2008-2012</li> <li>National objectives to reduce CO<sub>2</sub> emissions by 20% on 1990 levels by 2010 and by 60% on 2000 levels by 2050</li> </ul>
United States of America	<ul> <li>Voluntary federal objective to reduce GHG intensity level by 18% on 2002 levels by 2012</li> <li>California, the largest state, in the USA, has an objective to reduce CO<sub>2</sub> emissions by 80% on 1990 levels by 2050.</li> <li>States in the North-East and mid-Atlantic have set up the Regional Greenhouse Gas Initiative to cut emissions to 2005 levels between 2009 and 2015, and by a further 10% between 2015 and 2018.</li> </ul>

The majority of the world's largest economies now have goals in place to reduce carbon emissions, or to decrease energy intensity increase renewable energy and decrease deforestation. Countries have adopted a range of goals; if they can successfully deliver these, emissions will be reduced significantly below their 'business as usual' path. Table 21.1

<sup>&</sup>lt;sup>15</sup> Add reference to India Integrated Energy Policy

summarises some of the relevant goals adopted by countries that account for around two thirds of the global economy and emissions.

Half the world's population lives in cities and many more travel into cities to work each day. By some estimates, urban areas account for 78% of carbon emissions from human activities<sup>16</sup>. Increasingly cities are taking initiatives aiming to reduce emissions. The Clinton Climate Initiative and the Large Cities Climate Leadership Group, a grouping of 22 of the largest cities in the world, have pledged to reduce emissions and increase energy efficiency by creating a purchasing consortium to lower the prices of energy-saving products and accelerate their development. Cities in the developing world have also taken action, for example tackling local air pollution and congestion in ways that also have the effect of reducing greenhouse gas emissions.

### International companies are taking a lead in demonstrating how profits can be increased while reducing emissions from industrial activities globally.

Multinational companies are accountable for their operations around the world, and a growing number of business leaders would now prefer to see a clear long-term international framework<sup>17</sup>. In many ways, large companies have longer time horizons than governments, and are making their own forecasts of where policy is likely to go, based in part on their views of current and future public opinion. For example, in an open letter to the British Prime Minister ahead of the G8 Summit, one group of business leaders said "We need to create a step-change in the development of low-carbon goods and services by rapidly scaling up our existing investments and starting to invest in new technologies. To achieve this, we need a strong policy framework that creates a long-term value for carbon emissions reductions and consistently supports and incentivises the development of new technologies."<sup>18</sup> The World Economic Forum has also convened a round table on climate change, which included businesses from around the world. A statement from the group urged G8 governments to "establish a long-term, market-based policy framework extending to 2030 that will give investors in climate change mitigation confidence in the long-term value of their investments"<sup>19</sup>.

Businesses are motivated by opportunities to reduce costs from increased energy efficiency (as BP demonstrated through its introduction of an internal emissions trading scheme) and by intelligent forecasting of future markets – as for example with the development of hybrid cars by some auto manufacturers, the emphasis on low-carbon innovation in GE's Ecomagination campaign, and moves to explore non-fossil energy sources and carbon capture and storage by several major power and energy companies. We have discussed some of these incentives in Chapter 12. They are also motivated by opportunities to define and demonstrate responsible behaviour, including by protecting their staff and customers from the impacts of their emissions. Box 21.2 provides several examples.

Pressure from campaigners and stakeholders (including institutional investors and the general public) is also leading to increased board-level oversight of climate change risks. There have been several attempts to establish the legal liability of companies for their emissions, inspired by precedents including class action suits over tobacco and asbestos. Institutional investors are keen to see companies avoid being drawn into litigation. The US-based Ceres coalition of investors, environmental and public interest organisations regularly assesses the performance of companies in managing these and other direct and indirect risks from climate change<sup>20</sup>. In the UK, the Institutional Investors Group on Climate Change (representing investors with over \$1 trillion in assets) has pledged to work with governments and companies to promote a co-ordinated international response to climate change<sup>21</sup>.

<sup>&</sup>lt;sup>16</sup> http://www.epa.gov/oppeoee1/globalwarming/greenhouse/greenhouse16/vanguard.html

<sup>&</sup>lt;sup>17</sup> See, for example Browne (2004).

<sup>18</sup> http://www.cpi.cam.ac.uk/bep/clgcc/

<sup>&</sup>lt;sup>19</sup> http://www.weforum.org/pdf/g8\_climatechange.pdf

<sup>&</sup>lt;sup>20</sup> http://www.ceres.org/pub/publication.php?pid=84

<sup>&</sup>lt;sup>21</sup> http://www.iigcc.org/docs/PDF/Public/IIGCC InvestorStatementonClimateChange.pdf

### Box 21.4 Visions for a zero carbon society - private sector leadership on climate change

A number of multinational companies in several sectors, including the automotive, power, energy intensive and financial industries, have begun to identify strategies for a zero-carbon society.

**Toyota** aim to build recyclable cars with zero emissions by minimising the environmental impact of vehicles over the lifecycle of a car. Energy use can be reduced through efficient manufacturing and production, engine types offer potential to reduce emissions from driving, and disposal at the end of life has been part of their vision of sustainable mobility.

In 2002, **Avis Europe** introduced a scheme to allow their car hire customers to offset carbon emissions, in partnership with the CarbonNeutral company (formerly Future Forests). They state that they have become 'carbon neutral' by 2005 by using their buildings more efficiently, recycling materials, and offsetting non-reducible emissions via tree planting and support of renewable energy and technology projects to reduce GHG emissions.

**Vattenfall**, an energy company that operates hydro, nuclear and coal generators has been developing and implementing three main  $CO_2$ -reducing measures: optimisation of existing technology to reduce emissions per unit of energy, increased use of non-CO<sub>2</sub> energy sources, and a long-term project to capture and permanently store  $CO_2$  from fossil-fuel power plants.

**Alcan** has an ambition to become 'climate neutral' by no later than 2020 through the full lifecycle of its aluminium products. They have sought to increase energy efficiency through continued research and development in technology and process improvements, as well as reducing GHG emissions related to energy use, and pursuing the best energy mix from available energy resources and non carbon-based energy projects.

**HSBC** became the world's first major bank to become 'carbon neutral' in December 2005. To meet this goal, a Carbon Management Plan has been put in place which consists of three parts: reducing direct emissions, reducing the carbon intensity of the electricity used by buying from renewable sources where feasible, and offsetting the remaining  $CO_2$  from the bank's own operations by buying emission reductions from 'green' projects.

### 21.4 Building and sustaining coordinated global action on climate change

## The scale of action required to reduce the risk of dangerous climate change requires both broad participation and high levels of ambition by all countries.

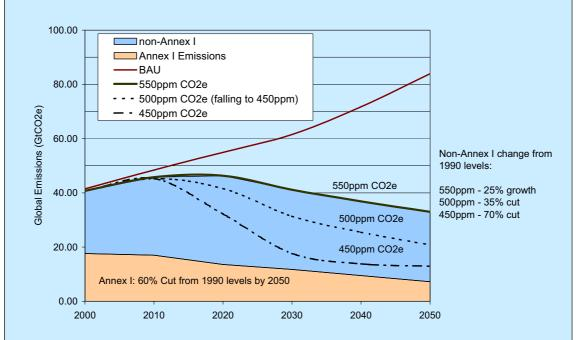
The existing international arrangements, national goals and business-led initiatives provide a strong foundation for action. Much has been learned in the last fifteen years, and there is growing international momentum to support moves to co-operation on a much greater scale. The UNFCCC Dialogue on Long-term Action, the Kyoto Protocol discussions on the second commitment period, and a range of partnerships and initiatives provide room to explore a range of approaches.

We have argued in Chapter 13 of this Review that there is a strong case for stabilisation between 450-550ppm  $CO_2e$ . This would require very strong action to limit and reduce global emissions, starting now and continuing over the next 50-100 years. Robust, durable frameworks for international co-operation, based on a shared understanding of long-term goals, are required to meet this challenge.

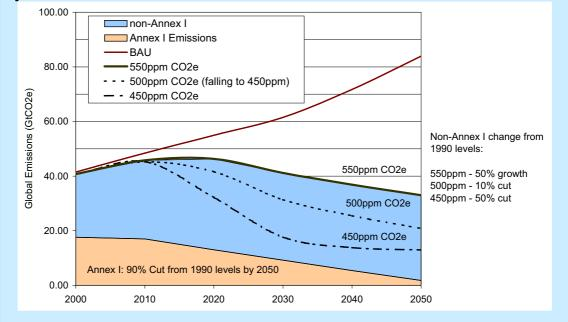
It is essential that all major developed countries participate in this action. However, this will not be enough. Figures 21.1 and 21.2 demonstrate this by showing the extent of action that might be required globally for different possible stabilisation goals, given assumptions about emissions reductions by 2050 made by developed countries on their 1990 levels of

emissions<sup>22</sup>. For example, even if developed countries reduce their emissions by 60% on their 1990 levels by 2050, depending on the overall stabilisation goal, the remaining emissions from developing countries could not exceed an increase of 25% on 1990 levels by 2050<sup>23</sup>.

## Figure 21.1 Emissions reductions in developed and developing countries, where developed countries take responsibility for cuts equal to 60% of their 1990 emissions by 2050.



## Figure 21.2 Emissions reductions in developed and developing countries, where developed countries take responsibility for cuts equal to 90% of their 1990 emissions by 2050



 $<sup>^{22}</sup>$  In Chapter 22, research is cited that, for developed countries, 60% to 90% cuts on 1990 GHG emissions are required to meet 450ppm and 550ppm CO<sub>2</sub>e stabilisation goals respectively.

<sup>&</sup>lt;sup>23</sup> This is in the context of the fact that developing countries' emissions as a whole have already increased substantially in recent years. GHG emissions in non-Annex I countries grew by 17% between 1990 and 2000, while they grew by 3% in Annex 1 countries over the same period.

The distinction between developed countries <u>taking responsibility for</u> emissions reductions and <u>making physical reductions</u> within their borders is an important one. This is because the former can drive investment flows globally that can make it possible for developing countries to limit their emissions far below the levels they would otherwise be expected to reach.

For example, were developed countries to take responsibility for reducing their emissions in 2050 by 90% on their 1990 levels, but put in place frameworks that allowed at least 50% of the investment in meeting these goals to take place outside their physical borders, they could meet the rest through investment in reducing carbon emissions in developing countries. This would mean, depending on the overall stabilisation goal, developing countries would still have to reduce the emissions within their physical borders in 2050 by around 50% on 1990 levels, but we calculate that they could also have flows of up to US\$40 billion per year that could be directed towards helping achieve this<sup>24</sup>. Therefore, the more that developed countries commit to taking responsibility for, the more incentives could be provided for developing countries that take on commitments to limit or reduce emissions themselves.

It remains important that developing countries do take on commitments – in suitable forms and with the appropriate support. If the investment flows that are created by the rich countries take place only through the use of project mechanisms that allow them to offset their own commitments through action elsewhere, without any responsibility on the part of the recipient countries to take appropriate steps to constrain other sources of emissions themselves, there is a substantial risk of moral hazard<sup>25</sup>.

Reductions on this scale are likely to be achieved only within frameworks that reduce the costs of action as far as possible, and that support an equitable distribution of effort. The following chapters will consider how global carbon markets can be mobilised to create the appropriate price signals and channel investment towards a low-carbon economy in both rich and poor countries, and how these frameworks apply to technology co-operation and reversing emissions from land use change.

## The key challenge is to devise an agreement or a set of arrangements that attracts wide participation including all countries with significant sources of emissions, and achieves deep and lasting reductions in emissions from all sectors.

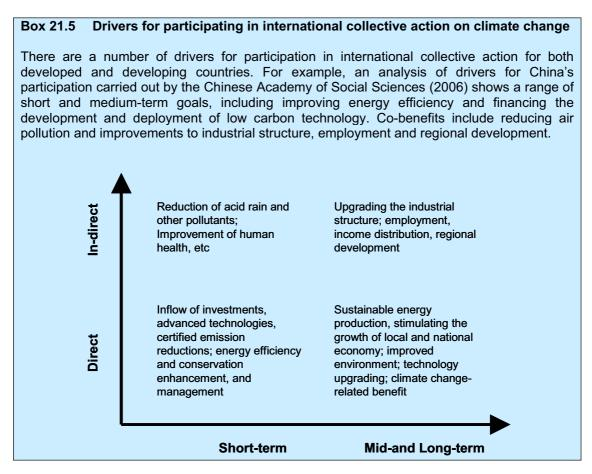
Countries are motivated to participate in international co-operation on climate change for a number of reasons, including the extent to which co-operation supports a range of short-term goals as well as the long-term goal of reducing the risks of climate change. For example, Chapter 12 discussed local co-benefits of mitigation.

Designing arrangements that are compatible with the underlying incentives of the participants is an effective way to ensure their continued adherence to the rules of the game and therefore a credible, lasting framework. Box 21.5 provides one illustration of the national short and medium term policy considerations that are relevant to international co-operation on climate change.

<sup>&</sup>lt;sup>24</sup>We calculate this with a very simple methodology that uses as a starting point the current value of CDM credits generated by an overall approximate 5% reduction in developing countries, and therefore assumes the difference between business as usual and emissions reduction paths remains stable up to 2050. We also assume that Annex I countries are currently meeting their reductions 50% domestically and 50% abroad, and a carbon price of \$10/t CO<sub>2</sub>. The UNFCCC Secretariat have used a different methodology to suggest that "100 billion dollars a year...would come about if half of the 60 to 80% reduction in emissions [by 2050] is met by industrialised countries through investment in developing countries".

http://unfccc.int/files/press/news\_room/press\_releases\_and\_advisories/application/pdf/20060919\_riyadh\_press\_relea se\_vs5.pdf

<sup>&</sup>lt;sup>25</sup> "Offsetting" mechanisms include Kyoto's Clean Development Mechanism, which is introduced in Chapter 22 and discussed in more detail in Chapter 23. The offset credit is 'additional' if it represents a reduction that would not have otherwise happened under a business as usual path of emissions. Chapter 23 discusses how, in the absence of emissions reductions commitments, offsetting mechanisms can create moral hazard.



## Shared notions of responsible and collaborative behaviour, within and outside governments, create the conditions in which countries honour international commitments.

The game theory that underpins analyses of international co-operation for global public goods tends to take as its starting point a narrow perspective of self-interest as the only motivation for action, distinguishing it from ethical approaches. In fact, these can be combined<sup>26</sup>. Although the key conclusions arising from these analyses are vital to examine, the creation of norms, and links to notions of responsible behaviour, are central to actions taken by governments<sup>27</sup>. Indeed, as we have noted, some game theory is moving beyond the traditional focus to examine the importance of reciprocity and reputation in solving collective action problems.

On many dimensions of international relations, governments make and respect international obligations because they are in line with perceptions of responsible and collaborative behaviour, and because domestic public opinion supports both the objectives and the mechanisms for achieving them.

Custom plays a very important role in international relations, and is often embodied in understandings and agreements that are not formally binding. These are often referred to as soft law. Environmental collective action provides numerous examples of the soft law approach and creation and recording of acceptable norms of behaviour between countries.

The principles set out in the non-binding 1972 Stockholm Declaration on the Human Environment were developed in numerous subsequent formal and informal agreements. They were picked up at the Earth Summit held in Rio de Janeiro in 1992. At Rio, world leaders signed conventions on climate change, biodiversity and desertification. They also adopted Agenda 21, a wide-ranging blueprint for action to achieve sustainable development

<sup>&</sup>lt;sup>26</sup> For example, see Gauthier (1967).

<sup>&</sup>lt;sup>27</sup> Some authors refer to this as the building of social capital, for example, Adger (2003); Dasgupta (2005).

worldwide. The Earth Summit concept of *think globally, act locally* inspired action from governments, community groups and individuals around the world. The Earth Summit was followed up at the World Summit on Sustainable Development in Johannesburg in 2002, where governments agreed a non-binding Plan of Implementation. This was supported by the launch of a large number of multi-stakeholder partnerships to take forward specific action. The UN Commission for Sustainable Development is currently reviewing the Johannesburg commitments on sustainable energy.

Soft law may allow countries to take on obligations that otherwise they would not. This is because non-binding instruments usually have an element of good faith that they will be adhered to by countries if possible, and may embody a desire to influence the development of state practices towards actual law making<sup>28</sup>. They can also be vehicles for focusing consensus on rules and principles and for mobilising a consistent, general response on the part of states. An example of this is 'tote-board diplomacy', whereby a collective standard for action is held up publicly, and countries that fail to agree are subject to collective pressure<sup>29</sup>.

A collective sense of responsible behaviour and public acceptance of policy measures requires a shared understanding of action around the world. Governments also tend to look to the actions of neighbouring countries and key trade partners to benchmark the level of effort they are willing to make.

Co-operation across a broad range of issues including security and development can be sustained by norms of internationally responsible behaviour. Powerful statements stressing the importance of such behaviour in these contexts have been made by individual leaders, or expressed in a variety of non-binding international legal texts such as the declarations of the United Nations and communiqués from bodies such as the G8.

Collective action can be strengthened through actions taken at smaller, regional and national levels, for example, because "innovative rule evaders can learn how to get around a single type of rule more effectively than a multiplicity of rules-in-use."<sup>30</sup>. Therefore, codifying and passing commitments into domestic law can reinforce current and future commitments for action on a global public good. This sends a strong signal that a country is sincere in pledging action – and it means that reversing course becomes considerably more difficult and politically and legally challenging. Trust and credibility will be built especially when a country is seen to be taking real action to meet those commitments.

## Formal compliance mechanisms have a role to play in managing specific and limited infractions of rules within international regimes. Agreed processes of adjustment may promote continued participation in a regime.

Where governments have set up a regime to take international action, compliance mechanisms can be used to maintain the credibility of that regime. The credibility of the regime will be damaged if rules of the regime are seen to be flouted, and this will quickly lead to a loss of support from other participants.

The existence of a compliance procedure may be sufficient to deter free-riding within the regime, provided that there is transparency, monitoring of actions, and, most importantly, there is pressure for the country concerned to remain part of the regime. However, participants can quit regimes. This means that for global public goods, formal compliance mechanisms are likely to only be effective for specific and limited infractions.

Chapter 14 discussed the issues for ensuring credibility of climate change mitigation policy on the national level<sup>31</sup>. National commitments, or sanctions applied in domestic law if those commitments are not met, may not be credible because governments can renege on their predecessors' commitments. This can also present a problem for international compliance<sup>32</sup>.

<sup>&</sup>lt;sup>28</sup> Birnie and Boyle (2002).

<sup>&</sup>lt;sup>29</sup> Levy *et al*, 1992. The authors use the example of the 1979 Geneva Convention on Long-Range Transboundary Air Pollution, which created pressure on countries to tackle the problem of acid rain.

 <sup>&</sup>lt;sup>30</sup> Dietz, Ostrom and Stern (2003); 1911.
 <sup>31</sup> For example, see Helm *et al* (2004).

<sup>&</sup>lt;sup>32</sup> See Aldy *et al* (2003). In particular, Schelling and Barrett propose regimes to take into account this issue.

We thus provided in Chapter 14 the rationale for short-term flexibility within an overall framework that has clear long-term goals in line with the scale of action required. The corresponding notion on the international level is that an international regime requires clear goals, and may require some form of adjustment of specific levels of effort to reach those goals over time to allow flexibility to respond to unforeseen circumstances. Adjustment could take account of economic growth, the underlying carbon price in economies, the cost of low carbon technologies, or emissions reductions achieved. This, rather than automatic sanctions or punishment, may therefore create a way to respond to changing circumstances within one or a few countries without jeopardising the future of the entire framework.

It would be important that these rules were set, monitored and revised by a competent and credible international process, ideally a body independent of government ministries and influence in order to build credibility through reputation<sup>1</sup>. In the absence of such a body, representation of finance, external affairs and economic ministries in addition to environmental ministries would be important to obtain real buy-in to agreed rules.

## Increasing the transparency and comparability of parallel national action is a significant challenge and will require a strong response from existing international institutions to enhance the coherence and cohesion of different policies.

Increasing understanding of action across different dimensions at different levels will build confidence amongst countries regarding the efforts of others and this could strengthen overall effort. Increasing information and monitoring may help to reduce free riding and improve accountability for the provision of public goods.

In the case of climate change, it is already clear that there are a number of dimensions of and a range of overlapping approaches to co-operation. Transparency and a shared understanding of action is required across all these dimensions, including on emissions reductions, the scope and level of carbon prices and policies, investment in innovation, parallel and coordinated approaches to standards and regulation, commitments to international co-operation on the deployment and diffusion of relevant technology, as well as international support for adaptation. The ways in which co-operation are assessed therefore have to be similarly broad, in the same way that the metrics used for organisational performance management have widened in recent years through use of approaches such as the balanced scorecard<sup>33</sup>.

The task of benchmarking responsible action against other countries is made more complicated in the case of climate change by the competing priorities that can drive similar action. For example, the promotion of biofuels in Brazil, China and the US is often described as an energy security measure; in the EU, it is seen primarily as a response to climate change. Even more complex are the drivers for energy efficiency measures across countries. Therefore the definition of overall commitments for domestic climate change and energy policy also plays an important part in comparing efforts across countries.

The UNFCCC and Kyoto Protocol have already created a strong system for estimating and reviewing emissions according to standard guidelines<sup>34</sup>. Developed countries report emissions annually under this system. Formal national communications required from all countries also set out at a high level the policies and measures that are being implemented, but they are less frequent (every five years or so) and although there are agreed reporting guidelines, cross-country comparison is difficult.

Other initiatives can provide supplementary information. The G8 countries have agreed to provide annual updates in implementing the Gleneagles Plan of Action on Climate Change, Clean Energy and Sustainable Development, which covers areas including energy efficiency, cleaner power and the use of market-based instruments. The World Resources Institute has begun to develop an informal database of policy measures implemented in developing countries<sup>35</sup>.

<sup>&</sup>lt;sup>33</sup> Kaplan and Norton (1996).

<sup>&</sup>lt;sup>34</sup> The UNFCCC and Kyoto Protocol will be discussed in more length in Chapter 22.

<sup>&</sup>lt;sup>35</sup>This database is soon to be online at <u>http://www.wri.org/climate/project\_description2.cfm?pid=211</u>.

Transparency plays a key role in other areas of economic co-operation. The IMF, OECD, IEA, and many UN organisations systematically collect and compare data across countries on a wide range of economic policy issues<sup>36</sup>. It may be that a more systematic approach to monitoring economic policy relevant to climate change, including the explicit and implicit prices of carbon across the economy, would require the skills and expertise found in these institutions.

## Global public concern and awareness about climate change are growing rapidly. They both influence and sustain international co-operation, national aspirations and private sector leadership on climate change.

As outlined in Chapter 17, individual preferences are subject to change, and public opinion across the world plays a very important role in sustaining co-operation on climate change. As on many other issues, public scrutiny of government policy matters. Public understanding of the challenge of climate change is essential to create the political space for governments to introduce and sustain the policies that are required to make the transition to a low carbon economy. International stakeholder pressure is also relevant, as a result of global investment flows and the responsibilities of multinational companies for their worldwide operations.

The public is influenced by the statements of, amongst others, politicians, scientists, Non-Governmental Organisations (NGOs), religious leaders and businesses, and by the presentation of the issues in the media. There has been a clear recent increase in public concern over climate change. Analysis of the incidence of references to climate change and global warming show that between 2003 and 2006, references in major newspapers doubled. International development NGOs and faith groups have increasingly become concerned about climate change. The UK's Stop Climate Chaos includes environmental and development NGOs as well as faith groups and trade unions. In the USA, a wide range of groups is campaigning on climate change issues. For example, the Evangelical Climate Initiative (ECI) released a statement signed by more than 85 evangelical leaders calling for action on climate change<sup>37</sup>.

Pew Center polls on changing public attitudes around the world have sought to examine public attitudes to news stories. In a recent poll, awareness of climate change was high in the developed world, but in the developing countries sampled, awareness was generally lower than for a range of other issues. Clear majorities in most countries surveyed were concerned about the problem.

As the science of climate change is widely accepted, public attitudes will make it increasingly difficult for political leaders around the world to downplay the importance of serious action to respond to the challenge.

<sup>&</sup>lt;sup>36</sup> For example, the OECD regularly publishes Consumer and Producer Subsidy Equivalent statistics for the area of agriculture.

<sup>&</sup>lt;sup>37</sup><u>http://www.christiansandclimate.org/statement</u>.

### Box 21.6 Public attitudes to climate change around the world<sup>38</sup>

A poll by the Pew Center presented a snapshot of attitudes in 2006. Even in countries with limited formal participation in international action, at least half of the population now thinks that climate change matters a fair amount or a great deal.

	A great <u>deal</u>	A fair <u>amount</u>	Only a little/ <u>Not at all</u>	DK
	%	%	%	%
United States	19	34	47	1
Great Britain	26	41	32	1
Spain	51	34	14	2
France	46	41	14	0
Germany	30	34	36	1
Russia	34	31	34	1
Indonesia	28	48	23	1
Egypt	24	51	23	1
Jordan	26	40	34	0
Turkey	41	29	23	8
Pakistan	31	25	39	5
Nigeria	45	33	20	2
Japan	66	27	7	0
India	65	20	13	2
China	20	41	37	2
Based on those v of global warming		rd about the	e "environmental	probler

### 21.5 Conclusions

In this chapter we have examined the conditions for international collective action on climate change. We noted that extensive action has already begun on different levels – from the multilateral to the individual level, but that the scale of action now required demands a response on a much larger scale, involving all developed and developing countries in a collective endeavour to limit and reduce emissions.

Economic analysis can provide some guidance on the directions for effective, efficient and equitable frameworks for co-operation, and the following chapters will consider in more detail how to build key elements of international co-operation on climate change. These include carbon markets, support to developing countries in the transition to a low-carbon economy, international co-operation to accelerate innovation and to support the diffusion of energy efficient and low-carbon technologies, action to reverse emissions from land use change and forestry, and support for adaptation.

Each of these dimensions of action has its own specific challenges. An effective response to climate change requires co-operation in each area, supported by a shared understanding of long-term goals, and transparency about the contribution that each country is making towards them.

<sup>&</sup>lt;sup>38</sup> <u>http://people-press.org/reports/display.php3?ReportID=280</u>

#### References

Adger, W. N., (2001): 'Social capital, collective action and adaptation to climate change'. Economic Geography, **79** (4): 387-404

Axelrod, R. (1985). 'The evolution of co-operation'. New York: Basic Books.

Aldy, J., S. Barrett and R.N. Stavins (2003): 'Thirteen plus one: a comparison of global climate policy architectures'. Discussion Paper. **26**, Washington, DC: Resources for the Future.

Barrett, S. (2005): 'Environment & statecraft: the strategy of environmental treaty making'. Oxford: Oxford University Press.

Brenton, T. (1994): 'The Greening of Machiavelli: the evolution of international environmental politics'. London: Earthscan Publications Ltd and Royal Institute of International Affairs.

Bernheim, D. B. and D. Ray (1989): 'Collective dynamic consistency in repeated games'. Games and Economic Behavior, **1**(4): 295-326

Birnie. P and A. Boyle (2002): 'International law and the environment', 2nd edn. Oxford: Oxford University Press.

Browne, J. (2004): 'Beyond Kyoto'. Foreign Affairs. 83(4)

Chinese Academy of Social Sciences (2006): 'Understanding China's energy policy: economic growth and energy use, fuel diversity, energy/carbon intensity, and international cooperation'. Background Paper for the Stern Review on the Economics of Climate Change, available from

http://www.hm-treasury.gov.uk/media/5FB/FE/Climate\_Change\_CASS\_final\_report.pdf.

Dasgupta, P. (2005): 'Economics of social capital'. The Economic Record, 81(1): 2-21

Dietz, T., E. Ostrom, and P.C. Stern (2003): 'The struggle to govern the commons'. Science, **302**: 1907-1912

Farrell, J. and E. Maskin (1989): 'Renegotiation in repeated games'. Games and Economic Behavior, **1**(4): 327-360

Fischbacher, U., S. Gaechter, and E. Fehr (2001): 'Are people conditionally co-operative? Evidence from a public goods experiment'. Economics Letters, **71**(3): 397-404

Gaechter, S. (2006): 'Conditional co-operation: behavioural regularities from the lab and the field and their policy implications', Discussion Paper, no. 3. Nottingham: The Centre for Decision Research and Experimental Economics, University of Nottingham.

Gauthier, D. (1967): 'Morality and advantage'. Philosophical Review, 76: 460-475

Gibbons, R. (1992): 'Game theory for applied economists'. New Jersey: Princeton University Press.

Gissurarson, H. H. (2000): 'Property rights in marine resources: some new developments'. Hong Kong Center for Economic Research Letters, **60** 

Hardin, G. (1968): 'The tragedy of the commons'. Science, 162: 1243-1248

Helm D., C. Hepburn and R. Mash (2004): 'Time-inconsistent environmental policy and optimal delegation'. Conference Paper. London: Royal Economic Society.

Joyce, B., J. Dickhaut and K. McCabe K. (1995): 'Trust, reciprocity, and social history'. Games and Economic Behavior, Elsevier, **10** (1): 122-142

Kaplan, R.S. and D.P. Norton (1996): 'The balanced scorecard: translating strategy into action'. Boston, MA: Harvard Business School Press.

Kreps, D., P. Milgrom, J. Roberts, and R. Wilson (1982): 'Rational co-operation in the finitely repeated prisoners' dilemma'. Journal of Economic Theory, **27**: 245-52

Levy, M. A., R.O Keohane and P.M. Haas (1992): Institutions for the earth: promoting international environmental protection. Environment, **34**(4): 12-17, 29-36

Olson, M (1965): 'The logic of collective action'. Cambridge, MA: Harvard University Press.

Ostrom, E. (1990): 'Governing the Commons: the evolution of institutions for collective action'. Cambridge: Cambridge University Press.

Pecorino, P. (1999): 'The effect of group size in public good provision in a repeated game setting.' Journal of Public Economics, **72**: 121-134

Sandler, T. (2004): 'Global collective action'. Cambridge: Cambridge University Press.

Seabright, P. (1993): 'Managing local commons: Theoretical issues in incentive design'. Journal of Economic Perspectives, **7**(4): 113-134

Schelling, T. C. (2002): 'What makes greenhouse sense?' Foreign Affairs. 81(3), pp. 2-9

Sugden, R. (1984): 'Reciprocity: the supply of public goods through voluntary contributions'. Economic Journal, **94**(376): 772-787

Wicksell, K. (1896): 'Finanztheoretische Untersuchungen (Studies in the theory of public finance)'. Jena: Gustav Fisher.

### 22 Creating a Global Price for Carbon

#### **Key Messages**

A shared understanding of long-term goals must be at the centre of international frameworks to support large reductions in greenhouse gas emissions reductions around the world.

A broadly similar price of carbon is necessary to keep down the overall costs of making these reductions, and can be created through tax, trading or regulation. Creating a transparent and comparable carbon price signal around the world is an urgent challenge for international collective action.

Securing broad-based and sustained co-operation requires **an equitable distribution of effort across both developed and developing countries.** There is no single formula that captures all dimensions of equity, but calculations based on income, per capita emissions and historic responsibility all point to developed countries taking responsibility for emissions reductions of at least 60% from 1990 levels by 2050.

The Kyoto Protocol has established valuable institutions to underpin international emissions trading. There are strong reasons to build on and learn from this approach. There are also opportunities to use the UNFCCC dialogue and the review of the effectiveness of the Kyoto Protocol to explore ways to improve.

**Private sector trading schemes are now at the heart of international flows of carbon finance.** Linking and expanding regional and sectoral emissions trading schemes, including subnational and voluntary schemes, requires greater international co-operation and the development of appropriate new institutional arrangements.

**Common but differentiated responsibilities should be reflected in future international frameworks,** including through a greater range of commitments and multi-stage approaches.

Carbon pricing and other measures should be extended to international aviation and shipping.

#### 22.1 Introduction

At a national and regional level, as described in Chapter 14, approaches to mitigation include taxation, emissions trading and regulation. International collective action can build on these national approaches. As we have established in Chapter 23, such arrangements will be most successful if they take into account the underlying interests of the participants.

This chapter explains how international frameworks could be guided by long-term quantity goals and the corresponding global carbon price trajectory, and how they might also allow flexibility for national policy approaches.

The chapter considers how to build on and learn from the experience of the Kyoto Protocol so far. It also examines how the costs of mitigation can be minimised by international coordination and shared equitably, and the role of commitments and quota allocations. Finally we examine the challenges of expanding and linking regional and sectoral markets for carbon, and expanding carbon pricing to aviation and shipping.

### 22.2 Reducing the costs of mitigation through an efficient international framework

## Very large reductions in greenhouse gas emissions are required around the world. A shared understanding of long-term goals, including for stabilisation of greenhouse gas concentrations in the atmosphere, is essential.

We set out in Chapter 14 the two key requirements for achieving efficiency for climate change mitigation. The first requirement is that greenhouse gas (GHG) emissions are reduced until the marginal cost of abatement<sup>1</sup> is equal to the marginal social cost of carbon (SCC)<sup>2</sup>. Defining the social cost of carbon requires a framework built around a shared understanding of long-term stabilisation goals.

A shared understanding of the scale of the challenge for both mitigation and adaptation can lead to a broad consensus on long-term goals for the stabilisation of GHGs in the atmosphere, as well as more medium-term considerations on appropriate pathways for global emissions, such as the depth of emissions reductions to be made by 2050. These goals can help to provide clarity and facilitate the development of national and international policies that minimise the costs and maximise the benefits of mitigation and adaptation. Policy-makers can then adjust national policy to operate in the context of a shared commitment to international collective action. Without this, there are risks that a series of fragmentary or short-term commitments would lead to inconsistent policies that raise the costs of action and fail to make a significant impact in reducing emissions.

It may not be essential to negotiate a single number for a long-term goal. As we have discussed in Chapter 21, declarations by political leaders and scientific and economic authorities can establish strong standards for responsible attitudes to the climate. Recognition of the dangers associated with different stabilisation levels together with an understanding of what is feasible are likely to point to a fairly narrow range of goals for consideration. We argued in Chapter 13 that this range lies between 450ppm and 550ppm CO2e, given that the lower level could impose high adjustment costs in the near term for small gains given where we are now, and the upper level would substantially increase risks of very harmful impacts.

The scientific and economic evidence on climate change will continue to accumulate, including on the potential for dangerous climate change and future technologies. It is important that new information is reflected in international norms for climate protection, and that policy-makers are clear about how they will adjust their goals in the light of new evidence. The Intergovernmental Panel on Climate Change (IPCC) plays a vital part in assessing the scientific evidence and providing clear non-technical summaries that allow the issues to be widely debated. Long-term goals should be regularly revised in the light of the IPCC findings and other robust research.

## A broadly similar global carbon price is an urgent challenge for international collective action. A global carbon price can, in theory, be created through internationally harmonised taxation or intergovernmental emissions trading, but neither is straightforward in practice.

The second requirement for efficiency discussed in Chapter 14 is that reductions in different countries are carried out as far as possible to the point where the marginal or incremental costs of further abatement across countries are just equal. Although the science tells us that the 'social

<sup>&</sup>lt;sup>1</sup> As we have emphasised throughout, risk and uncertainty are of the essence in climate change and we should really be speaking here in terms of mathematical expectations. But to avoid heavy language we keep it simple. <sup>2</sup>The social cost of carbon and carbon price discussed here are convenient short-hand for the social cost (and

<sup>&</sup>lt;sup>2</sup>The social cost of carbon and carbon price discussed here are convenient short-hand for the social cost (and corresponding price) for each individual greenhouse gas. Their relative social costs, or 'exchange rate', depend on their relative global warming potential (GWP) over a given period and when that warming potential is effective, as the latter determines the economic valuation of the damage done. Suppose there were a gas with a life in the atmosphere one tenth that of CO2 but with ten times the GWP while it is there. The social cost of that gas today would be less than the social cost of CO2, because it would have its effect on the world while the total stock of greenhouse gases was lower on average, so that its marginal impact would be less in economic terms.

cost' of emitting a tonne of GHGs is independent of where in the world it is emitted, there are currently significant differences in marginal abatement costs around the world, due to differences in rates of output and emissions growth, as well as differences in the structure of economies and energy sectors and levels of technical efficiency and differences in income. If the carbon price across countries is not broadly similar, there will be unexploited opportunities to abate an extra tonne of GHG more cheaply in one country compared with another, so the overall cost of abatement will be higher.

A similar carbon price around the world can be created in a number of ways, including through harmonised levels of net carbon taxes as part of national policy frameworks, intergovernmental emissions trading or expanding the use of private sector emissions trading; and/or using regulation to create an implicit price for carbon<sup>3</sup>.

An internationally harmonized emissions tax - where all countries agree to set the same domestic carbon price across their economies – provides one model for an efficient approach to mitigation. Several analysts have argued that taxes have, on balance, advantages relative to quantitative limits at the international level<sup>4</sup>.

A co-ordinated tax-based approach has the advantage that countries can take their tax decisions individually. It thus does not require elaborate structures and institutions, the construction of which can take time and effort. It allows compliance and monitoring to focus on the levels of net carbon tax in addition to monitoring of emissions. There are methodological challenges here, in untangling the multiple objectives of existing taxes, levels of direct and indirect subsidy applied and taking account of exchange rates. But they are not necessarily more complex than the existing monitoring of other policy areas carried out by institutions such as the International Monetary Fund (IMF), Organisation for Economic Co-operation and Development (OECD) or World Trade Organisation (WTO)<sup>5</sup>.

Proponents of an internationally harmonised tax argue that it would also avoid difficulties associated with choosing baselines for trading. Efforts would be judged by the level of carbon tax rather than against an arbitrarily chosen historical base year of emissions. This would eliminate the asymmetry between early and late joiners, and remove the opportunity to create 'hot air<sup>6</sup>. It would also avoid exceptionally large international transfers of wealth that could be generated by the initial allocation of emission rights under international trading regimes<sup>7</sup>. Under a tax-based approach, developing countries would retain all relevant tax revenue within their own borders. Crucially, any assistance from rich to poor countries would be made through direct public transfers tied to specific policy reform or programmes of action, and would be linked to the incremental cost of the action taken. This was the model for co-operation under the Montreal Protocol for Ozone Depleting Substances<sup>8</sup>.

However, the international harmonisation of carbon taxes can be extremely difficult in practice. At a European level countries have previously failed to agree on a common carbon tax. Even the relatively homogenous group of four Scandinavian countries that sought to implement a uniform tax from the early 1990s ended up with a complex patchwork of partial application and exemptions between and within the countries<sup>9</sup>. Seeking an internationally uniform tax would preclude national discretion about ways of implementing environmental goals; and this may conflict with national sovereignty and the practical politics of domestic policy formation. There are

<sup>&</sup>lt;sup>3</sup> Therefore, when we refer to a 'carbon price' hereafter we mean an 'effective' carbon price that can be cumulatively generated by these sorts of instruments and schemes.

<sup>&</sup>lt;sup>4</sup> These include Cooper (1998); Mckibben and Wilcoxen (2002); Pizer (2002); and Nordhaus (2005).

<sup>&</sup>lt;sup>5</sup> Such as the OECD's Consumer and Producer Subsidy Equivalent statistics in the area of agriculture or the WTO's trade statistics.

<sup>&</sup>lt;sup>6</sup> 'Hot air' can be described as quotas allocated to countries in excess of their requirements as a result of the negotiating process.

<sup>&</sup>lt;sup>7</sup>Olmstead and Stavins (2006), p. 6 and Cooper (2001).

<sup>&</sup>lt;sup>8</sup> We discussed the Montreal Protocol in Box 21.2.

<sup>&</sup>lt;sup>9</sup> We illustrated the development of Norway's carbon tax in Chapter 15.

also practical and political challenges in creating large-scale flows to poor countries, to support an equitable distribution of effort, through public budgets alone.

We argued in Chapter 14 that in the long-term, a global quantity constraint is the appropriate guide for policy-making. A global quantity constraint can be used to drive intergovernmental trading of emissions quotas, and this has already been adopted within the current multilateral framework, the Kyoto Protocol. Moreover, as we explained in Chapter 14, a key benefit of trading schemes for emissions quotas is that they allow the cost-effectiveness (via a common price) and distributional equity of action (via flows based on quota allocations) to be managed separately but simultaneously<sup>10</sup>. In a global and comprehensive system of quota trading, the initial allocation of national limits on emissions affects the distributional equity of the scheme, but not the equilibrium distribution of emissions reductions, the market-determined carbon price or the costs of abatement<sup>11</sup>. Therefore these allocations represent the overall level of responsibility that each country undertakes, rather than the emissions reductions that are required to physically occur within its borders.

Nevertheless, some countries are currently unwilling to participate in intergovernmental emissions trading - including the USA and Australia, and there are real difficulties in enforcing guota allocations between governments under international law. The lessons of the Kyoto Protocol will be explored in more detail in Section 22.4 below.

#### In practice, a combination of approaches can achieve a similar price for carbon globally by building on existing national tax, trading and regulatory frameworks, but co-ordination is necessarv.

Different sectors and countries have differing preferences, institutions and traditions. These affect the choices that governments make between policy instruments such as taxes, trading, regulation, and subsidies, and between mandatory and voluntary approaches. These issues were explored in Chapter 15. A key challenge for international frameworks is to allow for multilateral and parallel action in different countries, to manage and co-ordinate the interactions between different national approaches. This is because if policies adopted in different countries result in different effective carbon prices, the allocation of emission reductions will be inefficient.

The outcomes from using tax or trading schemes that create a price for carbon - such as their effectiveness in reducing domestic emissions - can also be influenced by their interaction with other instruments internationally, even if they are not explicitly linked. This is because, in theory, firms can relocate to different regions and market competition can eliminate high cost products For example, if one country chooses an emissions trading scheme and another a carbon tax, and if relocation is costless and there is perfect product market competition, arbitrage will occur so that the carbon price is capped by the tax rate<sup>13</sup>. However, the allocation of revenues will be determined by the quantity of allowances issued. This means that the country with the trading scheme has an incentive to increase the quantity of allowances to obtain more revenue - which can then be distributed to its firms or public. Overall, the environmental effectiveness of the instruments will be reduced.

Even if both countries choose to implement taxes, the tax base can make a difference. If taxes are levied on final goods on the basis of the emissions they produce (which is a relatively complex task), there is no incentive to relocate or benefits to competitors in other countries. However, if taxes are levied on domestic emissions, or on carbon content at the beginning of the

<sup>&</sup>lt;sup>10</sup> This may not hold if there are high transactions costs, and/or participants (governments or firms) can exercise market power to influence the buying and selling of permits within a trading scheme (Olmstead and Stavins (2006), p. 5).

This statement abstracts from any 'income effects' that might shift demand patterns as a result of shifts in income or wealth associated with the allocation of limits. Olmstead and Stavins (2006). Tse (in press).

<sup>&</sup>lt;sup>13</sup> It is possible for the carbon price to be below the tax rate if sufficiently many allowances are issued. This is unlikely in most cases.

supply chain, relocation and competition are more likely. In reality, as suggested in Chapter 11, these kinds of impacts are likely to be substantially mitigated by costs of relocation and many other factors that influence the degree of competitiveness firms face – such as the degree of international exposure, price elasticity of demand for products, as well as market structure.

### A uniform carbon price acts as a bedrock to efficient policy. But accommodating a range of dimensions of effort within international frameworks for mitigation is important.

We suggested some important caveats to the general conclusion on a single carbon price in Part 4. For example, we acknowledged that a wide set of complementary measures relating to the removal of subsidies, and removing behavioural barriers to energy efficiency can be useful. The process of managing the transition to a stable and predictable framework for carbon pricing may justify additional carefully targeted measures, for a specified duration, to overcome the numerous obstacles to the development and deployment of new low-carbon technologies. Moreover, given the contrast between short-term capital markets and the long-term nature of the climate problem, there may be a case for additional measures that could deter construction of long-lived carbon-intensive stock in favour of lower carbon options. We discuss these issues further in Chapters 23 and 24.

International frameworks designed to recognise and build on diverse national approaches require a shared understanding of long-term goals, and they must also allow countries to benchmark and compare action across a range of dimensions of effort. These include emissions reductions, the scope and level of carbon prices and policies, national investment in R&D and deployment support, approaches to standards and regulation, commitments to international co-operation on the deployment and diffusion of relevant technology, as well as international support for adaptation.

### 22.3 Sharing the costs of mitigation

### Securing broad-based and sustained participation in international co-operation to tackle climate change depends upon finding an approach widely understood as equitable.

As set out in Part III, any particular long-term quantity constraint can be met by different paths, and the costs involved will be kept down by increasing the flexibility about 'what, where and when' emissions are reduced. Scaling up action to reduce GHG emissions will require reductions to take place in both developed and developing countries. Given the ability to bear costs and historical responsibility for the stock of GHGs, equity requires that rich countries pay a greater share of the costs.

### Box 22.1 Empirical work shows that perceived fairness is important

It is important for any co-operation that those involved feel that the terms agreed are fair. An empirical demonstration of this idea is illustrated by the 'ultimatum game'. In the ultimatum game, 'a proposer' proposes to the other player, 'the receiver', how they should allocate \$100. If the other player accepts, both parties divide the \$100 as proposed by the proposer. If the receiver rejects the proposal, both parties receive nothing. Although it would be rational for the other player to accept low allocations rather than receive nothing, empirical experiments across different cultures have found that players consistently reject allocations below \$30 because they believe they are unfair, while proposers tend to offer between \$20 and \$50<sup>14</sup>.

<sup>&</sup>lt;sup>14</sup> Güth et al. (1982).

#### Frameworks for international collective action that recognise a global long-term quantity constraint on emissions must distribute responsibility for meeting the overall limit to nation states.

Both developed and developing countries can gain from mitigation policy, both because it will reduce the risks of dangerous climate change described in Part II and it because it can be designed to support the range of co-benefits described in Chapter 12. This does not mean that poor countries must bear the full costs of their participation. The incidence of imposing a global price of carbon is ultimately on the consumers of carbon-intensive goods and services, including consumers in rich countries who import those goods and services. Nevertheless, equity requires that poor countries should be compensated for some of the costs that they do bear. Emissions trading and similar mechanisms offer an effective route to achieving this.

In the case of climate change, a system of unco-ordinated national goals will not lead to an efficient or equitable distribution of effort. A major advantage of emissions trading schemes is that they enable efficiency and equity to be considered separately<sup>15</sup>. In the absence of trading, the allocation of responsibility for mitigation efforts requires considering efficiency and equity simultaneously.

#### The UNFCCC contains key principles for an equitable approach to sharing the costs of reducing global GHG emissions that remain relevant to further co-operation on climate change.

Concepts of equity suggest taking into account several aspects of a country's position or actions - which mostly complement each other<sup>16</sup>. The United Nations Framework Convention on Climate Change (UNFCCC) established that co-operation on climate change should recognise the 'common but differentiated responsibilities' of all countries, based upon their respective capabilities. This principle reflects several aspects of equity. First, it reflects the notion that, on the grounds of ability to pay, wealthier, more developed countries should support poorer countries in their efforts to adjust to climate change. Second, it acknowledges that the largest share of historic and current global emissions has originated in developed countries, and thereby applies historical responsibility or the 'polluter pays' principle<sup>17</sup>. Third, it accounts for the relative size of per capita emissions in developing countries and the requirement to allow their relative share of emissions to rise to accommodate their aspirations for growth and poverty reduction (as recognised, for example, in the Millennium Development Goals (MDGs))<sup>18</sup>. Developed countries therefore took on a range of obligations under the Convention, including showing leadership in tackling their own emissions, transferring technology, supporting capacity building and financing the agreed incremental cost of emissions reductions in poorer nations, and supporting adaptation to the adverse impacts of climate change.

These three arguments all point to rich countries taking a greater share of the costs of mitigation, but they do not necessarily point to the same arrangements or rules for sharing those costs<sup>19</sup>. For example, the ability-to-pay approach suggests that the sharing of costs should be directly correlated to GDP or per capita GDP<sup>20</sup>. The 'growth-needs' approach applied simplistically

<sup>&</sup>lt;sup>15</sup> Rose and Stevens (1998) p. 336.

<sup>&</sup>lt;sup>16</sup> Chapter 2 of this Review considers the issue of equity and climate change.

<sup>&</sup>lt;sup>17</sup> See the Appendix to Chapter 2 for a discussion of the basis for this principle in terms of economic efficiency and jurisprudence.

The Convention expressed this as "Recognizing the special difficulties of those countries, especially developing countries, whose economies are particularly dependent on fossil fuel production, use and exportation, as a consequence of action taken on limiting greenhouse gas emissions".

http://unfccc.int/essential\_background/convention/background/items/2853.php.

It is also possible to account for the distribution of the impacts of climate change under burden sharing. However, to avoid the implication that the victims of climate change should pay more because they will benefit most from mitigating climate change, we suggest it is probably the difference between those who bear the brunt of the impacts and their ability to pay to mitigate that should be taken account of. Hence, funding for adaptation to the impacts of climate change, is discussed separately in Chapter 26. <sup>20</sup>Ringius *et al.* (2000) p 10.

suggests distribution on an equal per capita basis, whereas the historical approach might suggest that countries with similar economic circumstances have similar emissions rights and responsibilities.

## There is no single formula that is likely to capture in a satisfactory way all relevant aspects of an equitable distribution of effort between countries across the various dimensions and criteria<sup>21</sup> – but the criteria tend to point in similar directions.

The correlation between income or wealth and current or past emissions is not exact, but it is strong. This means that equity criteria tend to lead to fairly similar policy approaches: as Ringius *et al* note, "we are in the fortunate situation that all the …equity principles to a large extent point in the same direction"<sup>22</sup>. This can be demonstrated empirically.

Box 22.2 describes the work of Höhne (2006), who show that the impact of the methodology used to distribute initial mitigation obligations tends to be overridden by the powerful influence of the stabilisation goal on the level of effort required within an international framework for emissions reductions. The results indicate that emissions reductions of 60-90% on 1990 levels by developed countries would be required to meet a stabilisation range between 450 and 550ppm CO2e.

In the end what matters is that total global effort matches the scale of the problem, that the parties perceive the distribution of effort to be fair, the accompanying goal of efficiency is not prejudiced, and public opinion across a wide range of countries is able to sustain co-operation on those terms over a long period.

### Box 22.2 The effect of stabilisation goals and allocation formulae

Höhne (2006) has compared the effect of the choice of stabilisation goal against different allocation methodologies on the distribution of quotas for emissions reductions between countries. They consider four allocation methodologies:

**Convergence and contraction:** Emissions in developed countries contract over time to allow emissions from developing countries to converge to a global equal per capita emissions level. This reflects the 'growth-needs' approach.

**Common but differentiated convergence:** Developed countries' per capita emissions converge to a low level. Developing countries' per capita emissions converge to the same level over the same time period – for example with no commitments or no-lose targets, but decrease after their per capita emissions are a certain percentage above or below the (time dependent) global average. This also reflects a combination of the 'growth-needs' and 'ability-to-pay' approaches.

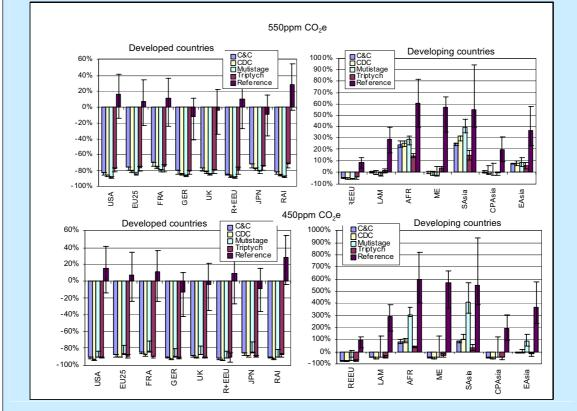
**Triptych:** This takes into account differences in national circumstances relevant to emissions and emission reduction potentials. It was the model used for the EU's burden sharing agreement. It could be designed to reflect the 'growth-needs' approach, but it could equally compensate heavy emitters that might have difficulties in adjusting to mitigation policy.

*Multi-stage approach:* Countries would start at and move between different types and levels of commitment, depending on indices such as per capita emissions levels, income, and so on. For example, here 4 stages are used: 1) no commitments; 2) incorporating climate change objectives within sustainable development policies, 3) commitments to moderate absolute limits on emissions – e.g. set above the starting year but below business as usual, and 4) absolute reduction limits.

<sup>&</sup>lt;sup>21</sup> Ashton and Wang (2003).

<sup>&</sup>lt;sup>22</sup> Ringius *et al* (2000) p. 29.

The four graphs below show the results for both developed and developing countries or regions of 450ppm CO<sub>2</sub>e and 550ppm CO<sub>2</sub>e stabilisation goals combined with the four methods for sharing out the emissions reductions – here illustrated relative to 1990 levels alongside a reference scenario of business as usual emissions<sup>23</sup>. They do not incorporate international emissions trading. The results show that for developed countries, it is the overall stabilisation goal that is the main driver of the effort required – for all developed countries, action to meet a 450ppm CO<sub>2</sub>e goal would require quotas to be set in line with a reduction in emissions of 70-90% on 1990 levels by 2050, and for a 550ppm CO<sub>2</sub>e goal the reduction would be at least 60%. It is a similar story for the middle-income economies of Latin America, Central and East Asia and the Middle East, where all methodologies allow for a modest increase or very small decrease over current emissions by 2050. For Africa and South Asia, where both income and per capita emissions are currently very low, the allocation methodology makes a significant difference. Africa and South Asia have the greatest allocation under the methodologies that most closely relate to the 'ability-to-pay' equity criterion.



#### 22.4 Putting efficiency and equity together: The experience of Kyoto

A global carbon price applied to emissions from all countries and sectors allows for efficient mitigation, and flows between countries allow for an equitable division of effort. Creating a framework that provides for both an efficient and equitable response is an urgent challenge for international collective action. This section explores how economic analysis might guide the development of such a framework for mitigation, starting with an evaluation of the current multilateral framework.

<sup>&</sup>lt;sup>23</sup> Error bars show the spread using different reference scenarios.

### There is much to learn from the experience of implementing the Kyoto Protocol, and important opportunities to go beyond it in designing future international co-operation.

The Kyoto Protocol is an innovative attempt to apply emissions trading in the context of international collective action between sovereign states. Participating countries from Annex 1 (developed nations) have agreed to differentiated, legally binding commitments to reducing their overall emissions of a basket of six greenhouse gases by at least 5 per cent below 1990 levels over the first commitment period from 2008 to 2012. As such, an overall quota, or quantity ceiling, has emerged. Within their national limits, countries are free to choose how best to deliver emission reductions nationally.

The Protocol created flexible mechanisms to enable Annex 1 Parties to meet their commitments efficiently. International Emissions Trading (IET) allows trading of national quotas or allowances between countries. The Kyoto Protocol has provided the framework within which the EU has developed its cross-border private sector Emissions Trading Scheme (the EU ETS<sup>24</sup>), allowing over 11,000 energy-intensive installations in 25 countries to co-operate in reducing emissions.

Two further mechanisms, Joint Implementation (JI) and the Clean Development Mechanism (CDM), allow credits from emission reducing projects in one country to be used to meet another country's Kyoto commitment. Under JI, projects can be hosted in developed countries, and under CDM, in developing countries. Governments in Japan and Europe, for example, are expected to purchase CDM credits, and the EU ETS allows private sector participants to purchase credits generated from CDM and JI activities. In the period to 2012, projects generating credits for over 1 billion tons  $CO_2e$  are already in the pipeline, meaning the CDM is likely to provide between \$5 and \$15 billion in additional funding for mitigation in developing countries. CDM finance can also leverage new private and public investment, estimated at 6 to 8 times the amount of CDM finance<sup>25</sup>.

The Protocol has also established the institutional basis for monitoring, reporting and verifying emissions, as detailed in Box 22.3. It also has a formal compliance mechanism to discourage free-riding, containing three specific sanctions to be enforced by all Parties to the Protocol. First, there is a requirement to make up the amount required by the first commitment and incur a penalty of an additional 30% limit on top of their second commitment – this is essentially an interest rate on borrowing. Second, there is a requirement to develop a compliance plan of action – which provides an opportunity for international and national scrutiny of the adequacy of policy measures in place to identify ways of coming back into compliance in future periods. Third, there is suspension of eligibility for trading – which makes it harder for a country to meet its objectives in a cost-effective way, and may create difficulties for governments where businesses have invested in trading and parliamentary majorities are in favour of action to reduce emissions.

<sup>&</sup>lt;sup>24</sup> Discussed in detail in Chapter 15

<sup>&</sup>lt;sup>25</sup> Ellis et al. (2004).

### Box 22.3 The institutions and processes set up under the Kyoto Protocol

- The Kyoto Protocol provides for detailed reporting and accounting for emissions and emissions allowance allocations within Annex I, and less onerous reporting and review obligations for non-Annex I parties.
- Prior to each 'commitment' period over which emissions reductions will be made, parties are
  required to submit initial reports establishing their 'Assigned Amount' the emissions a
  country will be expected to emit over that period. If they exceed this they will have to
  purchase credits (allowances) from others that have emitted less than their assigned
  amount. Establishing an emissions inventory is crucial for this. International review teams
  review the reports and fix the amounts.
- Annex I parties must submit detailed annual emissions data on an annual basis in national inventory reports, with supplementary information on allowance holdings and transactions. Failure to submit annual reports and inaccuracy in reports can lead to suspension of eligibility to participate in the Kyoto mechanisms.
- Allowance holdings and transactions are monitored in real time by an electronic registry system comprising national registries, which are required to hold and record assigned amount information, as well as enforce detailed trading rules. Registries are linked to an international transaction log, which enforces transaction rules, and may suspend the operation of registries where consistent breaches of the rules have occurred. The CDM registry accounts for credits from projects in developing countries. Reports of the international transaction log are available to review teams in reviewing assigned amount information.
- At the end of the commitment period, following review of the inventory report for the final year, parties have a period of 100 days to ensure their assigned amount matches their emissions during the commitment period. Information on reconciliation, compilation of annual emissions and assigned amounts are forwarded to the compliance committee for final assessment.

## The Kyoto Protocol has been criticised on several grounds. However, Kyoto has, to its credit, established an aspiration to create a single global carbon price and implement equitable approaches to sharing the burden of action on climate change.

Criticisms of the multilateral approach adopted through Kyoto can be organised around three particular issues – incentive compatibility, the time horizons and ambition of commitments, and limited participation.

Analyses of international collective action, including those discussed in Chapter 21, point to the weakness of international law in enforcing obligations between sovereign states<sup>26</sup>. Governments can, if they choose, easily renege on their commitments, and they are more likely to do so if these commitments are not in line with widely adopted norms of international behaviour and with the commitments of key trading partners. International agreements that are not compatible with the underlying incentives of the participants are unlikely to succeed in creating significant changes in national action.

<sup>&</sup>lt;sup>26</sup> For example, Victor (2001); Schelling (2002); and Barrett (in press).

The Kyoto Protocol has a number of specific sanctions for non-compliance, but these are enforceable only where a government chooses to remain within the framework of the Protocol<sup>2</sup> A country that exceeds its quota of emissions in the first commitment period can be suspended from eligibility for trading, and is required to make up its commitment and pay a penalty within the following commitment period. The suspension of eligibility to trade would be a significant concern for countries that wish to remain within the trading system and have a small variance from their limits to account for<sup>28</sup>. However, the second sanction creates an incentive for those countries that are not in compliance with their first phase limits to seek an alternative basis for any arrangements for future action<sup>29</sup>. Furthermore, the ratification threshold for the Kyoto Protocol is sufficiently high that a very small number of key countries can block the agreement of a second commitment period.

We discussed both the role of compliance mechanisms and how to build credibility in Chapter 21.

The second issue concerns the time horizons for action under the Kyoto Protocol. Stavins (2005) has recently repeated criticisms that the Protocol aims to do "too little, too fast"30, aiming for excessively costly short-term reductions in emissions, without determining what should be done over longer timeframes - where there is more flexibility to make reductions in line with normal cycles of capital stock replacement. At the time the first commitment period for the Kyoto Protocol was set as 2008 to 2012, in 1997, it provided a 15 -year window for action. However, the Protocol does not provide any guidance or formulae linking the action required in the first commitment period to an overall global quantity constraint or to long-term term timetable for emissions reductions. Coupled with the incentive compatibility problem described above, these issues mean that the Kyoto framework is not currently providing a sufficiently credible, long signal for countries or businesses to make long-term investments<sup>31</sup>.

Finally, the Kyoto Protocol has been heavily criticised in some quarters for creating quantitative obligations only for the rich countries, without placing any constraints on emissions from the fastgrowing emerging economies. The US and Australia have subsequently declined to ratify the Protocol, and a number of other countries are not taking strong steps to implement it. The developing countries did in fact take on obligations under the Kyoto Protocol, but these were unquantified and allowed climate change to be addressed as part of wider national policies on sustainable development. The CDM has been the mechanism by which non-Annex 1 countries have participated in formal action on climate change mitigation, but many non-Annex 1 countries already have policies in place - taxes, renewable energy and energy efficiency goals - that discourage carbon emissions that are not recognised as climate change commitments in the framework. Furthermore, the CDM has important limitations that are considered further in Chapter 23 - not least that credits are currently generated by offsetting against a business as usual baseline rather than by reductions below the baseline. Given the limited nature of participation in the first commitment period, the Kyoto Protocol has not in practice introduced a global price for carbon.

Nevertheless, the concepts underlying the Protocol - in particular, the aspiration to create a single, efficient carbon price across countries through the use of emissions trading and the recognition that mechanisms are required to make finance and technology available to poor countries on the basis of equity - are very valuable. These are elements to be strengthened within any future regime for action on climate change.

<sup>&</sup>lt;sup>27</sup> Alternative approaches to compliance were considered, such as the option of a compliance fund, but they also have drawbacks. See Wang and Wiser (2002) and Rolfe (2000).

Going even further, Hovi & Kallbekken (2004) suggest that where a country may have a major role in supplying credits in the system, their suspension from trading would create perverse incentives, by raising the price of permits for the countries that must enforce the sanction. If the latter countries would suffer significant harm by doing so, suspension may not be credible.

<sup>&</sup>lt;sup>29</sup> On the other hand others such as Rolfe (2000) have suggested the implied 30% interest rate on borrowing is low, so it is not a sufficient deterrent to non-compliance. <sup>30</sup> Stavins (2005).

<sup>&</sup>lt;sup>31</sup> Barrett (in press): p 6.

## There are strong practical reasons to build on the achievements of Kyoto in the next round of negotiations, whilst exploring ways to learn from other approaches and to increase the breadth and depth of international co-operation for climate change.

The Kyoto Protocol can be seen as a first stepping-stone on the path to international co-operation on climate change, given political, economic and scientific realities<sup>32</sup>. The institutions, mechanisms and guidelines developed under Kyoto represent an enormous investment of negotiating capital. They reflect a fine balance between the interests of over 130 countries. It is not obvious that starting from scratch with an entirely new approach would produce a more effective regime, and it could take many years for the shape of a new approach to emerge. Building on existing principles and established institutions, for example those described in Box 22.3, also helps to reduce uncertainty for investors about the intended direction of international climate policy, as well as to enhance trust between parties.

For countries that are willing to work within Kyoto, the institutions provide the framework within which to negotiate on future ambition that supports deep and liquid cross-border carbon markets. However, given the scale of action required to mitigate climate change, as we have emphasises throughout this Review and clearly demonstrated in Chapter 21, action taken by those countries that have signed up to Kyoto is necessary but is not sufficient. There are two aspects of the solution to this issue. First, as we have suggested in Chapter 21, transparent and comparable frameworks provide a way to benchmark a range of dimensions of effort between countries that prefer to work outside and within Kyoto. Second, it is important to build the kinds of institutions that enable Kyoto and non-Kyoto Parties as well as sub-sovereign bodies to engage in mitigation. We explore these types of institutions further below.

### 22.5 Building on national, regional and sectoral carbon markets

### The scope for expanding private sector emissions trading markets is high, and can generate large flows globally.

Only a small portion of global emissions are currently covered by emissions trading schemes. The largest existing emissions trading scheme is the EU ETS. If trading expanded in future, for example, to cover the power and industrial sectors<sup>33</sup> in Australia, Canada, the EU, Japan and the USA, emissions trading would grow to 2.5 times the size of the current EU ETS. Expanding further to include all of the top 20 global emitters – a relatively small number of jurisdictions, which together account for almost 80% of global CO<sub>2</sub> emissions – would raise coverage by almost 5 times. This is shown in Figure 22.1<sup>34</sup>.

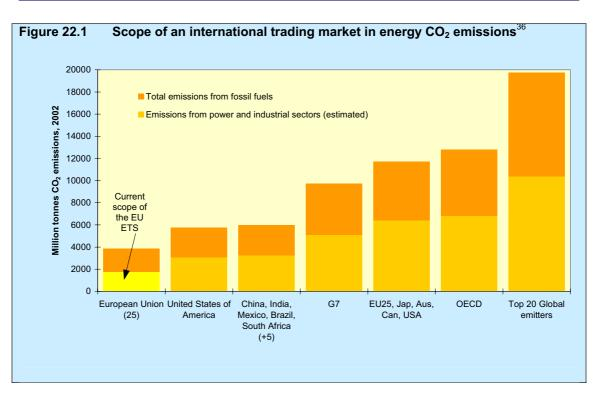
An emissions trading market of the size of 5 times the current EU ETS would create allowances that could be worth between US\$87 and US\$350 billion<sup>35</sup>. These values are a function of the carbon price – which, as explained in Chapter 14, is determined by both marginal abatement costs in the covered sectors and the scarcity of allowances within schemes (i.e. the stringency of the overall cap on emissions within the scheme).

<sup>&</sup>lt;sup>32</sup> Frankel (in press).

<sup>&</sup>lt;sup>33</sup> These are the sectors currently covered by the EU ETS.

<sup>&</sup>lt;sup>34</sup> This figure shows energy emissions only. We examine GHG emissions from land use change in Chapter 25.

<sup>&</sup>lt;sup>35</sup>Assuming carbon prices of between \$10 and \$40. World Bank and IETA (2006).



### **Part VI: International Collective Action**

### Expanding and linking regional emissions trading schemes globally will raise the scope for cost-effective emissions reductions.

As discussed in Chapter 15, an efficient and equitable framework for international collective action requires a broad, deep and liquid market for carbon, covering the major emitters and operating with transparent rules. This emphasises the importance of an increase in the size and scope of emissions trading markets globally. This can occur when an existing scheme expands to incorporate new regions, through the merger of separate schemes, or through various approaches to linking, whereby several existing schemes may meet key criteria or develop harmonised rules for mutual compatibility.

Chapter 15 introduced several emissions trading schemes that have already been established or are planned in countries and regions across the globe. They vary in size, scope and characteristics. For example, the Chicago Climate Exchange (CCX) is a voluntary scheme. The proposed Regional Greenhouse Gas Initiative (RGGI) will only cover emissions from the power sector. The current UK Emissions Trading Scheme covers non-CO<sub>2</sub> and both direct and indirect  $CO_2$  emissions. Some schemes may apply price caps, others may have differing penalties for compliance. The time periods for commitments also vary, often to reflect national circumstances. Creating a single scheme would entail considerable changes to harmonise these conditions.

Linking, although less efficient than a single global scheme, can nevertheless be very useful. For example, a small new scheme may see linking to an established scheme as a short-cut to establishing credibility and price stability. Links are already being made between existing schemes. For example, the EU ETS allows the use of project credits created by the Kyoto Protocol, and some non-Kyoto parties, including the CCX, also permit purchases of these credits. Box 22.4 describes another recent development.

<sup>&</sup>lt;sup>36</sup> Data taken from the World Resources Institute CAIT database.

#### Box 22.4 UK-California announcement on climate change and clean energy collaboration

On 31 July 2006, the UK and California issued an announcement on climate change and clean energy. The mission statement includes a commitment to "evaluate and implement market-based mechanisms that spur innovation ... (and) evaluate the potential for linkages between our market-based mechanisms that will better enable the carbon markets to accelerate the transition to a low carbon economy".

California is currently developing specific proposals for a cap-and-trade scheme as part of its goal to reduce emissions 25% by 2020. The EU Linking Directive does not currently allow the EU ETS to be directly linked to schemes in countries that have not ratified the Kyoto Protocol or to sub-sovereign schemes. In the interim, one-way linking could occur through access to a common pool of offset credits from the Kyoto project mechanisms.

### The key issue for efficient markets when expanding and linking schemes is that caps are stringent and in line with shared international goals.

There are a number of policy issues that, although they may not have to be clarified in order to physically or feasibly link, tend to affect the desirability of linking, and therefore are important to overcome first<sup>37</sup>. The expansion or linking of trading schemes is particularly suited to situations when countries are willing to agree overall emissions limits as part of a negotiated international framework, since this encourages transparency and compatibility of emissions trading caps and provides the building blocks for key harmonisation criteria<sup>38</sup>. As Chapter 15 has suggested, the experience of implementing the EU ETS suggests that agreement on overall national emissions limits that are broader than the scope of the trading scheme allows governments considerable flexibility in determining the stringency of national allocations for sectors covered by emissions trading schemes. This can result in concerns about competitiveness and gaming that may undermine the effectiveness of the scheme. It could therefore be effective for international negotiations to focus directly on the stringency of emissions trading schemes.

In terms of harmonisation criteria, it is possible to link even if there are different *types* of emissions caps (such as absolute targets, or relative intensity targets<sup>39</sup>), safety valves, differing permitted use of offset credits, allocation methodologies, and differing financial penalties for non-compliance. However, such differences can make the environmental effectiveness of the schemes difficult to compare as well as lead to unintended transfers between countries. Significant shifts in exchange rates could also impact on the price of allowances, increasing volatility. There are solutions to these issues such as allocating *ex-post* rather than *ex-ante*, but these tend to increase the complexity and reduce the efficiency of schemes.

If expansion or linking is not well managed there may be negative impacts. For example, a scheme with an uncertain or unconstrained volume of allowances that can be purchased from outside the trading scheme's coverage over a relatively short time may cause price volatility. The process of linking schemes itself may cause price instability because of the introduction of uncertainty about the impacts of linking. Expansion and linking therefore require transparent negotiations and terms of agreement in advance of trading periods. This means new trading schemes should consider compatibility carefully, ideally mirroring, and influencing, as many of the features of existing schemes they wish to adjoin.

<sup>&</sup>lt;sup>37</sup> Ellis & Tirpak (in press).

<sup>&</sup>lt;sup>38</sup> Blyth and Bosi (2004).

<sup>&</sup>lt;sup>39</sup> These are discussed further below.

## Sectoral approaches can introduce carbon pricing in sectors that are appropriate for early trading, to accelerate the movement towards global carbon markets, as well as overcome perceived competitiveness impacts.

Sectoral approaches can be used as a transition to introducing carbon markets throughout the global economy, and Chapter 15 has suggested some important reasons why certain sectors might be particularly suited to early trading. They can incorporate different levels of commitment and can be used at the multilateral or national level. Emissions intensities within sectors often vary greatly across the world, so a focus on transferring and deploying technology through sectoral approaches could reduce intensities relatively quickly, and could make it easier to fund the gap between technologies that developing countries can afford and existing cleaner technologies that the developed world is already adopting. Also, global coverage of particular sectors that are internationally exposed to competition and produce relatively homogenous products can reduce the impact of mitigation policy on competitiveness. Box 22.5 describes a global initiative already in place in the cement sector.

### Box 22.5 Cement Sustainability Initiative<sup>40</sup>

Cement is one of the most energy-intensive industries. The World Business Council for Sustainable Development has developed the Cement Sustainability Initiative, with the participation of 17 companies with manufacturing facilities in Europe, the USA, India, SE Asia and Latin America. They are responsible for more than 50% of cement manufactured in the world outside China. Variations of energy use between countries shows clear scope for emissions reductions.

Through the CSI, the companies have developed common standards for monitoring and reporting CO2 emissions, and pledged to set their own targets for reducing emissions per unit of output, and make progress reports available to the public. They have also developed guidelines to spread best practice throughout the industry. The CSI includes companies from countries not covered by targets under the Kyoto Protocol. Some have expressed strong support for a worldwide sectoral approach for their industry. Participation allows companies to explore how such a scheme would work.

There are two important drawbacks to sectoral approaches. First, focusing on a few sectors may neglect emissions from other sectors that have lower abatement costs, thereby sacrificing 'where' flexibility. It may also lead to inefficiency by having different implicit carbon prices across sectors. This is more likely if just a few sectoral agreements are adopted. Second, there is potential for 'leakage' of emissions to sectors not included in such agreements if sectors are poorly defined, for example, if the agreements cover particular products but not their close substitutes. But even narrow coverage can make a large difference. For example, the Center for Clean Air Policy proposal for a sectoral scheme for power and industrial emissions from the ten highest emitting developing countries would cover around 30% of developing countries emissions<sup>41</sup>.

Several variants of sectoral approaches are possible, and include harmonised sectoral taxes and sectoral trading. The latter, as for other trading schemes, requires agreement of an initial goal or cap for the sector, with *ex-ante* provision of allowances at this cap, accompanied by a compliance mechanism to create a penalty for underachievement. The development of sectoral benchmarks – more generalised baselines or standards applicable to multiple projects in the same sector – can also be used to generate credits by sectors that beat performance against the agreed benchmarks. Sectoral approaches could also be designed around the phase-out of old technologies or phase-in of new, low-carbon or efficient technologies. Developing countries may

<sup>&</sup>lt;sup>40</sup> www.wbcsdcement.org.

<sup>&</sup>lt;sup>41</sup> Excluding emissions from land use, land use change and forestry. Schmidt et al. (2006).

be particularly interested in participating in such schemes where they offer an effective way to attract large-scale financing for sectoral reform, or incentives such as voluntary or no-lose targets.

A key issue is the degree of international negotiation that may be required to determine appropriate benchmarks, but sectoral agreements may offer the opportunity for firms in sectors to agree on emissions caps, taxes, benchmarks or standards amongst themselves. There are also methodological issues to consider, such as determining sector boundaries and baselines, but the approach itself can encourage development of relevant data and provide a step towards global sectoral trading. Some benchmarks for best available technologies in the electricity and industrial sectors have already been established by EU Member States for the purposes of the EU ETS, especially for new plant<sup>42</sup>.

#### 22.6 Building on common but differentiated responsibilities

#### Several types of commitment could be used to take into account equity concerns and widen participation in the international framework. Many are particularly applicable to developing countries.

In general, approaches to setting international emissions reductions obligations for trading schemes can be used to take account of countries' aspirations alongside key uncertainties. Emissions quotas can be set in relation to absolute emissions levels or per capita emissions levels, and these can be set in line with appropriately revised, credible long-term goals alongside rolling revision rules for flexibility. However, as explained in Section 22.4, and as the discussion in Box 22.2 illustrated, the methodology used to distribute emissions quotas has important implications for equity. Under a system based on trading of emissions permits, initial allocations reflect the level of responsibility that each country undertakes, rather than the actual emissions reductions required to be made by that country.

Pizer (2005) makes a case for emissions intensity targets indexed to economic growth. He suggests that relative or dynamic goals are more easily adjusted to levels that stop, slow or reverse emissions growth than absolute goals. As long as their limits are not revised, they can avoid penalising unexpectedly low economic growth and the decoupling of emissions from economic growth they aim at. Pizer also suggests that intensity targets are particularly suited to developing countries because they can alleviate concerns that economic growth will be stunted by taking on obligations to reduce emissions, and may reward middle income countries such as China that have high emissions intensity levels from which to descend.

There have been a number of proposals to build on equity considerations by taking into account developing countries' emissions reductions potentials, capacity to take action and development goals, and to provide positive incentives for their further participation in climate change mitigation.

As described in Box 22.2, a multi-stage or multi-track approach allows different types of participation depending on national circumstances<sup>43</sup>. Under these approaches, least developed countries would not be required to make reductions in their emissions in the near-term, but could be supported in making the transition to low carbon development paths either through direct financial flows, the use of flexible mechanisms, or allocations of quotas in excess of likely requirements. For middle-income and rich countries, a range of graduation criteria have been proposed that rely on indices including per capita income and emissions. Graduation criteria can allow countries to make the transition from, for example, project-based mechanisms to eligibility to participate in international emissions trading. This can also provide a useful compliance mechanism - for example, eligibility for project mechanisms could be withdrawn if a country does

<sup>&</sup>lt;sup>42</sup> For example, UK benchmarks developed for over 20 categories of new entrants to Phase II of the EU ETS are available at: <u>http://www.dti.gov.uk/energy/environment/euets/phase2/new-entrants/benchmarks-review/page29366.html</u>. <sup>43</sup> See Hohne (2006) and Den Elzen *et al.* (2006).

not introduce its own mandatory national policy frameworks for emissions trading once it has passed a graduation threshold<sup>44</sup>.

Participation in emissions trading can also begin from 'no-lose' commitments. These are 'one way' commitments that provide a clear incentive for developing counties to make efforts to reduce their GHG emissions. They would allow developing countries to benefit from selling the emissions credits they generate for performance beyond an agreed limit (which could be either absolute or relative), but there would be no penalty for under-achievement. The concept could also be applied on a sectoral basis. However, it remains essential that some countries or sectors within the system have binding limits, in order to generate demand for surplus credits.

### Positive recognition of developing country policies that generate emissions reductions alongside other goals may build trust.

The concept of giving formal recognition to sustainable development policy and measures (SD-PAMs) has attracted increasing attention from developing and developed countries alike. An SD-PAM would be a voluntary or mandatory commitment to implement a policy or measure that makes the development path of a country more sustainable, with the co-benefit of lowering GHG emissions, many of which were identified in Chapter 12. In this way it fits well with a development-centred approach to climate change mitigation<sup>45</sup>.

SD-PAMs would increase the visibility of a wide variety of policies that are <u>already</u> being implemented in developing countries that tackle both sustainable development and climate change mitigation objectives, and this is something that has been missing from the international framework so far. The approach therefore provides a quantifiable alternative to emissions reductions obligations. Quantification of sustainable development and mitigation benefits of policies would help countries to identify future strategic opportunities for those PAMs that will reduce the growth of GHG emissions and meet their own national goals, as well as to compare effort across their peers. The World Resources Institute<sup>46</sup> has already begun to develop a database to record SD-PAMs. This might also facilitate international exchange of expertise and best practice, linking well to wider system of measures of effort suggested in Chapter 21.

Incentives to encourage the take up of SD-PAMs may be necessary, although that would intensify the importance of demonstrating that SD PAMs do provide emissions reductions over and above the emissions that would have occurred without the measure<sup>47</sup>, as well as defining to whom they may apply, and making efficient links to existing carbon markets. SD-PAMs could also be a key method of combining and enhancing other funding sources that were previously devoted exclusively to climate or non-climate policies or measures, and attracting public as well as private investment.

There will be important issues to overcome before SD-PAMs are acceptable by developed and developing countries. Most importantly, numerous types of national policies could be covered by such an approach, and they could be complex. It would also be important to create a monitoring or review process to assess progress made against SD-PAM objectives. Pilot schemes would help clarify their applicability to key policy areas as well as the methodological issues.

<sup>&</sup>lt;sup>44</sup> Michelowa et al. (2005).

<sup>&</sup>lt;sup>45</sup> See Winkler et al. (2002) and Bradley and Baumert (2005).

<sup>&</sup>lt;sup>46</sup> The World Resource Institute has a work program to explore and define the SD-PAMs approach; look at specific SD-PAMs in detail; provide tools and analysis to assist those working on such policies and measures; and outreach activities to help policymakers incorporate SD-PAMs into international negotiations. A pilot database of SD-PAMS is available online at <u>www.wri.org</u>.

<sup>&</sup>lt;sup>47</sup> I.e. some level of 'additionality'.

### 22.7 Challenges of extending international co-operation to aviation and shipping

# Extending the coverage of carbon pricing and other measures to international aviation will become increasingly important

Globally, international aviation emissions – defined as emissions from any aircraft leaving one country and landing in another – are about twice as great as domestic aviation emissions. As set out in Chapter 15, the impact of aviation on climate change is also higher than the impact of its CO2 emissions alone. Aviation has negative local impacts on noise, local air quality, biodiversity, and local climate impacts, for which local policy interventions (such as regulation on noise levels) can be used.

However, there is currently no incentive to reduce international aviation emissions, as only emissions from domestic flights are currently allocated to any country within national emissions inventories. Furthermore, many large international markets are outside the current Kyoto obligations framework. However, the industry is growing fast, and people with lower incomes, especially in developed countries, are now able to travel globally due to low-cost flights. Many national policy measures such as landing charges tend to be blunt instruments for cutting carbon emissions. However, differentiating them, for example, by length of flight or distance travelled, could improve their effects on reducing emissions.

International coordination on reducing emissions from aviation is important, for example, to avoid leakage of mitigation policies from travellers switching to different carriers, or air carriers changing their routes, or practices such as 'tankering' (i.e. carrying excess fuel on planes to avoid refuelling at airports where fuel taxes are levied). The UNFCCC has requested the International Civil Aviation Organisation (ICAO) to take action on aviation emissions, recognising that a global approach is essential. ICAO has established a Committee on Aviation Environmental Protection (CAEP), part of whose work plan relates to climate change emissions. Current tasks include developing guidance for states wishing to take forward emissions trading schemes, and developing a better understanding of the potential trade-offs between improvements in CO2 emissions and the effect on other environmental impacts. However, these measures do not, of themselves, regulate emissions.

The issue of aviation causing higher climate change impacts than simply that from its CO<sub>2</sub> emissions could be tackled by setting high carbon taxes on aviation. However, we noted the particular difficulty of co-ordinating international taxes in Chapter 15. The ICAO has recently endorsed the concept of an ETS for aviation, while the EU is currently developing a draft Directive to include aviation in the EU ETS. The EU Environment Council has suggested some preliminary guiding principles to be taken into account for its inclusion, so that it is a workable model that can be replicated worldwide. For example, coverage must be clear (options include domestic, intra-EU, all flights leaving or landing in the EU), trading entities should be air carriers and aircraft operators, and the allocation methodology should be harmonised at EU level. As suggested in Chapter 15, auctioning allowances would also raise revenue and increase the speed of adjustment to carbon markets. To account for the complete impacts of aviation within an ETS. some form of discounting could be used, analogous to the global warming potential factors that are used to convert GHG emissions to CO<sub>2</sub> equivalent emissions. Alternatively, combining emissions trading with a tax could provide extra revenue. This could provide strong incentives to innovate to reduce emissions within the sector, including in airframe efficiency, engine manufacture, airport operations, and air traffic management.

The international co-ordination of standards, including through voluntary approaches, is also an important measure. Existing international co-operation under the Advisory Council for Aeronautics Research in Europe (ACARE) requires new aircraft produced in 2020 to be 50% more fuel efficient per seat kilometre relative to their equivalents in 2000. As the target refers to new

aircraft produced in 2020, it will take time for the fuel efficiency of the whole fleet to improve because of the long lifetime of aircraft. The ACARE target does provide some degree of challenge - in order to meet it, some technological breakthroughs will have to be achieved. The targets are broadly on track to being met. ACARE is an EU body, but the target is likely to have a significant impact on fuel efficiency internationally because aircraft manufacturers will want to keep up with fuel efficiency standards. In the US, the National Aeronautics and Space Administration (NASA) have set similar goals.

Complementary measures to trading and standard setting include co-operation on technology, sharing best practice in ground operations, and realising the potential to reduce emissions through enhanced air traffic management improvements.

#### Extending the coverage of carbon pricing to international shipping has been slow, but is likely to increase in momentum

Discussions on tacking the climate change impact of the international maritime industry are at a very early stage. The International Maritime Organisation (IMO) Assembly in December 2003 urged its Maritime Environmental Protection Committee (MEPC) to identify and develop the mechanism or mechanisms that can achieve the limitation or reduction of GHG emissions from international shipping, and asked for the evaluation of technical, operational and market-based solutions to limiting the GHG output of maritime transport.

The UK, under the lead of the domestic Maritime and Coastguard Agency (MCA), has been pushing the IMO to consider a full range of technical, methodological and market-based options for controlling maritime transport's emissions of GHGs, particularly CO2. Discussions are continuing on the feasibility of the EU incorporating this sector into the EU ETS as a demonstration not only of the seriousness with which the EU views this issue but also of the effectiveness of emissions trading as a control measure.

#### 22.8 Interactions with the international trade regime

#### The international trade regime offers one route to handle large disparities in levels of carbon pricing between major economies.

Some economists<sup>48</sup> have analysed the potential to use the international trade regime to respond to significant differences in the level of carbon prices applied in different economies. Countries could in theory impose a border tax on imports from countries with lower carbon prices - to correct for the under pricing of carbon in the country of origin. This could overcome carbon leakage or competitiveness concerns by reducing the incentive for domestic production to relocate abroad, and could increase the incentives for other countries to adopt similar measures to reduce GHG emissions. There is a clear logic here.

There has been a long-standing debate about whether border tax adjustments in response to carbon price differentials would be legal under World Trade Organisation (WTO) rules. Since the early 1980s, several cases have been brought to the General Agreement on Trade and Tariffs (GATT) and the WTO that have implications for environmental measures or human health-related measures<sup>49</sup>. In particular, the 1998 ruling on the 'shrimp-turtle' case<sup>50</sup> can be used to suggest that, as long as border adjustments or regulations on greenhouse gas intensity of the production process are carried out in a non-discriminatory way, they are likely to be permitted.

<sup>&</sup>lt;sup>48</sup> For example, Brack (1998), Frankel (2004) and Stiglitz (2006).

 <sup>&</sup>lt;sup>49</sup> They are listed and described at <u>http://www.wto.org/english/tratop\_e/envir\_e/edis00\_e.htm</u>.
 <sup>50</sup> United States—Import Prohibition of Certain Shrimp and Shrimp Products, WTO Doc. WT/DS58/R

<sup>(</sup>panel report May 15, 1998), excerpted in 37 ILM 832 (1998); United States-Import Prohibition of Certain Shrimp and Shrimp Products, WTO Doc. WT/DS58/AB/R (Appellate Body Oct. 12, 1998), 38 ILM 118 (1999).

Adjustments to take account of carbon price differentials could also occur if exporter countries voluntarily impose export restraints within bilateral or multilateral agreements. For example, after the abolition of a global quota system, China had offered to raise its export tariffs and reduce export tax rebate rates to help manage the entry of their textiles into the EU and US markets. Under this arrangement, the revenues would have been paid to the Chinese government but EU and US producers would have been protected from high competition from abroad<sup>51</sup>.

# Notwithstanding the logic of trade measures, their potential misuse could have serious consequences for international relations and future co-operation.

As we have demonstrated in Chapter 12, the competitiveness impacts that underlie these arguments for adjustments should not be overplayed. Those findings also mean that, for many goods, given their cost structures, such border adjustments may not change patterns and trends of international trade significantly. However, border tariffs or similar measures to adjust for carbon price differentials could be undesirable for the following reasons:

- Barriers to trade are inefficient. The removal of trade barriers allows countries to develop comparative advantage in production. Therefore, even if effective, they are clearly second best to implementing a similar carbon price across the global economy.
- There would be technical challenges, whether border adjustments are set nationally or multilaterally, as the current structures of cross-border levies and subsidies are extremely complex.
- If the measures are effective, they could have detrimental effects on developing countries with high export dependency on carbon-intensive goods. In Chapter 23 we examine the transition to low-carbon economies in developing countries.
- The measures could become a pretext for other measures that are essentially protectionist and support inefficient industries. This has been the danger of imposing non-tariff barriers, such as phytosanitary standards, that can be used to deny entry of exports from developing countries into rich countries.
- Such measures could make it considerably more difficult to build the trust necessary for future international co-operation.

Nevertheless, there remains the risk that in the face of significant and long-running divergences in levels of carbon pricing across borders, industry will lobby for the implementation of these measures. Chapter 23 explores how the *removal* of trade barriers could be used to encourage mitigation, particularly in developing countries.

## 22.9 Conclusions

A broadly similar global carbon price is an essential element of international collective action to reduce greenhouse gas emissions. Creating this price signal, through international frameworks and through a range of regional and national policy instruments, is an urgent challenge.

The most important test for the international community will be to reflect the scale of action required sufficiently within their commitments. Approaches to equity can aid this process, but action from all countries is pressing.

<sup>&</sup>lt;sup>51</sup> See Mueller and Sharma (2005), at <u>http://www.scidev.net/content/opinions/eng/trade-tactic-could-unlock-climate-negotiations.cfm</u>.

Some elements of a potential future framework are becoming clear. The early formation and experience gained from the EU ETS, and the decisions by California and others to establish regional trading schemes strongly suggest that deep and liquid global carbon markets are likely to be at the core of future co-operation on climate change. Stronger international coordination as these schemes emerge, incorporating new sectors globally, will greatly increase their capacity to support an efficient and equitable response to climate change.

#### References

Ashton, J. and X. Wang (2003): 'Equity and climate: in principle and practice', in Beyond Kyoto: Advancing the international effort against climate change. Virginia: Pew Center on Global Climate Change, pp. 61-84.

Barrett, S. (in press): 'A multi-track climate treaty system', School of Advanced International Studies, Baltimore: Johns Hopkins University.

Blyth, W. and M. Bosi (2004): 'Linking non-EU domestic Emissions Trading Schemes with the EU Emissions Trading Scheme'. OECD/IEA Information Paper for the Annex I Expert Group on the UNFCCC, Paris: OECD.

Bradley, R. and K.A. Baumert (eds.) (2005): 'Growing in the greenhouse: protecting the climate by putting development first. Washington, DC: World Resources Institute.

Brack, D. (ed). (1998): 'Trade and environment: conflict or compatibility?', London: Earthscan Publications.

Cooper, R.N. (1998): 'Toward a real global warming treaty', Foreign Affairs, 77(2): 66–79

Cooper, R.N. (2001). 'The Kyoto Protocol: a flawed concept'. Fondazione Eni Enrico Mattei Noto di Lavoro **52** 

Den Elzen, M., M. Berk, P. Lucas, et al. (2006): 'Multi-stage: a rule-based evolution of future commitments under the Climate Change Convention'. International Environmental Agreements, 6(1): 1-28

Ellis, J. and D. Tirpak (in press): 'Linking GHG emissions trading systems and markets'. OECD/IEA Information Paper for the Annex I Expert Group on the UNFCCC, Paris: OECD.

Ellis, J., J. Corfee-Morlot and H. Winkler (2004): 'Taking stock of progress under the Clean Development Mechanism'. OECD/IEA Information Paper for the Annex I Expert Group on the UNFCCC, Paris: OECD.

Frankel, J. (2004): 'Kyoto and Geneva: Linkage of the climate change regime and the trade regime'. John F. Kennedy School of Government Faculty Research Working Papers Series, **42**.

Frankel, J. (2005): 'Climate and trade: links between the Kyoto Protocol and WTO'. Environment, **47**(7): 8-19

Frankel, J. (in press): 'Formulas for quantitative emissions targets', in Architectures for Agreement: Addressing Global Climate Change in the Post Kyoto World, (ed). J. Aldy and R. Stavins, Cambridge: Cambridge University Press.

Güth, W., R. Schmittberger, and B. Schwarze (1982): 'An experimental analysis of ultimatum bargaining', Journal of Economic Behaviour and Organization, 3(4): 367-388

Höhne, N., D. Phylipsen, S. Ullrich and K. Blok (2005): 'Options for the second commitment period of the Kyoto Protocol', Utrecht: ECOFYS.

Hovi, J. and S. Kallbekken (2004): 'The Price of Non-compliance with the Kyoto Protocol: The remarkable case of Norway', Working Paper 7, Oslo: Center for International Climate and Environmental Research.

Michelowa, A., S. Butzengeiger, and M. Jung (2005): 'Graduation and deepening: an ambitious post-2012 climate policy scenario'. International Environmental Agreements, **5**(1): 25-46

McKibbin, W.J. and P.J. Wilcoxen (2002): 'The role of economics in climate change policy'. Journal of Economic Perspectives, **16**(2): 107-129

Nordhaus, W.D. (2005): 'Life after Kyoto: alternative approaches to global warming policies'. NBER Working Paper, 11889.

Olmstead, S.M. and R.N. Stavins 2006: 'International policy architecture for the post-Kyoto era'. John F. Kennedy School of Government Faculty Research Working Papers Series, **9**, Cambridge, MA: Harvard University.

Pizer, W.A. (2002): 'Combining price and quantity controls to mitigate global climate change'. Journal of Public Economics, **85** (3): 409-34

Ringius, L., A. Torvanger, A. Underdal (2000): 'Burden differentiation: fairness principles and proposals', Working Paper, 13, Oslo: Center for International Climate and Environmental Research.

Rolfe, C. (2000): 'The earth in balance: briefing notes for the november 2000 Climate Summit: Compliance', Note 2, Vancouver: West Coast Environmental Law Research Foundation.

Rose, A. and B. Stevens (1998): 'A dynamic analysis of fairness in global warming policy: Kyoto, Buenos Aires, and Beyond'. Journal of Applied Economics, **1**(2): 329-362

Schelling, T.C. (2002):'What makes Greenhouse sense?', Foreign Affairs, 81(3): 2–9

Schmidt, J., N. Helme, J. Lee and M. Houdaschelt (2006): 'Sector-based approach to the post-2012 climate change policy architecture', Future Actions Dialogue Working paper, California: Center for Clean Air Policy.

Stavins, R. (2005): 'A better climate change agreement'. The Environmental Forum, January/February, p. 12, available from <a href="http://www.env-econ.net/stavins/Column\_5.pdf">http://www.env-econ.net/stavins/Column\_5.pdf</a>

Stiglitz, J. (2006): 'Making Globalisation Work'. New York: W.W Norton.

Tse, M. (in press). 'A theoretical note on cross-border interactions between carbon abatement schemes'. Background Paper for the Stern Review on the Economics of Climate Change.

Victor, D.G. (1999): 'Enforcing international law: implications for an effective global warming regime',147, North Carolina: Duke University, Duke Environmental Law and Policy Forum.

Wang, X. and G. Wiser (2002): 'The Implementation and compliance regimes under the climate change convention and its Kyoto Protocol'. Review of European Community and International Environmental Law **11**(2): 181–98

Winkler, H., R. Spalding-Fecher, S. Mwakasonda and O. Davidson (2002): 'Policies and measures for sustainable development', in Baumert et al. (eds.), Building on the Kyoto Protocol: Options for Protecting the Climate. Washington, DC: World Resources Institute.

World Bank and International Emissions Trading Association (2006): 'State and Trends of the Carbon Market 2006', Washington, DC : World Bank.

## 23 Supporting the Transition to a Low-Carbon Global Economy

#### **Key Messages**

**Demand for energy and transportation is growing rapidly in many developing countries.** The investment that takes place in the next 10-20 years could lock in very high emissions for the next half-century, or present an opportunity to move the world onto a more sustainable path. Investment in energy efficiency can reduce demand growth, and low-carbon technologies can further reduce the impact on climate change.

The transfer of technologies to developing countries by the private sector can be accelerated through national action and international co-operation.

Energy price and taxation reform will play an important role in improving the conditions for investment in more efficient and low-carbon technologies, as they can support other development priorities and encourage co-benefits from mitigation policies, including energy security and improved air quality.

**Carbon pricing is essential to influence investment decisions in low-carbon technologies,** including renewable energy and carbon capture and storage. The Clean Development Mechanism is currently the main formal channel for supporting low-carbon investment in developing countries, but in its existing form it has significant limitations.

The incremental costs of low-carbon investments in developing countries are likely to be at least \$20-30 billion per year.

A transformation in the scale of and incentives for international carbon finance flows is required to support cost-effective reductions. This will require mechanisms that link carbon finance to policies and programmes rather than to individual projects, working within a context of national, regional or sectoral objectives for emissions reductions.

Long-term goals and early signals to provide continuity of carbon finance after 2012 are essential to deliver emissions reductions in developing countries.

There are opportunities now to build trust and to pilot new approaches to creating largescale flows for investment in low-carbon development paths. The International Financial Institutions have an important role to play in accelerating this process, including through the creation of the Clean Energy Investment Framework.

The reduction of tariff and non-tariff barriers for low-carbon goods and services, including within the Doha Development Round of international trade negotiations, could provide further opportunities to accelerate the diffusion of key technologies.

#### 23.1 Introduction

Shifting investment towards a low-carbon economy faces particular challenges in developing countries and economies in transition that will be explored in this chapter. Demand for energy is growing rapidly in many such countries. The choices made in the next 10-20 years on the levels of investment in end-use energy efficiency, the type of power generation systems, production processes and modes of transportation will affect greenhouse gas emissions for the next half-century. This chapter builds on the foundations of mitigation policy that are set out in Part IV to consider the key aspects of how best to assist developing countries to make the transition to a low-carbon economy.

This chapter first explores the context for investment decisions fast-growing emerging economies. There are significant requirements for investment in the energy sector, and finding resources to finance the incremental costs of investment in low-carbon technologies will be a challenge. There are also important financial, political and institutional barriers to clean energy investment in some developing countries and economies in transition.

Section 23.3 explores the role of national policy goals and reform in making the transition to a low carbon economy. Energy price and taxation reform will play an important role in managing demand growth, as will improved end-use efficiency and facilitation of investment in more efficient and low-carbon technologies in several sectors. These reforms also support many other national objectives, because, as discussed in Chapter 12, mitigation policies have co-benefits such as improved air quality, increased access to modern energy services, and access to low carbon technologies. Many countries are already taking steps in these directions. It is in this context that assistance – financial, technical and so on, from both the public and private sector – can be enabled to facilitate a shift in the pattern of development.

As explained in Section 23.4, public policy also has a major influence in creating the conditions for the private sector to invest in and transfer low-carbon technologies (and the technologies relevant to adaptation) to developing countries. It is important to understand the various roles that the protection of intellectual property rights can play.

Section 23.5 discusses the essential role of lending and finance in supporting investment decisions in low-carbon technologies and energy efficiency, including through the Global Environment Facility. We consider what can be learned from the early experience of implementing the Clean Development Mechanism. Looking ahead, a transformation is required in these institutions to both generate and handle investment flows to enable developing countries to make the transition to a low-carbon economy. Section 23.6 examines the role of the World Bank and Regional Development Banks in creating frameworks to bring the issues discussed in this chapter together to ensure they complement each other. The chapter ends by examining the role that the international trade regime can play in supporting mitigation.

#### 23.2 Understanding the context for energy sector investment

Demand for energy is growing rapidly in fast-growing emerging economies. The investment that takes place in the next 10-20 years could lock in very high greenhouse gas (GHG) emissions for the next half-century, or help move the world onto a more sustainable path.

Energy has a pivotal role in development – it helps promote access to better education, better health, increased productivity, enhanced competitiveness and improved economic growth. In many developing countries, under-investment in energy infrastructure is a brake on development<sup>1</sup>. The IEA (2006) has estimated that there are currently 1.6 billion people without access to energy (over a quarter of the world's population) and 2.5 billion using traditional biomass for cooking and heating<sup>2</sup>. Without new policies and financing, 1.4 billion people will remain without access to electricity by 2030.

In Chapter 12, we discussed the many co-benefits associated with reducing GHG emissions. Energy policy priorities in the developing world tend to be focused around facilitating economic growth and urbanisation; ensuring security of energy supply; providing access to energy; and reducing local and regional pollution from energy production and use<sup>3</sup>. These priorities can often lead to outcomes that reduce GHG emissions intensity – for example where there is a strong focus on energy efficiency, or when obsolete technologies are reduced or the use of carbon-

<sup>&</sup>lt;sup>1</sup> The World Bank estimates that in some countries under-investment in energy is reducing GDP growth by 1-4% per annum.

<sup>&</sup>lt;sup>2</sup> See Chapter 12 and World Bank (2006b) for the effects of this on health.

<sup>&</sup>lt;sup>3</sup> CCAP, 2006 and World Bank, 2006b.

intensive fuels is reduced. But there can also be conflicts, particularly where coal provides a cheap and readily available source of supply.

The IEA has identified a requirement for investment in the energy sector for developing countries of around \$10 trillion to 2030<sup>4</sup>. This suggests that investment of around \$165 billion per year is required from now to 2010 in the developing countries' electricity sectors alone, increasing at 3% per year through to 2030<sup>5</sup>. Out of this, \$34 billion is required annually for energy access for poor people. This investment will come largely from national investment and from the private sector, and will depend to a large extent on the policy frameworks in place in the countries themselves.

# There are financial, political and institutional barriers to encouraging clean energy in developing countries and economies in transition

Both the IEA and the World Bank note that the scale of actual current domestic and foreign investment is insufficient to meet these requirements. A large financing gap exists for investment in basic power sector infrastructure, in part because policy frameworks in the energy sector are not yet providing a sound environment for investment to take place. The World Bank estimates that there is a further significant gap, of around \$20-30 billion per annum, to meet the incremental costs of low carbon investment in the power sector in developing countries.

There are strong pressures in fast growing economies to expand the supply of energy as quickly as possible. The implied returns to investment in the energy sector mean it makes sense to expand generation capacity very quickly, often by using familiar capital stock and technology, and making use of domestic reserves of coal wherever possible, regardless of higher recurrent costs later through efficiency losses and local and regional environmental damage. These pressures have been particularly evident in China where power companies have been investing rapidly in new coal-fired power stations, but can also be seen in a range of other fast-growing economies. India and China's coal consumption is forecast to increase by 3% per year from 2004 to 2030, compared to an increase of 0.6% per annum for all OECD countries<sup>6</sup>.

In addition, as Chapter 12 has noted, many developing countries subsidise their energy sectors – estimated at around \$162 billion per year between 1995 and 1998. Many also have also built extended networks, and established fuel chains and users of dirty energy sources over time. For example, recent research from the Economic Commission for Latin America and the Caribbean shows that many of the countries in the region have had active fiscal policy to soften the impact on final consumer prices for scarce supplies of petrol and diesel, and do not differentiate between the polluting potential of these fuels<sup>7</sup>. Removing these distortions and pricing energy appropriately<sup>8</sup> could deliver long-term benefits for the climate and economy, but it requires careful management of any resulting redistribution of income between different parts of society.

These pressures are exacerbated by the difficulty faced by national governments and local authorities in enforcing environmental regulations or insisting on investments in untried technologies. These factors can slow down the introduction of more efficient technologies that are already cost-effective in developed countries, for example super-critical boilers for coal-fired power stations. In addition, low levels of capacity relative to demand means that it is difficult for operators to take plants off-line to make improvements to energy efficiency and delivery, given implications for local residents and industry. Hence, old and carbon-intensive infrastructure tends to be maintained in operation even where it would be cost-effective to upgrade it.

<sup>&</sup>lt;sup>4</sup> This figure is calculated as half of the IEA's (in press) total global capital investment estimate of US\$20 trillion would be required to meet projected demand in the energy sector between 2005 and 2030 (of which around 57% would be required in the power sector). Proportion taken from IEA (2005).

<sup>&</sup>lt;sup>5</sup> World Bank, 2006b.

<sup>&</sup>lt;sup>6</sup> IEA (in press).

<sup>&</sup>lt;sup>7</sup> Acquatella and Barcenas, 2005.

<sup>&</sup>lt;sup>8</sup> In many cases the appropriate level is marginal cost of production, but the policy choice should depend on capacity and costs of outages, revenue constraints, and in some cases the incomes of the purchasers.

The following sections consider how international co-operation can support the achievement of ambitious national policy goals in the transition to a low-carbon economy, by creating an enabling environment for investment, accelerating transfer of relevant technologies to developing countries, and how carbon markets are beginning to create additional financial flows.

#### 23.3 Improving the enabling environment for investment

There are a number of domestic barriers to investment and market development in clean energy technologies, many were identified in Section 23.2. The importance of these barriers will vary between countries, and according to the level of development of the country, the state of its financial sector, existing regulations and policies, as well as the availability of natural resources.

# Many emerging economies are already engaged in a process of reforming the energy sector and introducing policies for sustainable transport, supporting national objectives for energy security, environmental quality, public finance and economic growth.

Taking action to reform the energy sector can be difficult, but as underlying distortions in energy prices and subsidies are removed, cost-effective efficient and low-carbon technologies will be taken up more widely, and there will be a stronger foundation for carbon markets to work more effectively. This can also increase the use of domestic capital as well as foreign domestic investment. An enhanced energy efficiency drive can also harness opportunities for significant gains by removing obsolete generation technologies, cutting losses in transmission, and enhancing positive impacts of removing carbon-intensive and locally polluting fuels. A case study commissioned by the World Bank (2006b) showed that an effective policy environment helped Vietnam to meet a sustained and rapid growth in demand for electricity.

Many developing countries are already advancing along these lines. In the 1990s, for example, China experienced rapid economic growth and a sustained fall in the energy intensity of its economy as it allowed prices to rise closer to market levels<sup>9</sup>. The 11<sup>th</sup> Five Year Plan seeks to continue this trend. The two key objectives are to double economic growth from 2000 to 2010 while reducing energy intensity 20% from 2006 to 2010. These objectives are supported by a wide range of policies, including the use of sales taxes to encourage the purchase of cars with smaller engines, and the use of regulation and other policies to encourage energy efficiency in the largest industrial enterprises (see Box 23.6). Chinese researchers have considered the extent to which reforms to energy taxation might contribute to this goal, as described in Box 23.1.

<sup>&</sup>lt;sup>9</sup> CASS, 2006.

#### Box 23.1 Modelling the potential impacts of energy taxation in China

China has now established a goal to reduce energy intensity by 20% between 2006 and 2010, reflecting concerns about energy security and air and water pollution. China has become increasingly reliant on oil imports (currently 43% of total consumption). Heavy reliance on the use of coal has caused high levels of air pollution<sup>10</sup>. Studies suggest that the economic costs of air pollution in China are between 2-7% of GDP, and that 16 of the 20 most polluted cities in the world are in China. China has also introduced legislation to promote energy conservation and the use of renewable energy, and is investing in a number of major national programmes to achieve the 20% energy intensity goal.

Research carried out for this Review<sup>11</sup> considered an illustrative example of how the introduction of energy taxation might support the delivery of China's energy, environmental and social objectives, including lower air pollution and greater public resources for priorities such as education and health. The results indicated that:

- a flat tax of 50yuan/tonne coal equivalent (tce) on coal, oil, and natural gas would elicit a 6.3% reduction in energy demand (around 123 million tce) by 2010 compared with business as usual.
- variable tax rates of 120, 100 and 80 yuan/tce on coal, oil, and natural gas respectively to reflect the different carbon intensities of the fuels would result in an energy demand reduction of 16.2% (around 400 million tce) by 2030.
- the costs of introducing the tax was likely to be limited (0.4% of GDP in 2010 and 0.36% in 2030). This may be an overestimate because the calculations do not model the positive effects of reduced reliance on energy imports and the potential growth in environmentally friendly industries.
- the implementation of such tax rates might be expected to strengthen China's own public finances, raising approximately \$11.6bn in 2010 and \$31.5bn in 2030.

The Indian Planning Commission (2006) released a report on Integrated Energy Policy to contribute to its 11<sup>th</sup> Five Year Plan. This recommends a wide range of measures to increase competition in energy markets and allow energy prices to reflect market forces. It also recommends regulating prices to include environmental externalities, reduce losses in the power sector, and improve the transparency and targeting of subsidies. These reforms support the Indian government's goals of encouraging economic growth by reducing the cost of power and industrial energy intensity and extending access to electricity to all households by 2010. Such measures will also reduce ill health and mortality associated with indoor air pollution. As part of this strategy, the Indian Ministry of Power is working to remove market distortions caused by existing subsidies for kerosene in favour of less polluting, low-carbon home cooking systems based on solar and biomass technologies.

Specific local pollution control measures can also help control GHG emission growth. These policies are often designed and implemented by municipal rather than national authorities. For example, Mexico City has removed locally polluting carbon-intensive oil plants and replaced them with high-efficiency gas turbines. Likewise, Beijing has set up a plan to change industrial coal-fired boilers to natural gas and expand the use of natural gas in the grid in its effort to clean the city for the Olympics.

<sup>&</sup>lt;sup>10</sup> Coal accounts for 70%, 90%, and 67% of total soot, sulphur dioxide, and nitrogen oxide emissions respectively (China Statistical Yearbook, 2005).

<sup>&</sup>lt;sup>11</sup> CASS, 2006.

Long-term strategic planning is also essential to deliver the infrastructure for sustainable developments for the transport sector. The city of Curitiba in Brazil developed a plan to prevent urban sprawl and a high-capacity public bus system to keep total car use at 25% of that of comparable cities<sup>12</sup>. Similar proposals are advancing elsewhere. Bogotá, Colombia's capital city, has developed a methodology to account for the reduced emissions from implementing a Rapid Bus transit system to generate CDM credits from this project<sup>13</sup>. Cities in Mexico, Chile and Peru are planning to follow suit. Likewise, with World Bank support, Mexico has developed an umbrella program to expand new technology used for a Monterrey landfill-gas processing plant to other cities in the region.

Policies designed to support the deployment of new technologies such as feed-in tariffs and renewable portfolio standards, as described in Chapter 16, can also support investment, technology transfer and the formation of new national industries. Many developing countries have introduced such policies<sup>14</sup>. China and India have encouraged large-scale renewable deployment in recent years and now have respectively the largest and fifth largest renewable energy capacity worldwide<sup>15</sup>.

The success of key developing countries in realising their current domestic energy and transport goals will play a part in limiting the growth of GHG emissions, and will facilitate further reductions over time. Notwithstanding the achievements so far, the goals that many of the large developing countries have set are ambitious, and there is much that international co-operation can do to support their implementation.

#### A number of international institutions and partnerships are focusing on increasing support for national policy reform to improve the environment for private sector investment and technology transfer.

There are a number of measures that governments can take to create a suitable investment climate for energy investment and the adoption of new technologies, such as<sup>16</sup>:

- Removal of broad-based energy subsidies and tariff barriers;
- Establishment of credible legal and regulatory frameworks;
- Creation of market-based approaches such as emissions trading, energy service companies, energy performance contracts, and credit guarantees;
- Information dissemination regarding energy savings and clean energy options;
- Including environmental costs in the price for energy services;
- Strengthening intellectual property rights;
- Developing product standards;
- Making markets more transparent.

It is important to involve the private sector in designing co-operation to enhance the climate for investment and technology transfer. The Renewable Energy and Energy Efficiency Partnership (REEEP), funded by a number of developed country governments, actively structures policy initiatives for clean energy markets and facilitates financing mechanisms for sustainable energy projects. REEEP provides opportunities for concerted collaboration among its partners, and has a bottom up approach to reflect local preferences, with the organisation playing a supportive role to the partners and members that run programmes rather than dictating approaches. This has proved popular and led to a diverse range of projects ranging from pure policy advice, such as

<sup>&</sup>lt;sup>12</sup> Michelowa and Michelowa, (2005): 22.

<sup>&</sup>lt;sup>13</sup> This has been with support from a Regional Development Bank – the Corporación Andina de Fomento. Also see Colombia's proposal at the Latin America Carbon Forum at

http://www.latincarbon.com/docs/presentations/dia2/session2a/Presentaci%F3nMDLColombia-Ecuador.pdf <sup>14</sup> REN21, 2005, p.20

<sup>&</sup>lt;sup>15</sup> These are 2005 figures excluding large-scale hydropower. REN21, 2006, p. 6.

compiling renewable energy legislation for Kazakhstan or devising clean energy policy and an action plan for Liberia, or more specific tasks such as promoting low energy buildings in China.

The Asia Pacific Partnership, formed by Australia, China, India, Japan, South Korea and the US in 2005, takes a sectoral approach and, like the REEEP, focuses on the role of the private sector. The partnership includes a small amount of seed funding, but focuses on understanding the main drivers for investment in new technologies. Strong involvement of leading technology providers and investors provides a forum to explore practical steps to remove barriers to commercial cooperation on low carbon technologies. Over 90 private companies and industry groups and 150 senior representatives attended the inaugural ministerial meeting in January 2006. All eight sectoral task forces contain public and private sector members as equal participants rather than stakeholders.

The EU has its own partnerships on climate change and clean energy with China and India, as well as holding regular summits with the US, Canada, Russia and Latin America. Greater business involvement in these partnerships could provide an important channel for focusing on opportunities for profitable co-operation and priorities for policy intervention.

There are also opportunities to involve international lending institutions in identifying and advancing policy reform. This is discussed in Section 23.6.

#### 23.4 Accelerating technology transfer to developing countries

Advances in technology play a key role in reducing the energy intensity of production in developed countries. The transfer of energy efficient and low-carbon technologies to developing countries allows developing countries to make similar progress.

The private sector drives significant transfers of relevant technology through markets, joint ventures, foreign direct investment and within policy frameworks such as the CDM. Governments have a role to play in creating the enabling environments for private sector transfers, and in setting the regulatory frameworks that govern international co-operation on intellectual property rights.

The creation of significant new national markets for a technology attracts foreign investors directly. For example, India's commitment to the expansion of wind power created the conditions for a successful joint venture between Vestas, the largest Danish wind turbine manufacturer, and India's RRB Consultants. This led to the creation of Vestas RRB, a wholly Indian owned company.

Joint ventures and licensing are a common entry vehicle for investment in emerging markets. There is some evidence that fear of competition and concerns relating to intellectual property rights may lead companies to offer older technologies<sup>18</sup> in such partnerships. However, the active role of the technology owner, particularly in the case of joint ventures, is likely to lead to effective technology transfer since they have an incentive to ensure that the tacit knowledge<sup>19</sup> is also transferred to encourage effective use of the technology. Joint ventures are an effective long-term route to embed local firms into the learning network of transnational corporations<sup>20</sup>

Joint ventures played a particularly important role in China, where restrictions on Foreign Direct Investment (FDI) meant that between 1979 and 1997 the majority of FDI into China was in the form of joint ventures<sup>21</sup>. At the time there were conditions placed on the investment designed to

<sup>&</sup>lt;sup>17</sup> http://www.reeep.org/index.cfm?articleid=33

 <sup>&</sup>lt;sup>18</sup> Saggi, 2000.
 <sup>19</sup> Tacit knowledge is defined as knowledge that is not covered by the patent but embedded in skills and know-how.

<sup>&</sup>lt;sup>21</sup> OECD, 2000.

spur technology transfer<sup>22</sup> that are no longer permissible following China's accession to the WTO. It is possible that these conditions reduced the overall supply of FDI, but they may have increased the quality of technology transfer in the FDI that did occur. The FDI to China had a significant impact on growth, especially through export growth<sup>23</sup>.

The IPCC<sup>24</sup> conducted a study on the barriers that prevent the diffusion of key technologies relevant to climate change, and found that barriers arose at each stage of the process and varied by sectoral and regional context. The barriers included:

- Lack of information;
- Political and economic barriers such as lack of capital, high transaction costs, lack of full cost pricing, and trade and policy barriers;
- Lack of understanding of local needs;
- Business limitations, such as risk aversion in financial institutions; and
- Institutional limitations such as insufficient legal protection, and inadequate environmental codes and standards.

A recent report produced as part of a UK-India collaboration on the transfer of low-carbon energy technology<sup>25</sup> also explained that comprehensive technology transfer is much more than just hardware. It requires the transfer of skills and know-how for operation and maintenance and knowledge, expertise and experience for generating further innovation.

# Barriers to technology transfer can be overcome through a combination of formal institutional mechanisms, measures to improve the enabling environment for private sector investment, and, where necessary, direct funding initiatives.

Formal co-operation on technology transfer can be built around any of the key stages in the technology transfer process. These stages were identified in the UK-India report as<sup>26</sup>:

- assessment of technology needs
- selection of technologies
- mechanism for technology import
- operating technology at design capacity
- adapting technology to local conditions
- improving installed equipment
- development of technology

Different policy interventions maybe required at each stage depending on which functions private markets can successfully provide. Relevant policy interventions vary according to the nature of the technology, its stage of commercial development and the political and economic characteristics of both supplier and recipient countries.

In order to be sustainable, technology transfer must take place as part of a wider process of technological capacity building in developing countries. Building technological capacity relies on the transfer of skills, knowledge and expertise as well as hardware, especially if technologies are to be assimilated and developed further within recipient countries. Capacity building must be adapted to local circumstances, because there are many examples where a lack of technical, business or regulatory skills resulted in a failed attempt at technology transfer. A total package of human skills for technology transfer will also focus on creating improved and accessible

<sup>&</sup>lt;sup>22</sup> Watson and Liu Xue, 2002.

<sup>&</sup>lt;sup>23</sup> Graham and Wada, 2001.

<sup>&</sup>lt;sup>24</sup> IPCC, 2000 and UNEP, 2001.

<sup>&</sup>lt;sup>25</sup> SPRU, IDS and TERI (in press). Comprehensive literature review and five case studies.

<sup>&</sup>lt;sup>26</sup> SPRU, IDS and TERI (in press) and Kathuria (2002).

competence in associated services, organisational know-how, and regulatory management, to strengthen and coordinate the networks through which stakeholders facilitate transfer.

The UNFCCC includes provisions on the transfer of technology to enable developing countries and economies in transition to mitigate greenhouse gas emissions and adapt to climate change. The UNFCCC Expert Group on Technology Transfer has recently completed a special report<sup>2</sup> that explored specific measures that can help develop technology flows across national borders, enhancing the technology framework under the UNFCCC. The key elements of the current approach to technology transfer include country-driven technology needs assessments; the provision of information through TT:Clear; a focus on understanding the aspects of national policy environments that facilitate private sector technology co-operation; and capacity building, for example, to help developing countries with project development process to meet lending criteria. The Special Climate Change Fund includes a provision for funding technology transfer. Intermediaries such as independent energy labs and foundations, such as the Energy Foundation<sup>28</sup>, have played an important role identifying appropriate technologies.

A Technology Needs Assessment (TNA) is a country-driven activity that identifies the mitigation and adaptation technology priorities. It involves different stakeholders in a consultative process to identify the barriers to technology transfer and measures to address these barriers through sectoral analyses. It also examines regulatory options, fiscal and financial incentives and capacity building. More than 20 countries<sup>29</sup> have carried out assessments, including least developed countries, economies in transition and small island states (see Box 23.2 below for an example). For mitigation, key technologies identified included renewable energy for small-scale applications, such as biomass stoves; combined heat and power; and energy efficient appliances and building technologies such as compact fluorescent light bulbs. For transport, traffic management and cleaner vehicles for public transport were most important. Institutional mechanisms and actions by intermediaries can help identify opportunities for private sector action.

The key barriers were identified as economic (including high upfront costs and incompatible prices, tariffs and subsidies), and lack of information about appropriate technology options. The Assessments have been followed up in various ways. Specific projects have been developed and presented to the GEF and to the UNFCCC workshop on innovative financing mechanisms. Some countries have used the results to make changes to their own development plans and enabling environments.

<sup>&</sup>lt;sup>27</sup>http://unfccc.int/resource/docs/2006/sbsta/eng/inf04.pdf#search=%22FCCC%2FSBSTA%2F2006%2FINF.4%22

 <sup>&</sup>lt;sup>28</sup> http://www.efchina.org/home.cfm
 <sup>29</sup> Synthesis Report on Technology Needs identified by Parties not included in Annex 1 to the Convention, SBSTA/2006/INF.1 available at http://ttclear.unfccc.int/ttclear/jsp/index.jsp.

#### Box 23.2 Ghana's Technology Needs Assessment

Ghana submitted its TNA to the UNFCCC in 2003<sup>30</sup>. The assessment received major funding from the UNDP/GEF and technical support from the National Renewable Energy Laboratory in the US with funds from the Climate Technology Initiative and the US Department of Energy highlighting the role of international support and intermediaries.

The goal of the TNA is to communicate Ghana's climate change technology requirements by identifying a portfolio of technology development and transfer programmes that have the potential to reduce greenhouse gas emissions and contribute to Ghana's sustainable development. The assessment applied selection criteria to establish top priority technologies:

- Industrial energy improvements -demand side management including boiler efficiency enhancement
- Methane gas capture from landfill sites
- Use of bio-fuels (jatropha)
- Energy efficient lighting using Compact Fluorescent Lamps (CFLs)

Since the assessment, CFL promotion policies – including changes to Ghana's import tariffs, installation task forces and sales through employers and retail outlets –, have led to a dramatic increase in adoption. This transformation in the lighting market has been sustainable and self-financing. An evaluation of the scheme shows it added US\$10 million<sup>31</sup> to the Ghana Economy. Prior to the CFL support programme, lighting represented a third of energy consumption, and use of lighting also coincided with the peak consumption placing pressure on peak capacity. CFL promotion has reduced electricity consumption by around 6%, reducing the risk of a power crisis and demand for new generation capacity, and reducing the impact on consumers of a doubling of electricity price following reforms.

#### In many cases intellectual property rights are not the key barrier to transfer of technology.

Within international debates on climate change there has been a particular focus on the role of intellectual property rights (IPR) as a barrier to the international diffusion of technologies. In principle, patents that protect IPR and reward the innovator are important as they provide an incentive to invest in developing new products. Weak IPR may deter domestic firms in developing countries from purchasing technologies as their competitors may be able to copy them without paying<sup>32</sup>. Companies with advanced technologies often cite insufficient IPR protection in developing countries as a barrier to technology transfer, and suggest stronger protection, for example by full implementation of the TRIPs<sup>33</sup> agreement, would help them deploy advanced technologies. Increasing the incentives for mitigation (for example by introducing a carbon price) increases the value of patents for low-carbon technologies and acts as a stimulus to investment in innovation in this area. The benefits of having an intellectual property (IP) regime do not imply that such rights should be increased without limit, especially if they reduce the beneficial effects of product market competition.

Patents can also be seen as creating a short-term monopoly and thus limiting efficient diffusion whilst the owner enjoys monopoly rents. From this point of view, patents on new products that could help developing countries to reduce their emissions or improve the resilience of their

<sup>&</sup>lt;sup>30</sup> For full report see <u>http://ttclear.unfccc.int/ttclear/jsp/index.jsp</u>.

<sup>&</sup>lt;sup>31</sup> Benefits based on net present value calculated using a 25% discount rate (lower rates increase benefits). See <u>http://www.oecd.org/dataoecd/37/53/34915266.ppt</u>.

<sup>&</sup>lt;sup>32</sup> Philibert and Podkanski, 2005.

<sup>&</sup>lt;sup>33</sup> The agreement on Trade Related Intellectual Property Rights (TRIPs) is an international treaty administered by the World Trade Organisation which sets down minimum standards for most forms of intellectual property regulation within all WTO member countries.

agriculture are inefficient – they make it more difficult to secure a global public good. IPR may have little impact on innovation and diffusion in countries without sufficient capacity to innovate, so could impose additional costs<sup>34</sup>.

Company surveys indicate that patenting is the most important means of IP protection in only a few industries, such as pharmaceuticals and scientific equipment. A majority of companies in other industries make use of alternative protection methods. In an OECD report on innovation in the business sector<sup>35</sup>, econometric estimates suggest that stronger IP protection has a substantial positive effect on patenting, but only a limited effect on R&D. Stronger patent regimes did help direct innovation towards patentable activities but such activities need not offer the greatest benefits for society as a whole. Other studies have found evidence that cross-country differences in patenting are positively related to cross-country differences in the strength of IP protection. However, others have suggested that the benefits of stronger IP protection are positive only when IP protection is initially weak. Most increases in patent claims in countries that have enhanced patent protection have been found to come from foreign residents, suggesting that strengthening patent protection, at least to some threshold level, can help to improve access to foreign ideas.<sup>36</sup> There is some evidence that a more robust IPR regime encourages transfer and that firms respond to changes in the stringency of IPR regimes. Different firms choose different modes of entry due to their relative sensitivity to protection. Firms with natural barriers to imitation tend to choose licensing, and vulnerable firms choose FDI, but stronger IPR may cause substitution between these modes. Not only is there an increase in FDI and licensing with stronger IPR, but also a change in the composition of technology transfer<sup>37</sup>. Another study<sup>38</sup> provides strong evidence that US multinationals respond to such changes in IPR regimes abroad by increasing technology transfers. The results of the study are however not sufficient to demonstrate that IPR reforms are welfare enhancing for the reforming countries.

In a series of case studies undertaken by the OECD, IPR appeared to constitute an obstacle to technology transfer<sup>39</sup>. Some of the case studies found that there are many environmental technologies available that are not protected by patents, so IPR were not relevant to much of the volume of clean technology transfer. They also indicated that even when clean technologies were under patent, these patents were not a major concern either to importers or exporters. In general, exporters were willing to accept the risk of patent infringements, as by the time a process had been copied, it will have been overtaken. Importers of patented technologies did not generally find royalty fees to be a major obstacle, and were more concerned about other costs, such as that of capital investments in new plants and machinery<sup>40</sup>.

IPR protection is just one issue in a complex process for technology transfer, and only a component of the cost of a technology and should not be overplayed. The level of tacit knowledge<sup>41</sup> not covered by the patent may prevent effective transfer rather than the IPR cost itself. Tacit knowledge ensures that transfer requires the co-operation of the IPR owner, and may mean that joint ventures and strategic programmes to enhance the capacity to manufacture and operate the equipment are the most effective means of accelerating the diffusion of key technologies.

There are also issues that arise in the case of advanced and dual use technologies such as nuclear power<sup>42</sup> and the advanced technology for gas turbines required in IGCC power stations. These are sensitive issues that require careful risk assessment, and can be resolved through

<sup>&</sup>lt;sup>34</sup><sub>25</sub> Falvey and Foster, 2006.

<sup>&</sup>lt;sup>35</sup> OECD, 2005, pp. 39-42.

<sup>&</sup>lt;sup>36</sup> Lerner, 2002.

<sup>&</sup>lt;sup>37</sup> Nicholson, 2003.

<sup>&</sup>lt;sup>38</sup> Branstetter et al, 2004.

<sup>&</sup>lt;sup>39</sup> OECD, 1992.

<sup>&</sup>lt;sup>40</sup> Less and McMillan, 2005, p. 24.

<sup>&</sup>lt;sup>41</sup> Tacit knowledge is defined as knowledge that is not covered by the patent but embedded in skills and know-how.

<sup>&</sup>lt;sup>42</sup> See, for example, the recent US-India agreement on the use of civilian nuclear technology.

## Part VI: International Collective Action

proactive bilateral and multilateral diplomacy. Box 23.3 explores the case for public ownership of IPR.

#### Box 23.3 Public ownership of IPR

In the pharmaceutical sector, production costs represent a small share of the price, so IPR provides an incentives during the costly research process. The demand for and impact of the drugs is predictable, so governments have a clearer understanding of the value of specific technologies, and have established channels to ensure that the drugs will reach those that need them. Public-private partnerships are useful in such settings, and may include:

- Purchasing commitments as an incentive for the development of new drugs<sup>43</sup>
- Voluntary buy-out of IPR for existing products, whereby governments agree a price with the IPR holder to buy all or limited rights to the IPR.
- Compulsory licensing approach whereby the government forces the holder of the IPR to grant use to the state or others. Usually, the holder does receive some royalties, either set by law or determined through some form of arbitration.

For key mitigation technologies, such as electricity generation, IPR generally represents a much smaller component of cost due to the scale of the capital investments and running costs. A broad range of technological solutions is also available, so Governments will have difficulty in picking appropriate technologies and lack the information to negotiate a suitable price. Also, the tacit knowledge associated with using these technologies and challenge of re-engineering advanced energy technologies requires continued co-operation with the owners of the technology. This makes them less suitable for public funding of IPR or compulsory partnership. These factors all make public-private partnerships in this area, such as buying IPR rights for established technologies, problematic.

The development of new technologies, particularly those with significant public funding, will be more conducive to public IPR ownership. As these technologies would be collaboratively developed, the IPR could potentially enter into joint ownership by the partners involved with the aim of making the IPR available as a free or low cost public good. Some areas of adaptation, where there is a strong public good element, may also provide good reason to extend existing efforts to overcome IPR barriers, for example to deal with effects on health from climate change such as malaria.

#### 23.5 International financial flows for energy efficient and low-carbon investment

Acting now, to ensure the current wave of investment in fast-growing economies incorporates energy efficient and low-carbon technology, will reduce the global cost of stabilising greenhouse gases in the atmosphere.

Private sector resources for energy sector investment far outweigh those available from governments and multilateral institutions, and public finance or loans can even be under-utilised in such countries. Middle-income countries, where the bulk of future GHG emissions growth is concentrated, have good access to capital from the private sector<sup>44</sup>. Public sector resources and flows of carbon finance provide an important lever to channel these larger flows of domestic and international private sector investment to energy efficient and low-carbon technologies.

<sup>&</sup>lt;sup>43</sup> Kremer and Glennerster, 2004.

<sup>&</sup>lt;sup>44</sup> Miller (2006) www.iddri.org/iddri/telecharge/climat/climat\_dev\_sept06/session\_33/miller\_finance.ppt.

# The Global Environment Facility has a strong track record in financing programmes for energy efficiency and renewable energy, but is small relative to the scale of the challenge.

The main funding framework in the application of established low-carbon energy technologies is the Global Environment Facility (GEF)<sup>45</sup>, working through its Implementing Agencies and with a range of multilateral and bilateral donors. Since its inception in 1991, the GEF has provided \$6.2 billion in grants and generated over \$20 billion in co-financing from other sources to support over 1,800 projects that produce global environmental benefits<sup>46</sup> in 140 developing countries and economies in transition<sup>47</sup>. The GEF has financed the diffusion of energy efficient and renewable energy technologies, supported by wider investment in demonstration projects, local capacity building and institutional development. Projects to raise efficiency in a number of areas including boilers, lighting, and biomass stoves have delivered significant energy savings and related reductions in greenhouse gas emissions.

The World Bank has recently suggested that the GEF could play an enhanced role in encouraging technological learning and bringing down the cost of the low-carbon technologies that are most relevant to developing country priorities. Any increase should seek to overcome existing implementation challenges<sup>48</sup>. Current funds are small relative to the scale of the challenge. The GEF would require up to a two to three fold increase in current financing in order to ensure sustained market penetration of energy efficiency and renewable energy technologies over the next ten years. Financing a strategic, global programme to support the reduction in costs of pre-commercial, low GHG emitting technologies such as IGCC with CCS, solar thermal, or fuel cells would require more than a ten-fold increase<sup>49</sup>. This would in turn require significant changes in the GEF's institutional arrangements<sup>50</sup>. Whether it is through GEF or other institutional mechanisms, an expansion in the scale of funding is required if the deployment of low-carbon technologies is to be supported, and strong legal and regulatory environments and local partnerships are important in determining success. International efforts to develop low-carbon technologies are discussed in Chapter 24.

#### Lending can play an important role in supporting energy efficiency.

Financial institutions have a unique opportunity to encourage their clients to seek advice on the energy efficiency of proposed investments. By building this advice into the planning and financing stage of major investment in upgrades or new infrastructure, transaction costs can be greatly reduced. The European Bank for Reconstruction and Development has developed an effective business model for this, as described in Box 23.4.

The US Department of Energy is supporting the development of an International Energy Efficiency Project Financing Protocol as a method to accelerate the transformation of clean energy financial practices. This would provide standard methodologies and good practice guidelines for commercial lenders, especially to reduce the transaction costs associated with relatively small projects<sup>51</sup>.

<sup>&</sup>lt;sup>45</sup> The Global Environment Facility (GEF) provides financial support through the World Bank, UNDP and UNEP to achieve the aims of the UN Framework Convention on Climate Change, Convention on Biological Diversity and the Stockholm Convention on Persistent Organic Pollutants.

<sup>&</sup>lt;sup>46</sup> Including benefits from reducing GHGs and other pollutants and increasing biodiversity.

<sup>&</sup>lt;sup>47</sup> The GEF enjoys a 4:1 leverage ratio of total project funding to its initial contributions.

 <sup>&</sup>lt;sup>48</sup>Miller (2006) <u>http://www.makemarketswork.com/client/makemarketswork/upload/Biography%20Miller.doc</u>.
 <sup>49</sup> World Bank, 2006b: 23.

<sup>&</sup>lt;sup>50</sup> World Bank, 2006b: 2 <sup>50</sup> World Bank, 2006b.

<sup>&</sup>lt;sup>51</sup> See <u>http://www.evo-world.org/index.php?option=com\_content&task=view&id=60&Itemid=148</u>.

#### Box 23.4 Lending for energy efficiency: the EBRD model

The European Bank for Reconstruction and Development has developed a successful business model to raise energy efficiency through financing industrial, SME, municipal infrastructure and power sector projects in transition economies. A dedicated energy efficiency team, operating at the core of the organisation, screens every new project proposal to identify potential energy efficiency financing opportunities. Comprehensive energy audits are provided to define the energy efficiency potential of a project and its financial return at the most relevant stage in the project lifecycle.

The EBRD is setting financial intermediation facilities across its regions of operations with local commercial banks to support energy efficiency investments in SMEs. Technical assistance is provided for market studies to assess the size, opportunities and constraints for the financing of SME energy efficiency projects and for project preparation and implementation support. The EBRD has signed energy efficiency credit lines with 11 banks in three countries targeting industrial SMEs, small renewable energy projects and the residential sector

In addition, the EBRD has financed 35 industrial energy efficiency projects between 2002 and 2005 with €276 million of EBRD investment in energy efficiency components within a total project value of €1.45 billion. This has contributed to energy savings over 600,000 toe/year and to an estimated annual CO2 reduction of 2.5 million tons. The Bank has financed 11 (largely municipally owned) district heating projects since 2001 with a total Bank investment of €265 million resulting in significant energy savings. It has also financed a portfolio of projects to improve the energy-efficiency of public transport vehicles and traffic management systems.

With the launch of its Sustainable Energy Initiative and the Multilateral Carbon Credit Fund in 2006, combined with the full integration of its energy efficiency activity across banking operations, the EBRD aims to step up its climate change mitigation investment to  $\leq 1.5$  billion during for the next three years<sup>52</sup>.

# The Clean Development Mechanism provides an important channel for private sector participation in financing low-carbon investments in developing countries.

Under the UNFCCC and Kyoto Protocol, developing countries took on an unquantified responsibility to participate in action to limit the risks of climate change, in the context of their own priorities for economic and social development and poverty reduction. The Kyoto Protocol created a project-based mechanism – the Clean Development Mechanism (CDM) – to allow rich countries to use credits from investment in emissions reductions in poor countries to offset against their own emission reduction commitments<sup>53</sup>.

The CDM has played an important role in building co-operation between the developed and developing parties to Kyoto, and it has helped to strengthen understanding of the main opportunities for abatement. It has also stimulated a strong private sector interest in climate change co-operation. Implementation has involved significant efforts at capacity building and project identification, both by bilateral government programmes<sup>54</sup> and the World Bank's Prototype Carbon Fund (PCF). A wide range of methods have been developed for crediting emissions reductions, ranging from industrial gases through energy efficiency to renewable energy projects.

<sup>&</sup>lt;sup>52</sup> See <u>http://www.ebrd.com/new/pressrel/2006/54may19.htm</u>.

 $<sup>^{53}</sup>$  See Grubb (1999) for a general introduction to the CDM.

<sup>&</sup>lt;sup>54</sup> Such as Certified Emission Reduction Procurement Tender (CERUPT), a programme set up by the Netherlands to purchase greenhouse gas reductions through the CDM.

The CDM in its current form is making only a small difference to investment in long-lived energy and transport infrastructure. Its role is limited by factors such as transaction costs, policy uncertainty, technology risk and other barriers.

While a substantial international flow of funds is being generated through CDM<sup>55</sup>, it falls significantly short of the scale and nature of incentives required to reduce future emissions in developing countries.

Around 35% of CDM credits in the current pipeline<sup>56</sup> come from 15 projects for industrial gases. Such projects are attractive because industrial gases have a very high global warming potential and thus generate a very large volume of emissions reductions compared to, for example, renewable energy projects<sup>57</sup>. There are still relatively few projects in many sectors that are important for the long-term reduction of GHG emissions. There has also been limited use of the CDM in the poorest countries, raising concerns about distributional equity of the CDM, and the appropriate mechanisms to tackle low-carbon infrastructure to support wider access to energy for poor people. There are a number of related reasons for these trends.

- The CDM provides funding on a project-by-project basis to offset against absolute reductions that would otherwise have been made by countries with commitments to reduce emissions under the Kyoto Protocol. For this reason, there are procedures involved in demonstrating additionality<sup>58</sup> on a case-by-case basis, which leads to high transaction costs.
- It has proved difficult, for example, to establish methodologies for energy efficiency in sectors dominated by small and medium-sized enterprises and for transport infrastructure and demand management<sup>59</sup>, which may be more relevant to poorer countries.
- The CDM provides a funding stream on the basis of the carbon price, but does not necessarily cover the learning costs associated with the higher risks of using new technologies including advanced renewable energy technologies.
- Projects with longer payback periods may be affected by other capital market failures: where the benefits of long-term energy savings that occur beyond the standard pay-back period used in investment appraisal or are very heavily discounted both for time and uncertainty. This does not only happen with large projects for example, this affects the uptake of small-scale solar technologies<sup>60</sup>.

There are several proposals to streamline the CDM in its current form, including those described in Box 23.5 below.

<sup>&</sup>lt;sup>55</sup> Estimates as at October 2006 suggest that there are approximately 1.4billion CERs expected from projects up to 2012, valued at around \$14billion (assuming a \$10 price).

<sup>&</sup>lt;sup>56</sup> As at October 2006.

<sup>&</sup>lt;sup>57</sup> REIL, 2006: 9.

<sup>&</sup>lt;sup>58</sup>Additionality is defined in the Marrakech accords: "A CDM project is additional if anthropogenic emissions of greenhouse gases by sources are reduced below those that would have occurred in the absence of the registered CDM project activity", This involves some difficulties in interpretation in practice.
<sup>59</sup> Browne *et al*, 2004.

<sup>&</sup>lt;sup>60</sup> Philibert, 2006.

#### Box 23.5 Proposals to streamline the CDM in its current form

<u>Programmatic CDM</u> was approved at the UNFCCC COP/MOP1 at Montreal in December 2005. It allows for specific programmes taking place in the context of national/regional policies to be credited. It can build upon national policies deployed by national or sub-national bodies to tackle both their own development objectives as well as reduce GHG emissions. Its main aim is to produce larger CDM projects with lower transaction costs. A programmatic approach to CDM can do so by aggregating smaller projects within a programme, for example incorporating reductions from households, small enterprises, rural electrification and transportation. These sectors cannot be tackled on an individual basis but can be tackled through an intentional government-led programme to facilitate reductions. Variants still being developed could boost incentives for developing countries to initiate such programmes.

<u>Technology CDM</u> would involve moving away from verification of project-specific information under the current CDM, towards a more principled or standardised approach to selection of eligible technologies and relevant baselines using technology standards. One variant of this approach is already possible under existing CDM rules, but is costly and complicated due to the need to determine appropriate technological benchmarks. A more streamlined approach, including prior crediting on the basis of an index of approved technologies, would enhance the attractiveness of the mechanism to investors, but at the cost of some environmental certainty – particularly if emissions reduction is about management performance as well as technology. Discounting or capping credits for these "wholesale" purchases might handle some of these concerns. This would require significant reform to the CDM modalities and procedures.

# The CDM plays a valuable role, but it has important limitations as a model for international co-operation in the longer term.

The CDM is explicitly designed to provide offsets to enable developed countries to meet their commitments more cheaply, while allowing developing countries to participate in carbon reduction and gain co-benefits from technology transfer. At the same time it allows the leveraging of investment in projects that meet local priorities for sustainable development. However, it does not represent additional net emissions reductions over and above those required by developed country limits. Given the relative growth of emissions in <u>both</u> developed and developing countries, and the scale of the challenge represented by climate change, this approach can be seen as an important building block along the way to arrangements that support reductions on a much greater scale, rather than as the final shape of long-term structures for co-operation.

In particular, project-based carbon finance does not internalise the cost of the greenhouse gas externality for firms and consumers in the host country or for goods exported from the country. Project-based carbon finance acts as a form of subsidy; it reduces the emissions from a particular project, but it does not affect the demand for high carbon goods and services across the economy as a whole, so the overall level of emissions can remain high or increase. It also creates issues of moral hazard and gaming, where there are incentives to manipulate the system to increase the rewards received (or reduce the costs paid). For example, in the case of low-carbon investment, the implementation of second-best emissions reductions policies (such as increasing renewables within a subsidised power sector) may raise the costs of implementing first-best policies (such as removing subsidies). Both policies are important to implement in the long-term.

Improvements can also be made to carbon finance to raise the scope for emissions reductions programmes in the transport and buildings sectors. For example, complex decisions to channel resources to land-use planning, urban development, public transport and bicycle and pedestrian infrastructure are most important for sustainable transport use, as it is difficult to amend this infrastructure once in place. In many cases, this may suggest the use of non-uniform approaches

in these sectors, including pilot approaches to carbon finance as well as direct funding - for example through bilateral assistance and GEF funds<sup>61</sup>.

#### The transformation of carbon finance flows between developed and developing countries is required to support cost-effective reductions through policy and structural reform in developing countries. This, in turn, is likely to widen the scope of carbon finance to more regions and sectors and reduce global costs of mitigation.

Section 23.2 has demonstrated that large-scale flows are required to support the transition to a low carbon economy in developing countries. We provided illustrative calculations in Chapter 21 to demonstrate that large flows of carbon finance - up to around \$40 billion a year - would be generated if developed countries were to take responsibility for significant emissions reductions to 2050 on 1990 levels, and if they were to meet a proportion of those through financing action in developing countries<sup>62</sup>. To reach long-term international goals, it would remain important for developing countries to take on their own commitments in suitable forms and with appropriate support. Investment flows could be directed to helping generate emissions reductions, for example, by financing the kinds of reforms suggested in Section 23.3. But this would also require a transformation of flows of carbon finance such as currently generated through the CDM.

The most cost-effective, large-scale emissions reductions are likely to be linked to strategic programmes, for example in supporting integrated programmes for urban transport and development, or in tackling a wholesale transition to lower carbon power generation including the retrofit of inefficient plants and the systematic use of carbon capture and storage. Programmes on this scale can take place only in the context of structural reforms and development policies implemented by national or regional governments. Investment in CDM projects tends to be directed towards countries where there is a strong enabling environment for private sector investment (for example, economic and political stability, liberalised markets, strong legal structures), and countries that have built up national capacity for using this source of funding This provides strong incentives for countries to develop such environments.

Useful lessons for broadening the scope of the CDM can be learnt from the proposal to use funds from intergovernmental emissions trading for programmes to reduce emissions in central Europe. Romania, Bulgaria and Hungary, for example, have all indicated a willingness to earmark funds from sales of their surplus allowances under the Kyoto first commitment period to emission reduction efforts, for example through programmes of building renovation. The countries would play the major role in identifying opportunities for these programmes and directing funds towards priority areas. The OECD/IEA and World Bank have examined these 'Green Investment Schemes'.64

#### Action at scale requires appropriate incentives across the economy. This implies moving carbon finance mechanisms closer to full emissions trading or to programmes that in other ways support the transition to carbon pricing in developing countries.

Carbon finance mechanisms could evolve to support the transition to full emissions trading in several ways or stages. One option is to design a policy-based CDM that would provide credits directly to developing country governments that introduce a policy relating to emissions reductions<sup>65</sup>. This approach could be used to provide incentives for emissions reductions in sectors that, for example, may not be immediately suited either to project-based CDM or to emissions trading, but where the early implementation of relevant policies could lead to long term emissions reductions. The policy reform could be credited using an estimate based on factors

<sup>&</sup>lt;sup>61</sup> Browne *et al,* 2004.

<sup>&</sup>lt;sup>62</sup> Our methodology is described in Chapter 21.

<sup>&</sup>lt;sup>63</sup> Fankhauser and Lavric, 2003.

 <sup>&</sup>lt;sup>64</sup>Blyth and Baron, 2003 and World Bank, 2004.
 <sup>65</sup> This proposal is in early stages. It was not approved following initial discussion at the UNFCCC COP/MOP in Montreal in December 2005.

including volume of emissions sources affected, price elasticities and so on – for example to determine the impact of removing a subsidy. Where credits are granted without project-level monitoring and verification procedures, techniques including discounting, taxing or phasing of credits could be used to recognise uncertainty about final outcomes.

One challenge of policy-based approaches is that credits are likely to flow to the government while the costs of complying with the policy will fall on the private sector<sup>66</sup>. The design of policy-based schemes must therefore incorporate incentives for their implementation by the private sector. For example, revenues from credits could be used to compensate owners of inefficient facilities that would be closed down as part of an industrial restructuring policy, or could be used to encourage property developers and energy suppliers to introduce energy efficient lighting technologies or smart metering in new buildings.

Some sectoral crediting mechanisms and 'no-lose' commitments described in Chapter 22 would also move carbon finance in this direction. These approaches all require preparatory work, particularly regarding systems for data reporting and monitoring, and capacity building to enable firms to participate in the schemes. Some countries are already engaged in policies that would make it much easier to move in these directions; for example, China's programme to reduce energy use by its 1000 largest enterprises, described in Box 23.6. A number of international initiatives will also provide information to lay foundations for these approaches. For example, the IEA and World Bank have also announced co-operation to develop sector-specific benchmarks for energy efficiency for Brazil, China, India, Mexico and South Africa, as part of the Energy Investment Framework, to be discussed in Section 23.6<sup>67</sup>.

## Box 23.6 China's 1000 Enterprises Program

Industry accounts for approximately two thirds of total energy use in China. Improving industrial energy efficiency, in sectors such as iron and steel, is critical to delivering China's 11th five-Year Plan goal to reduce its energy use per unit of GDP by 20% between 2006 and 2010.

In March 2006, the Chinese government announced a program to manage and improve energy use among just over 1000 major energy consuming industrial firms and utilities that reportedly account for 47% of total industrial energy use. The program aims to save 70 Mtoe cumulatively over five years. This represents a major contribution towards the target of reducing overall energy intensity by 20% (which implies a reduction of approximately 170 Mtoe).

Under the scheme, each enterprise will have its energy use monitored and benchmarked against national and international market participants. Each will agree plans to deliver targets on the energy intensity of its outputs (such as average energy consumption per production unit). Those that meet or exceed their targets receive positive incentives, such as faster management promotion, while those that fail to deliver are publicly criticised as energy wasters.

China received assistance from the Energy Foundation to design the programme and seconded a member of staff from DEFRA for a year (partially sponsored by REEEP). Collaboration between the IEA and the Chinese administration may also assist delivery of the scheme, for example in developing indicators or statistics as part of the sector benchmarking process.

# Long-term goals and early signals to provide continuity of carbon finance after 2012 are essential to underpin emissions reduction policies in developing countries.

Debate on the future of the CDM is an important element of the international negotiations for cooperation on climate change beyond 2012. There is increasing interest, from governments and

<sup>&</sup>lt;sup>66</sup> Michaelowa, 2005.

<sup>&</sup>lt;sup>67</sup> World Bank, 2006a.

emissions trading schemes established inside and outside the Kyoto Protocol, in purchasing project-based credits from developing countries.

In the long-term, deep global reductions in GHG emissions will require that all countries with significant requirements for energy incorporate the externalities of using carbon into the structure of incentives in their own economies. This could take the form of full participation in international emissions trading, or could be achieved by a combination of domestic tax and regulation.

Long-term goals to underpin these developments are crucial. Ongoing research suggests that a lack of long-term goals and domestic policy frameworks could prevent carbon finance from facilitating the transition to a low-carbon future<sup>68</sup>. Therefore, early signals about the acceptability of particular types of credits from developing countries after 2012 in trading schemes worldwide could help to extend the role of carbon finance in advance of agreement on the final form of future mechanisms. This could include signals about the potential to reduce or remove the current restrictions in the EU ETS on the volume of project credits that can be used, and signals about the types of large-scale programmes that could become eligible for accelerated recognition. For example, the EU is examining changes to the ETS monitoring and verification methodology to incorporate carbon capture and storage, but a signal on whether and how CCS may be eligible for crediting under CDM could provide important incentives.

#### 23.6 Developing an integrated approach to enhance investment in developing countries

The moves towards strong national goals, aspirations and policies described in Section 23.3 could provide a platform for enhanced co-operation based on international flows of carbon finance, public and private investment, risk guarantees and other instruments. And, as described in Sections 23.4 and 23.5, these flows can themselves be used to support the introduction of further domestic policies including energy market reforms and the use of new technologies. Therefore, channelling investment in developing countries towards energy efficient and low-carbon options requires an integrated approach.

The International Financial Institutions (IFIs) have an important role to play in accelerating this process. They work with national governments, providing technical assistance to set policy and institutional frameworks to create the right incentives in relevant sectors. They can help overcome capital market failures that lead to underinvestment in energy efficiency, and work with the private sector to increase the scale of low-carbon investment. Climate change is now a significant issue for economic growth and development and should be considered within country assistance strategies. The World Bank and Regional Development Banks (RDBs) are developing Clean Energy Investment Frameworks. The RDBs are working on specific initiatives or approaches to mitigation and adaptation that are likely to have resonance within their respective regions. These are described in Box 23.7.

These frameworks also provide the opportunity for IFIs to help facilitate the development of largescale pilot programmes, for example to explore how the broadening of carbon finance or limited participation in emissions trading could be implemented in practice. This would require early agreement between developing countries willing to explore new approaches and developed countries with emissions trading schemes or other mechanisms to purchase credits that would be generated.

<sup>68</sup> Garibaldi, 2006.

#### Box 23.7 The Clean Energy Investment Framework

At the G8 Summit in Gleneagles in 2005, the World Bank and the Regional Development Banks were asked to work with all their stakeholders to develop frameworks for investment in clean energy.

The approach presented by the World Bank at its Annual Meetings in September 2006 has three pillars: energy for development and access for the poor; transition to a low-carbon economy; and adaptation. The first two pillars of the framework focus on improving the coordination and coherence of existing sources of energy investment and risk management instruments from domestic and international capital markets as well as from the multilateral institutions. The framework will also combine financial and technical assistance to support developing countries on policy reform or sectoral initiatives, and help countries develop policies and enabling environments that are conducive to private sector investment.

Financing under the EIF is expected to include projects that accelerate the take up of technologies that enable more efficient and cleaner energy production and use, including the deployment of advanced super-critical coal-burning technologies in power stations and the introduction of more efficient operating practices and grid management and audits of energy-users to improve efficiency. The World Bank is examining vehicles for doubling concessional support to \$4 billion per year in order to improve energy access for poor people. The Bank is also looking at how to increase the efficacy of its instruments and procedures (especially under its proposed Middle Income Strategy), as well as proposals to develop new instruments.

The EBRD has defined and is currently implementing the Sustainable Energy Initiative aimed at scaling up and accelerating the pace of investment in climate change mitigation projects in Central and Eastern Europe. Key target sectors include industry (both large corporates and SMEs), the power sector (including renewable energy) and the municipal infrastructure sector (including district heating, urban transport and solid waste).

The Asian Development Bank is focusing on both energy efficiency and transportation issues, and including additional carbon finance and adaptation components. Transportation is one of the largest causes of increased GHG emissions in Asia. The Inter American Development Bank is also developing a framework with four components: energy efficiency, renewable energy sources, energy, biofuels, and adaptation. It also considers the development of carbon finance.

# Combining carbon finance with public and private investment flows, risk guarantees and other financial instruments can support the deployment of emerging technologies.

Commercialising emerging technologies requires risk capital that is often unavailable in developing countries. Carbon finance alone may not be sufficient to fund incremental costs, and other types of support may be needed to make a project viable. Emerging technologies are perceived as higher risk and are thus less likely to attract domestic private investment or to receive export guarantees. There are significant opportunities for the IFIs to play a role in improving the pipeline of 'bankable' low-carbon projects that have risk profiles and business plans suitable for attracting private sector support, including through the use of public funding to improve project identification and the preparation of investment proposals. The use of financial and risk management instruments can reduce transaction costs, increase transparency and competitiveness of loan pricing, and share country and project risk.

Investment in the most advanced technologies may require a different approach. The IFIs are normally constrained by their procurement rules to purchase standard technologies rather than advanced technologies in their mainstream investment programmes. Initially, investors and managers in developing countries may require assistance including information and capacity building to use such technologies.

Public-private financing initiatives also have a role to play in reducing market place risks. The Johannesburg Renewable Energy Coalition (JREC) is made up of governments who have decided to co-operate actively on the promotion of renewable energy sources on the basis of concrete, ambitious and agreed objectives. The JREC Patient Capital Initiative<sup>69</sup> aims to develop an innovative public-private investment mechanism that creates and delivers risk capital to renewable energy project developers and entrepreneurs at affordable conditions. As part of this programme the European Commission is sponsoring the development of an innovative publicprivate financing mechanisms. The European Commission proposed Global Energy Efficiency and Renewable Energy Fund<sup>70</sup> in October 2006. It aims to contribute €80million over the next year, which, in addition to €20 million from other public and private sources, is expected to contribute to the financing of projects up to the value of €1 billion. It will lead to the creation of sub-finds that are tailored to developing countries and economies in transition in each region of the world, improving the access to clean, secure and affordable energy.

#### 23.7 Enhancing trade in low-carbon goods and services

#### The incorporation of environmental benefits within the international trade regime could support some aspects of mitigation.

Co-operation within the international trade regime to account for the environmental benefits of traded goods can influence the extent to which mitigation is possible<sup>71</sup>. In a globalised, interdependent economy, the goods and services for effective mitigation and adaptation for climate change will often cross borders. Over and above the merits of wider liberalisation, there is a clear case for lowering tariffs on these goods. Increased trade allows effective and efficient mitigation or adaptation to climate change, and larger markets for these goods, allowing returns to scale and progression along learning curves and a contribution to global public goods. Reduced tariffs encouraged the adoption of energy efficient lighting in Ghana (see Box 23.2) and could help the development and dissemination of other technologies such as solar thermal technologies<sup>72</sup>. The reduction of subsidies for oil, coal and gas could also remove barriers to clean energy.

As part of the Doha Development round, which began in 2001, Ministers agreed to examine the reduction or, as appropriate, elimination of tariff, and non-tariff barriers to environmental goods and services. It would be important to establish broad principles over which goods should qualify taking into account climate change and other environmental effects. REIL (2006) suggest that in negotiations countries could identify a set of "positive green box" subsidies for clean energy that they would not challenge because of their positive environmental effects.

#### 23.8 Conclusions

Many developing countries are already making efforts that will reduce their greenhouse-gas emissions in the long-term for many reasons, including local co-benefits. However, the challenge of building up and transforming institutions and mechanisms to handle large-scale low-carbon investment flows and to facilitate the diffusion of low-carbon technologies is now urgent. Longterm goals and supportive national policy environments will support the scaling up of these activities.

<sup>69</sup> http://ec.europa.eu/environment/jrec/pdf/pci\_summary\_brochure\_final.pdf

<sup>&</sup>lt;sup>70</sup>http://europa.eu/rapid/pressReleasesAction.do?reference=IP/06/1329&format=HTML&aged=0&language=EN&guiLangu age=en <sup>71</sup> Border tax adjustments are discussed in Chapter 22.

<sup>&</sup>lt;sup>72</sup> Philibert (2006b).

Actions outlined in each section of this chapter will complement actions taken elsewhere. Encouraging technology transfer and improving the enabling environment for investment will diminish the scale of the challenge for IFIs and carbon markets. Similarly increasing the scale of finance in low-carbon markets will encourage technology transfer and improve the environment for private sector investment. These will also build on the national actions outlined in Part IV of this report.

Developing countries have a significant opportunity to work with the International Financial Institutions and with regions and countries that are willing to engage in emissions trading, to create large-scale programmes that will act as pilot schemes for new approaches and provide experience for negotiators to draw on for the future.

#### References

Acquatella, J. and A. Barcenas. (2005) (eds): Política fiscal y medio ambiente: Bases para una agenda común. Santiago: Comision Economica para America Latina.

Blyth, W. and R. Baron. (2003): 'Green investment schemes: options and issues. OECD/IEA Information Paper for the Annex I Expert Group on the UNFCCC, Paris: OECD.

Branstetter, L. G., R. Fisman, and C.F. Foley (2004): 'Do stronger intellectual property rights increase international technology transfer? Empirical evidence from US firm-level panel data', available from <u>www.papers.ssrn/com</u>

Browne, J., E. Sanhueza and S. Winkleman (2004). 'Getting on track: finding a path for transportation in the CDM', International Institute for Sustainable Development, Manitoba: Canada. Available at: <u>http://www.iisd.org/climate/global/ctp.asp</u>.

Buckley, P.J., J. Clegg, and C. Wang (2006): 'Inward FDI and host country productivity: evidence from China's electronics industry', Transnational Corporations/UNCTAD. vol. 15, available from <a href="http://www.unctad.org/en/docs/iteiit20061a2">http://www.unctad.org/en/docs/iteiit20061a2</a> en.pdf

Center for Clean Air Policy (2006): 'Barriers to increasing clean energy investment and consumption in Latin America and the Carribean'. Paper prepared for the Inter-American Devlopment Bank.

China Statistical Yearbook (2005).

Chinese Academy of Social Sciences (2006): 'Understanding China's energy policy', Report commissioned by the Stern Review, available from http://www.hm-treasury.gov.uk/media/5FB/FE/Climate Change CASS final report.pdf

Falvey, R. and N. Foster (2006): 'the role of intellectual property rights in technology transfer and economic growth: theory and evidence', Washington, DC: United Nations Industrial Development Organization available from http://exchange.unido.org/upload/3361\_05-91453\_e-book.pdf

Fankhauser, S. and L. Lavric (2003): 'The investment climate for climate investment: joint implementation in transition countries'. Climate Policy, **3**: 417, 434

Garibaldi, J.A. (2006): 'A programmatic environment for resilient, low carbon economies', Presentation at Joint UK – Japan Research Meeting for Low Carbon Society. http://2050.nies.go.jp/200606workshop/presentations/4-2Garibaldi.pdf

Graham, E. M. and E. Wada (2001): 'Foreign direct investment in China: effects on growth and economic performance', IIE Working Paper Series, WP01-3, Washington, DC: Institute for International Economics, available from http://www.iie.com/publications/wp/01-3.pdf

Grubb, M. (1999): 'The Kyoto Protocol: a guide and assessment'. London: Earthscan.

International Energy Agency (2005): 'World Energy Outlook 2005', Paris: OECD/IEA.

International Energy Agency (in press): 'World Energy Outlook 2006', Paris: OECD/IEA.

International Energy Agency (2006): 'Energy Technology Perspectives - Scenarios & Strategies to 2050', Paris: OECD/IEA.

Intergovernmental Panel on Climate Change (2000): Methodological and technological issues in technology transfer: a special report of the IPCC Working Group III. Cambridge: Cambridge University Press, available from

http://www.grida.no/climate/ipcc/tectran/

Kathuria (2002): 'Technology transfer for GHG reduction: A framework with application to India'. Technological Forecasting and Social Change, **69**, pp. 405-430

Kremer, M. and R. Glennerster (2004): 'Strong Medicine: Creating Incentives for Pharmaceutical Research on Neglected Diseases', Princeton: Princeton University Press.

Lerner, J. (2002): '150 Years of Patent Protection', American Economic Review Papers and Proceedings, **92**: 221-225

Less, T.C. and S. McMillan (2005): 'Achieving the successful transfer of environmentally sound technologies: trade-related aspects', OECD Trade and Environment Working Paper No. 2, Paris: OECD, available from <a href="https://www.oecd.org/dataoecd/44/20/35837552.pdf">https://www.oecd.org/dataoecd/44/20/35837552.pdf</a>

Michaelowa, A. (2005): 'Climate Policy CDM: current status and possibilities for reform'. Paper No. 3, HWWI Research Programme on International Climate Policy.

Michelowa, A & K Michelowa (2005): 'Climate or development: Is ODA diverted from its original purpose?', Hamburg Institute of International Economics (HWWI) research paper no. 2, available from <a href="http://www.hm-treasury.gov.uk/media/071/4E/HWWIRP02.pdf">http://www.hm-treasury.gov.uk/media/071/4E/HWWIRP02.pdf</a>

Nicholson, M.W. (2003): Intellectual property rights, internalization and technology transfer', FTC Bureau of Economics Working Paper No. 250, available from www.ftc.gov/be/workpapers/wp250.pdf

OECD (1992): Trade issues in the transfer of clean technologies, Paris: OECD.

OECD (2000): 'Main determinants and impacts of foreign direct investment in China's economy', Working papers on international investment 2000/4 , Paris: OECD, available from <a href="http://www.oecd.org/dataoecd/57/23/1922648.pdf">http://www.oecd.org/dataoecd/57/23/1922648.pdf</a>

OECD (2005): Innovation in the business sector working paper 459 pages 39-42, available from <a href="http://www.olis.oecd.org/olis/2005doc.nsf/43bb6130e5e86e5fc12569fa005d004c/5d1216660b7d8">http://www.olis.oecd.org/olis/2005doc.nsf/43bb6130e5e86e5fc12569fa005d004c/5d1216660b7d8</a> <a href="http://www.olis.oecd.org/olis/2005doc.nsf/43bb6130e5e86e5fc12569fa005d004c/5d1216660b7d8">http://www.olis.oecd.org/olis/2005doc.nsf/43bb6130e5e86e5fc12569fa005d004c/5d1216660b7d8</a> <a href="http://www.olis.oecd.org/olis/2005doc.nsf/43bb6130e5e86e5fc12569fa005d004c/5d1216660b7d8">http://www.olis.oecd.org/olis/2005doc.nsf/43bb6130e5e86e5fc12569fa005d004c/5d1216660b7d8</a> <a href="http://www.olis.oecd.org/olis/2005doc.nsf/43bb6130e5e86e5fc12569fa005d004c/5d1216660b7d8">http://www.olis.oecd.org/olis/2005doc.nsf/43bb6130e5e86e5fc12569fa005d004c/5d1216660b7d8</a> <a href="http://www.olis.oecd.org/olis/2005doc.nsf/43bb6130e5e86e5fc12569fa005d004c/5d1216660b7d8">http://www.olis.oecd.org/olis/2005doc.nsf/43bb6130e5e86e5fc12569fa005d004c/5d1216660b7d8</a>

Philibert, C. and Podkanski, J. (2005): 'International energy technology collaboration and climate change mitigation.' OECD/IEA Information Paper for the Annex I Expert Group on the UNFCCC, Paris: OECD.

Philibert, C. (in press): 'Barriers to the diffusion of solar thermal technologies'. OECD/IEA Information Paper for the Annex I Expert Group on the UNFCCC, Paris: OECD.

Renewable Energy Policy Network (REN21) (2005): 'Renewables 2005 Global Status Report'. Washington, DC: Worldwatch, available from http://www.ren21.net/globalstatusreport/RE2005 Global Status Report.pdf

REN21 Renewable Energy Policy Network (REN21) (2006): 'Renewables Global Status Report: 2006 update', Washington, DC: Worldwatch, available from <a href="http://www.ren21.net/globalstatusreport/download/RE\_GSR\_2006\_Update.pdf">http://www.ren21.net/globalstatusreport/download/RE\_GSR\_2006\_Update.pdf</a>

## **Part VI: International Collective Action**

REN21 Renewable Energy and International Law Project, (2005): 'Post hearing submission to the International Trade Commission: World Trade Law and Renewable Energy: The case of non-tariff measures', available from

http://www.reeep.org/media/downloadable\_documents/c/0/REIL%20WTO%20paper%20-%20April%202006.pdf

Renewable Energy and International Law Project, (2006): 'The Clean Development Mechanism: Special Considerations for Renewable Energy Projects', available from <a href="http://www.yale.edu/envirocenter/renewableenergy/REIL\_CDM">http://www.yale.edu/envirocenter/renewableenergy/REIL\_CDM</a> paper.pdf

Saggi, K. (2000): 'Trade, foreign direct investment, and international technology transfer: a survey', Policy Research Working Paper Series 2349, Washington, DC: The World Bank, available from

http://www-

wds.worldbank.org/servlet/WDSContentServer/WDSP/IB/2000/06/17/000094946\_000617060809 72/Rendered/PDF/multi\_page.pdf

Science and Technology Policy Research (SPRU) and Institute of Development Studies (IDS) (University of Sussex) and The Energy and Resources Institute (TERI) (India), (in press): 'UK-India collaboration to identify the barriers to the transfer of low-carbon energy technology, UK and India Governments'.

United Nations Environment Programme (2001): 'Managing Technological Change: An explanatory summary of the IPCC Working Group III Special Report Methodological and Technological Issues in Technology Transfer, Division of Technology, Industry and Economics', Paris: UNEP, available from

http://www.uneptie.org/energy/publications/pdfs/mantechchange\_en.pdf

Watson, J. and Liu Xue (2002): 'Cleaner coal technology transfer: obstacles, opportunities and strategies for China' in D Runnalls et al (eds.) Trade and Sustainability: Challenges and Opportunities for China as a WTO Member Winnipeg: IISD, available from <a href="http://www.iisd.org/pdf/2002/cciced\_trade\_sus.pdf">http://www.iisd.org/pdf/2002/cciced\_trade\_sus.pdf</a>

World Bank. (2004): Options for designing a green investment scheme for Bulgaria. Report no. 29998.

World Bank. (2006a): 'An Investment Framework for clean energy and development: A progress report, Background Paper for the Development Committee Meeting, April 5<sup>th</sup> 2006, Washington, DC: World Bank.

World Bank. (2006b): An Investment Framework for clean energy and development: A progress report, Background Paper for the Development Committee Meeting, September 18<sup>th</sup> 2006, Washington, DC: World Bank.

## 24 Promoting Effective International Technology Co-operation

## **Key Messages**

The private sector is the major driver of innovation and the diffusion of technologies around the world. But governments can help to promote international collaboration to overcome barriers to technology development. Technology co-operation enables the sharing of risks, rewards and progress of technology development and enables co-ordination of priorities.

Mutual recognition of the value contributed by country's investments in new technologies and innovation could usefully be built into international commitments.

**International R&D co-operation can take many forms.** Coherent, urgent and broadly based action requires international understanding and co-operation, embodied in a range of formal multilateral agreements and informal arrangements. Co-operation can focus on:

- Sharing knowledge and information, including between developed and developing countries
- Co-ordinating R&D priorities in different national programmes
- Pooling risk and reward for major investments in R&D, including demonstration projects

A global portfolio that emerges from individual national R&D priorities and deployment support may not be sufficiently diverse, and is likely to place too little weight on some technologies with global potential, such as biomass. International discussion and coordination of priorities for investment in R&D and early stage deployment could play an important role in developing a broadly-based portfolio of cost-effective abatement options.

A small number of technologies, including solar PV, CCS, bio-energy and hydrogen have been identified in international assessments as having significant global potential. **Dedicated international programmes could play a role in accelerating R&D in these areas.** 

Both informal and formal co-ordination of deployment support can boost cost reductions by increasing the scale of new markets across borders. Transparency and information sharing have supported informal co-operation on renewable energy. Tradable deployment instruments could increase the effectiveness of support and allow greater co-ordination across borders. There is a strong case for greater international co-ordination of programmes to demonstrate carbon capture and storage technologies, and for international agreement on deployment.

International co-ordination of regulations and product standards can be a powerful way to encourage greater energy efficiency. It can raise their cost effectiveness, strengthen the incentives to innovate, improve transparency, and promote international trade.

### 24.1 Introduction

Co-operation to accelerate the development and diffusion of low-carbon technologies is likely to reduce the cost of achieving overall emission and stabilisation objectives. The benefits of developing cost-effective low-carbon technologies will be global but most costs will be incurred locally, including a significant proportion by the private sector.

# This suggests that a combination of international and public-private co-operation may be required to increase the scale and effectiveness of investment in $R\&D^1$ as outlined in Chapter 16.

An international approach to developing technologies can contribute to building trust and raising the overall ambition of action to tackle climate change. At the 2005 Gleneagles summit G8 leaders recognised the need for greater international co-operation and co-ordination of research and development of energy technologies<sup>2</sup>. At the same time, the Heads of Government of Brazil, Mexico, South Africa, China and India issued a joint statement looking to build a "new paradigm for international co-operation" in the future<sup>3</sup> including improved participation in R&D, international funding for technology transfer, and a concerted effort to address issues related to intellectual property rights (IPR).

Technology also has a vital role to play in adaptation. The development and diffusion of improved crop varieties, more efficient irrigation systems, and cultivation methods will reduce the costs of adapting to climate change in the agricultural sector. Improvements to design, materials and construction techniques can improve the resilience of infrastructure and urban development. Scientific and technological progress that improves the quality of climate change. Some of these techniques are also relevant to mitigation – leading to lower emissions from rice cultivation<sup>4</sup>, reduced energy use for space heating and cooling, for example.

This chapter explores the role of international co-operation on technology. The lessons apply for both adaptation and mitigation. Both formal multilateral action and a variety of arrangements to support co-ordinated or parallel action can play an important part in supporting co-operation. It looks at the role of international technology co-ordination (Section 24.2) and the models for R&D co-operation (24.3) and co-ordination of deployment programmes (24.4). In Section 24.5 it considers opportunities for greater international public-private co-operation at the commercialisation stage. Finally (24.6) it considers the role of global or regional co-ordination on regulation and standards.

## 24.2 The role of international technology co-operation

# The bulk of new technology development and commercialisation takes place within the private sector, which also spreads new technologies rapidly between countries.

In several cases developing countries have been able to "leapfrog" to advanced technologies – by installing mobile phone networks without ever developing systems of landlines, or in some cases by designing cities from the outset with mass rapid transit systems in mind. This may not be possible in some technologies where tacit knowledge<sup>5</sup> is important but, may occur in sectors where rigid infrastructure is yet to be built, such as building efficiency and combined heat and power.

Multinational companies use research bases around the world. Microsoft's research is strengthened by its operations in China<sup>6</sup> and India<sup>7</sup> to take advantage of local expertise. General Motors is collaborating with Shanghai Automotive to develop fuel cell cars on a commercial scale<sup>8</sup>. BP has begun a new programme of research on biofuels in India<sup>9</sup>. Co-

<sup>&</sup>lt;sup>1</sup> Research and Development: In this chapter the term R&D will also cover the demonstration stage - Research, Development and Demonstration (R,D&D can be used for this but this can lead to confusion over the final D since some people use deployment or diffusion)

<sup>&</sup>lt;sup>2</sup>Gleneagles Plan of Action – Climate Change, Clean Energy and Sustainable Development http://www.fco.gov.uk/Files/kfile/PostG8\_Gleneagles\_CCChangePlanofAction.pdf

http://www.fco.gov.uk/Files/kfile/PostG8\_Gleneagles\_CCChangePlanofAction.pdf <sup>3</sup> Joint Declaration of the Heads of State and/or Government of Brazil, China, India, Mexico and South Africa participating in the G8 Gleneagles Summit http://www.indianembassy.org/press\_release/2005/July/5.htm <sup>4</sup> International Rice Research Institute (2006)

<sup>&</sup>lt;sup>5</sup> Much of the knowledge embodied in a technology is 'know-how' or 'gardeners craft' that is not codified

<sup>&</sup>lt;sup>6</sup> http://research.microsoft.com/aboutmsr/labs/asia/default.aspx

<sup>&</sup>lt;sup>7</sup> http://research.microsoft.com/aboutmsr/labs/india/default.aspx

<sup>&</sup>lt;sup>8</sup> http://www.gm.com/company/gmability/adv\_tech/400\_fcv/fc\_milestones.html

operation between developing countries is also taking place through the private sector – including initiatives by Brazilian companies to market their biofuels technologies in Southern Africa. China has a number of highly competitive businesses exporting solar water heaters to other developing countries.

However, governments do have a role to play in sectors where the market under-provides new technologies. As outlined in part IV, this requires governments to ensure that the private sector invests in developing and deploying low-emission technologies by creating a value for greenhouse gas emissions through pricing the externality. Additionally, in some climate sectors relevant to climate change, governments provide a significant proportion of R&D funds, and create markets through policy frameworks for deployment support. The central questions here are how to ensure that the combined international effort is sufficient relative to the scale and urgency required, and what types of co-operation and co-ordination are most useful.

# Multilateral frameworks and joint funding arrangements have already supported technology development in other areas, and will be increasingly important for climate change technologies.

Formal co-operation on technology has supported advances ranging from basic science to space exploration and the launch of commercial satellite systems. There has been a growing debate over the importance of formal international agreements on technology co-operation as part of efforts to tackle climate change.

Carraro and Buchner<sup>10</sup> have suggested that technology could form an easier basis for international co-operation than carbon pricing, though ultimately a less effective one. Technology has some characteristics of a "club good" rather than a pure public good, in that despite the spillovers, some of the benefits of co-operation on innovation can be limited, for a time, to participants<sup>11</sup>. Benedick<sup>12</sup> has highlighted the importance of industry and government co-operation in identifying alternatives to the use of ozone depleting substances, and in developing appropriate timetables and safety valves for phasing out the polluting chemicals.

Barrett<sup>13</sup> examines the scope for international treaties focused on technology and R&D. In a recent paper he concluded that these are subject to the same underlying challenges for international collective action as those described in Chapter 21. But, he identified specific cases where formal international technology co-operation is important: where R&D can lead to breakthrough technologies that exhibit increasing returns to scale and where R&D co-operation might sustain a strong international response. Examples of technologies where formal co-operation may offer significant benefits include improved solar technologies, and the development of the infrastructure and networks required to support the use of hydrogen.

# Informal arrangements can also play a valuable role in supporting co-ordinated or parallel action.

Co-operation on technology goes far beyond formal multilateral arrangements. Links between universities and research networks help to ensure that breakthroughs in basic research are widely available. Partnerships play a key role in bringing together smaller groups of public and private bodies to take a lead in developing particular technologies.

Recent IEA work<sup>14</sup> on the effectiveness of IEA and other technology partnerships highlights two key lessons. First, the involvement of a range of stakeholders, including the business community, is essential to the success of technology partnerships. Second, developing country participation is important, and not only from the point of view of building capacity and know-how. Increasingly, the wealth of scientific and technical expertise in developing

<sup>&</sup>lt;sup>9</sup> http://www.bp.com/genericarticle.do?categoryId=2012968&contentId=7014607

<sup>&</sup>lt;sup>10</sup> Carraro and Buchner (2004)

<sup>&</sup>lt;sup>11</sup> Also in Neuhoff and Sellers (2006)

<sup>&</sup>lt;sup>12</sup> Benedick (2001)

<sup>&</sup>lt;sup>13</sup> Barrett (2006)

<sup>&</sup>lt;sup>14</sup> IEA (2005a)

countries means they have important contributions to make in their own right. A good example of this can be found in the case of biofuels (see Box 24.1), and in solar thermal technology.

### Box 24.1 The Brazil-UK-Southern Africa biofuels taskforce

The aim of the project is to increase the production of biofuels<sup>15</sup> in Southern African countries using Brazilian technology. Brazil is the world's leading producer of biofuels (and the flexi-automobile engines which can use it) and a number of Southern African countries have the technical potential to produce sugar cane for local bioethanol production. There are considerable potential markets for bioethanol in Africa and globally.

A technical feasibility study on the potential for bioethanol production in Southern Africa has now been completed and a taskforce of interested countries to undertake more detailed feasibility studies is being set up. The initial group of countries identified, in addition to Brazil, was South Africa, Mozambique, Zambia and Tanzania.

This project has the potential to contribute to multiple aims in Southern Africa - rural development, added value to agricultural production, energy security, emissions reduction; and to enable South-South technology transfer from Brazil to Southern Africa. The objective is to more than double sugar cane production from around 0.7 to 1.5m hectares by 2020.

# International monitoring of R&D and deployment support should encourage greater recognition of national efforts to introduce relevant technologies as part of formal multilateral frameworks or informal arrangements for co-operation.

Data gathering and modelling by numerous institutions, particularly the IEA, enables policy makers to track technological progress. This can help to identify whether sufficient progress is being made and what further spending may achieve. It can also allow policy makers to check the balance of any support to ensure it is broadly proportionate to each technology's potential and stage of development.

National investment in technology is not currently recognised as a contribution to the objectives of the UNFCCC. Incorporating technology development into the measurement of national commitments under the UNFCCC would have the advantage of recognising those countries that make a disproportionately large contribution towards developing new technologies. It is not possible to translate the impact of investing in innovation into resultant emission reductions so it is not possible to directly "trade-off" between the two. Thus international recognition of investment in innovation should be considered as part of a broader range of metrics over different dimensions of effort.

### 24.3 Models for R&D co-operation

International arrangements to support technologies for mitigation and adaptation could focus on the further development of a number of different types of co-operation, including

- Sharing knowledge and information
- Co-ordinating R&D priorities in different national programmes
- Pooling risk and reward for major investments in R&D, including demonstration projects

### Sharing knowledge and information

Various arrangements can help to promote the positive spillovers of knowledge between technology programmes in order to speed the pace of innovation.

<sup>&</sup>lt;sup>15</sup> For more on biofuels see Boxes 9.5, 12.2 and 16.4 and Sections 12.6 and 16.3

The IEA's Energy Technology Collaboration Programme includes more than 40 international collaborative energy research, development and demonstration projects known as Implementing Agreements. These enable experts from different countries to work together and share results, which are usually published for a wider audience.

Sharing information with developing countries who have not been strongly involved with these networks is important. It supports the development and transfer of technology as discussed in Section 23.4. The IEA has recently launched a further initiative on Networks of Expertise in Energy Technology (NEET) to encourage further co-operation with non-member countries. Conceived in response to a call from G8 leaders for more productive international partnerships for energy technology information exchange, IEA's NEET Initiative is set to play a catalytic role in promoting worldwide technology collaboration. It is linking existing energy R&D networks, bringing together policy-makers and stakeholders from the financial, business, research and other key sectors, in both IEA countries and major energy-consuming non-IEA emerging economies.

The challenge is not just creating new knowledge but ensuring that this knowledge is disseminated so it can be used effectively no matter where it originates from. This stimulates competition and reduces unnecessary duplication and ensures that other research efforts in both the public and private sector can benefit from the progress that is made.

#### Identification and co-ordination of research priorities

Competition plays an important role in driving innovation (see Section 15.1) but, international discussion, and to some extent co-ordination, can help to ensure R&D is directed towards the technologies that can make a significant global contribution to reducing greenhouse gas emissions. This is already happening to some extent, for example with hydrogen (see Box 24.2) and carbon capture and storage. However, as discussed below, there is scope to go further.

## Box 24.2 Partnerships can contribute to sharing knowledge and information

The International Partnership for the Hydrogen Economy<sup>16</sup>, launched by the US in 2003 is an international institution dedicated to accelerating the transition to the hydrogen economy.

The IPHE provides a mechanism for partners to organize, co-ordinate and implement effective, efficient, and focused international research, development, demonstration and commercial utilization activities related to hydrogen and fuel cell technologies. The IPHE provides a forum for advancing policies, and common technical codes and standards that can accelerate the cost-effective transition to a hydrogen economy. It also educates and informs stakeholders and the general public on the benefits of, and challenges to, establishing the hydrogen economy.

It does not provide direct funding for research. However it secures increased awareness and recognition of significant international collaborative research, development and demonstration projects. The strength of the IPHE is that it is a top-level political initiative – launched by Ministers – with high level official representation on its Steering Committee.

#### A global portfolio that emerges from individual national R&D priorities is likely to be unbalanced in respect to the global potential for different technologies.

As outlined in Chapter 16 the uncertainty and risks inherent in developing low-emission technologies are suited to a portfolio approach. National R&D policy focuses on technologies where there is a compelling local need or a perceived first-mover advantage, in order to capture national benefits linked to lower cost energy, local health or agricultural priorities, and the development of new industries. The competitive and entrepreneurial energies motivated

<sup>&</sup>lt;sup>16</sup> http://www.iphe.net/

by seeking first-mover advantage have a powerful effect in spurring innovation. Nevertheless there are also disadvantages that policy can help overcome.

- Where a first-mover advantage exists, it is more likely to relate to products with significant economies of scale, production processes that are complicated and difficult to imitate, and strong export potential, including low transport costs.
- A policy focused only on first-mover advantage encourages countries to seek to reduce spillovers that would be beneficial to other countries, in the interest of their national industries.
- It can encourage a policy bias for local production rather than co-operation in developing manufacturing bases in other countries or using imported technology.
- It can bias the choice of technologies. Developed countries focussing on the technologies where they have comparative advantage, or where there are developed country applications, may fail to provide the technologies required for cost-effective reductions in the developing world, for example biomass and solar power.
- A fragmented approach is unlikely to create a sufficient market size to realise the learning potential of any technologies.

### There is a wide range of models for international co-operation of research priorities in energy and transport technologies.

Extensive modelling work has provided an increasingly clear picture of the technologies that are likely to form part of the future energy portfolio<sup>17</sup>. This modelling often incorporates the cost uncertainty of future technologies and reflects this in the range of outcomes it delivers. There are further promising analytical tools being developed to aid understanding of a suitable global portfolio such as real options pricing<sup>18</sup>. Despite the inevitable uncertainty that surrounds such work, it provides a useful tool for policymakers to evaluate existing and planned policies and should be encouraged.

The G8 and OECD have both made efforts to identify international priorities for technology development. At the Evian Summit, G8 leaders issued an Action Plan on Science and Technology for Sustainable Development<sup>19</sup>. The Energy Research and Innovation Workshops hosted by the UK and Brazil fulfilled one of these commitments - delegates of energy policy and research experts from the G8 countries, Brazil, China, India, Mexico and South Africa have begun to meet annually to discuss how to facilitate co-operation in technology development amongst developed and developing countries<sup>20</sup>. It also led to the launch of international partnerships on specific technologies, including bio-energy (see Box 24.3), hydrogen and carbon sequestration. This work could provide a platform for a more significant effort to accelerate these technologies.

<sup>&</sup>lt;sup>17</sup> For example IEA (2006)

<sup>&</sup>lt;sup>18</sup> Pindyck and Dixit (1994)

<sup>&</sup>lt;sup>19</sup>http://www.g8.fr/evian/english/navigation/2003\_g8\_summit/summit\_documents/science\_and\_technology\_for\_sustai nable\_development\_-\_a\_g8\_action\_plan.html <sup>20</sup> The Energy Research and Innovation workshop held in Oxford 2005 and followed up in Brazil in September 2006

<sup>&</sup>lt;sup>20</sup> The Energy Research and Innovation workshop held in Oxford 2005 and followed up in Brazil in September 2006 http://www.ukerc.ac.uk/content/view/75/67/

### Box 24.3 The launch of a Global Bio-energy Partnership responded to developing country priorities

The Global Bio-Energy Partnership<sup>21</sup>, launched by Italy in May 2006 following the G8 meeting the previous year, focuses on the potential for the greater use of bio-energy. The involvement of developing countries is particularly important.

Biomass is widely used in developing countries as a source of domestic heat. Traditional biomass is a major source of indoor air pollution causing ill health and mortality (see Box 12.2). Biomass technologies could have a significant impact at the village and household level. Biomass also has the potential to form a significant part of mitigation in the power generation and transport sectors leading to export opportunities.

The partnership will increase and facilitate an exchange of experiences and technologies not only North-South, but also South-South and South-North. The short and mid-term goals include the review of the current stakeholders network, knowledge and gaps in the understanding about bio-energy as well as the formulation of standard guidelines to measure the greenhouse gas emission reductions through the use of bio-fuels.

The OECD Roundtable on Sustainable Development brought together scientists, heads of research councils and policymakers to undertake a full assessment of the current portfolio of research in energy technologies. The report, discussed by science and energy ministers from OECD and developing countries in June 2006, concluded<sup>22</sup> that the current portfolio is too small. It recommended that more attention should be given to funding research in:

- solar
- battery technologies
- carbon capture and storage

These technologies offer the prospect of substantial emissions savings because they have the potential to provide for a significant proportion of the market and all currently have limited public support.

These international assessments build on and complement existing national processes to allocate research funding and offer a model for further efforts at co-ordination of energy and transport priorities. A successful international model of R&D co-operation can be found in the case of the Consultative Group on International Agricultural Research (CGIAR) (see Box 24.4).

<sup>&</sup>lt;sup>21</sup> EC (2005a)

<sup>&</sup>lt;sup>22</sup> OECD (2006) and Chairman's summary: http://www.oecd.org/dataoecd/38/59/37041713.pdf

#### Box 24.4 Lessons on R&D co-operation from CGIAR

A strong precedent exists for international collaboration on research and development in agriculture.

In the 1950s and 1960s a major concern was how to increase food supply given that the scope for increasing agricultural land area was becoming limited and the world's population was set to double by the end of the century. A major and successful effort was made to improve yields of agriculture research and extension, by bolstering both national research stations facilitated by a network of international research centres, later brought together under the aegis of the CGIAR under the chairmanship of the World Bank.

The CGIAR was created in 1971; it now has more than 8,500 CGIAR scientists and staff working in over 100 countries. It draws together the work of national, international and regional organisations, the private sector and 15 international agricultural centres to mobilise agricultural science, promote agricultural growth, reduce poverty and protect the environment. It has an impressive record and can be expected to play a strong role in enabling the agricultural sector to adapt to the impacts of climate change through research on new crop varieties and farming methods. There is a good case for expanding this role to support mitigation and adaptation from the agricultural sector<sup>23</sup>.

Several lessons from the experience of agriculture are relevant for an international programme in the development and use of low carbon technologies and practices. In the case of agriculture:

- There was a shared commitment among the sponsors;
- The programme evolved from an already extensive network of national research centres and supplemented and enhanced national efforts;
- It was based on real demonstration and R&D projects, and was not simply a 'talking shop';
- The efforts were not centred on one institution in one country, but divided across a set of institutions in several countries specializing on particular crops (rice, wheat, maize, agro-forestry and so forth) and livestock farming;
- There were good working links between the international and national centres of R&D;
- There were also good working links between the programme and the users (extension services and farmers), so that technology and knowledge could be rapidly diffused to those who would use it.

#### Pooling risk and reward for major investments in R&D

Co-operation can go beyond sharing information and co-ordinating of national priorities to include formal arrangements to spread the risk and cost of investing in new technologies.

The scale of some low-carbon technologies is too large for one country to take on alone. The classic example of this is nuclear fusion, where the benefits of a successful programme could be very large, but the technical challenges and scale of investment required are daunting.

The ITER<sup>24</sup> project to demonstrate the scientific and technical feasibility of nuclear fusion power is supported by European Union, Japan, China, India, the Republic of Korea, the Russian Federation and the USA each of which has committed to financing the projects \$10 billion cost. The costs are shared amongst the participants: Europe will contribute 45.45%, and China, Japan, India, Korea, Russian Federation and the USA will contribute 9.09% each. It can prove difficult to negotiate one-off projects where key questions of national interest arise The start of the ITER project was delayed for several years as a result of disagreements on its location. Where these problems can be overcome, however, the rewards can be appreciable. Discussions on a series of linked demonstration projects or for

<sup>&</sup>lt;sup>23</sup> For more see section 16.3 and box 26.3

<sup>&</sup>lt;sup>24</sup> http://www.iter.org/

a number of different technologies could increase the opportunities to share the benefits of co-operation amongst the participants.

Traditionally OECD nations have been the primary focus of innovative investments Arrangements that involve scientists and engineers from developing countries in the tasks of R&D in low carbon energy technologies and practices would have considerable economic merit. Already China and India are each graduating 250,000 engineers and scientists every year, as many as in the US and in the European Union combined. It is clear that a rich source of innovation is emerging and the traditional North to South view of technological progress is becoming outdated.

### Dedicated international programmes could play a role in setting research priorities and sharing the costs of accelerating key technologies.

The number of technologies that have been proven viable and could potentially meet a large proportion of future energy needs, including those identified as part of the OECD assessment described above, is relatively small. An estimate of the learning cost of reducing the price of just one of these, solar PV, to the point of market competitiveness is €20 billion<sup>25</sup>. Costs of this scale provide a rationale for international co-operation (see Box 24.5 for an example of the costs and benefits of an ambitious international programme).

### Box 24.5 Illustrative estimate of the scale of costs and benefits of an international programme of R&D in clean energy<sup>26</sup>

The increases in R&D and deployment support outlined in Section 16.8<sup>27</sup> would probably be achieved mostly through national frameworks for supporting innovation. However, an international programme in fundamental R&D, support for demonstration projects and early stage deployment support could make a significant contribution to the global effort.

For example, a 20 year international programme to develop low carbon technology on a significant scale aggregating to perhaps 1-2 GW of electricity production per year, would require investment in the region of \$6-10 billion per year. This would target technologies with significant potential for reducing greenhouse gas emissions where the nature of the costs and benefits of developing the technology benefit from action at an international scale. Around 50% of this cost could be leveraged through private investment, international offset programmes such as the CDM, and sales of the actual energy produced. Higher leverage rates would be achievable as the programme progressed and as conversion efficiencies and confidence in the industry improved. A key feature of such a programme could be involving scientists and engineers from developing regions which would deliver significant benefits. Such a programme could be built on existing international institutions or through collaboration between national programmes, and be perceived as part of international outreach and cooperation from developed countries.

The positive externalities of such a programme would be substantial. The incremental costs of present programmes of investments in low carbon technologies (the cost beyond market dominant alternatives) in OECD countries amount to around \$85 per tonne of  $CO_2$  abated. But costs are declining and may become as low as \$45 per tonne of  $CO_2$  abated in 20 years time and \$25 per tonne or less by 2050. Together the national and international programmes of R&D, plus the incentives provided by the more familiar instruments for encouraging innovation, are fundamental for such reductions to be achieved, and could reap worldwide benefits (as measured by consumers' plus producers' surpluses) of over \$80 billion per year per gigatonne of carbon abatement.

There are other examples of countries pooling significant funds for R&D and investment in innovative new technologies, including the EU's R&D framework programme and the

<sup>&</sup>lt;sup>25</sup> This is heavily dependent on the assumed learning rate. Source: Neuhoff (2005)

<sup>&</sup>lt;sup>26</sup> Source: Dennis Anderson - Estimates from analysis undertaken as part of this review available at

www.sternreview.org.uk

<sup>&</sup>lt;sup>27</sup> Increase in public energy R&D of \$10 billion and of deployment support of between \$33 billion and \$132 billion.

arrangements for public-private co-operation that have underpinned the Galileo satellite navigation system<sup>28</sup>. The European Commission is proposing that the model for European collaboration used in the Galileo project should now be rolled out as a new Community Instrument - the Joint Technology Initiative.

These initiatives, mainly resulting from the work of European Technology Platforms and covering one or a small number of selected aspects of research in their field, will combine private sector investment and national and European public funding, including grant funding from the Research Framework Programme and Ioan finance from the European Investment Bank. There is currently a proposal for a Joint Technology Initiative for hydrogen and fuel cells.

#### Box 24.6 EU 7<sup>TH</sup> Framework Programme for R&D

Funding research and development at the EU level reduces the problem of spillovers and allows smaller countries to contribute to a large and diverse research portfolio. The EU has an R&D framework as part of the EU budget which will enter into its 7<sup>th</sup> programme, lasting 6 years and beginning in 2007, with a total fund of €48 billion (6% of the total EU budget). Of this, €5 billion will be spent on energy and environment issues.

EU research priorities are aligned using European Technology Platforms. These provide a framework for stakeholders, led by industry, to define research and development priorities, timeframes and action plans on a number of strategically important issues where achieving Europe's future growth, competitiveness and sustainability objectives are dependent upon major research and technological advances in the medium to long term.

Previous frameworks have invested in climate change research on:

- The science of climate change such as the impact on coastal zones<sup>29</sup> and adaptation<sup>30</sup>;
- Technology development including wind turbines<sup>31</sup> and fuel cells<sup>32</sup>.

The 7<sup>th</sup> Programme's energy and environmental themes ensure that there is likely to be a greater emphasis on climate change research in the next programme and an intention to involve developing countries. The scale of investment required and the urgency suggests that this should be the case and the forthcoming fundamental review of the EU budget, which is to report in 2008/09, should consider the appropriate level of longer-term EU support in this area. Rebalancing within the EU budget, when combined with national and other international funding, could make a significant contribution to the increases set out in Section 16.8<sup>33</sup>.

### There is a strong case for greater international co-operation between national programmes to develop and demonstrate carbon capture and storage technologies.

Carbon Capture and Storage<sup>34</sup> (CCS) is a process that is yet to be deployed at full commercial scale in the power sector, so it remains at the demonstration stage of the innovation process. The IPCC special report on CCS suggested it would provide between 15% and 55% of the cumulative mitigation effort up to 2100. Failure to develop CCS would result in a narrower portfolio of low-carbon technologies and this would, on average, increase abatement costs. Recent IEA modelling shows that, without CCS, less abatement occurs at a higher cost as marginal abatement costs would increase by around 50%<sup>35</sup>. Modelling work undertaken for the Global Energy Technology Strategy programme showed that removing the option of CCS more than triples the cost of stabilisation for all concentration levels analysed.<sup>36</sup>

<sup>&</sup>lt;sup>28</sup> http://www.euractiv.com/en/science/galileo/article-117496

<sup>&</sup>lt;sup>29</sup> http://ec.europa.eu/research/success/en/env/0069e.html

<sup>&</sup>lt;sup>30</sup> http://ec.europa.eu/research/success/en/env/0336e.html

<sup>&</sup>lt;sup>31</sup> http://ec.europa.eu/research/success/en/ene/0059e.html

<sup>&</sup>lt;sup>32</sup> http://ec.europa.eu/research/success/en/ene/0265e.html

<sup>&</sup>lt;sup>33</sup> Doubling of global public energy R&D from \$10n billion to \$20 billion.

<sup>&</sup>lt;sup>34</sup> For more on CCS see Boxes 9.2 and 24.8.

<sup>&</sup>lt;sup>35</sup> IEA (2006)

<sup>&</sup>lt;sup>36</sup> GTSP(2005)

This prominent role in future mitigation can be linked to the expected global growth of coal use.

The IPCC recently completed a special report<sup>37</sup> on the potential of CCS, providing an important assessment on key issues including the likely availability of geological storage sites. The Carbon Sequestration Leadership Forum<sup>38</sup> acts as a focal point for participating governments and industry to share updated information on national programmes and opportunities. A number of projects are under development, but so far, national governments have found it difficult to set up policy frameworks to cover the additional costs required for a full demonstration project.

A single CCS demonstration project costs several hundred million dollars over and above the cost of a standard power station. The IEA recommend that 10-15 such projects should be in place by 2015 at an estimated extra cost of \$2.5 to \$7.5 billion in order to demonstrate the commercial viability of the technology<sup>39</sup>. This is a dramatic increase on the \$100 million that is currently spent on CCS R&D<sup>40</sup>. The 'lumpy' nature of CCS investments implies that it may be better for a limited number of countries to demonstrate CCS, but there are currently no arrangements for co-ordinating these efforts.

In addition to the Near-Zero Initiative in China (outlined in Box 24.7 below) there have been several announcements from governments and the private sector on planned CCS projects. These include:

- the US Futuregen project<sup>41</sup> which is linked to the demonstration of IGCC coal generation technology
- BP's proposed project at Peterhead<sup>42</sup> which includes a 350MW hydrogen plant capturing 1.2 million tonnes of carbon each year; and RWE's feasibility study for a post-combustion techniques in a 1000MW coal plant in Tilbury; UK<sup>43</sup>
- A Japanese proposal to capture a sixth of all their emissions by 2020.
- Vattenfall's plan to build a 30 MW pilot coal plant in Germany. Construction has started and the plant will be in operation by mid 2008<sup>44</sup>.
- A geological storage pilot project in the Otway Basin in Western Victoria<sup>45</sup> planned by a public-private research organisation in Australia. An LNG project<sup>46</sup> Gorgon (North West Shelf), and the Stanwell ZeroGen IGCC-CCS project<sup>47</sup> are at the proposal stage.
- The EU has an initiative seeking to develop a CCS plant in China (see Box 24.7).

<sup>&</sup>lt;sup>37</sup> IPCC(2005)

<sup>38</sup> www.cslf.org

<sup>&</sup>lt;sup>39</sup> IEA (2006)

<sup>&</sup>lt;sup>40</sup> Page 38, OECD (2006)

<sup>&</sup>lt;sup>41</sup> http://www.fossil.energy.gov/programs/powersystems/futuregen/

<sup>&</sup>lt;sup>42</sup>http://www.bpalternativenergy.com/liveassets/bp\_internet/alternativenergy/next\_generation\_hydrogen\_peterhead.ht ml <sup>43</sup> http://www.npowermediacentre.com/content/detail.asp?ReleaseID=676&NewsAreaID=2 //www.npowermediacentre.com/content/detail.asp?ReleaseID=676&NewsAreaID=2

<sup>&</sup>lt;sup>44</sup>http://www.vattenfall.com/www/vf\_com/vf\_com/365787ourxc/366203opera/366779resea/366811co2-f/index.jsp

<sup>&</sup>lt;sup>45</sup> http://www.co2crc.com.au/pilot/OBPP.html

<sup>&</sup>lt;sup>46</sup> http://www.greenhouse.gov.au/challenge/members/chevron.html

<sup>47</sup> http://www.zerogen.com.au/project/overview

#### Box 24.7 Near-Zero Emissions Coal initiative in China

The EU agreement to develop a near-zero emissions coal plant in China is expected to lead to the construction of the first CCS project sited in a non-OECD country. This should create significant opportunities for learning. Undertaking this project as a joint venture encourages shared understanding of deploying CCS technology and reflects shared concerns over climate and energy security and the use of coal for power generation.

The Near-Zero Emissions Coal initiative was announced as part of the EU-China Partnership on Climate Change at the EU-China Summit in September 2005. It stated that the EU and China will aim "to develop and demonstrate in China and the EU advanced, near-zero emissions coal technology through carbon capture and storage" by 2020.

A Memorandum of Understanding (MoU) was signed between the UK and China on December 19<sup>th</sup> to detail specific UK funded action (Phase 1 Assessment). A complementary MoU was signed between China and the European Commission on February 20<sup>th</sup> 2006. This ambitious initiative will take place through a phased approach over several years allowing for the development, funding and implementation of the demonstration project::

Phase 1	Identifying early demonstration Opportunities	2006-2008
Phase 2	Define, Plan and Design a Demonstration Project	2009-2010
Phase 3	Construct and Operate a Demonstration Project	2011-2014+

The assessment of early opportunities for CCS demonstration under Phase 1 will begin in November 2006 with funding from the UK and the EU.The forecast investment of coal power stations in China provides a strong rationale for accelerating such a valuable project to create the option of more widespread deployment. Consideration should also be given to the case for demonstration projects in other developing countries with significant coal resources.

Building on these announcements, the enhanced co-ordination of national efforts could allow governments to allocate support to the demonstration of a range of different projects, and demonstration of different pre and post combustion carbon capture techniques from different generation plants<sup>48</sup>, since the appropriate technology may vary according to local circumstances and fuel prices (see Box 24.8). One element that enhanced co-ordination could focus on is understanding the best way to make new plants "capture-ready", by building them in such a way that retrofitting CCS equipment is possible at a later date.

Governments should also develop legal, regulatory and policy frameworks to encourage deployment after demonstration. During the demonstration stage governments should simultaneously develop a regulation and policy framework, including the liability for any leaked  $CO_2$  and reducing the probability of such an occurrence. Integrating this into policies such as emissions trading schemes and programmes to encourage renewables could have an important impact on deployment.

#### 24.4 Co-ordinating deployment support

Chapter 16 estimated that the current level of deployment support should increase by 2 to 4 times to help deliver an appropriate portfolio of technologies. Understanding that others are taking significant measures to support technologies can encourage countries to increase their effort. Countries can also benefit from discussing effective policies and how to foster an appropriate portfolio of technologies, moving towards a common understanding of what this means. Most OECD and larger developing countries already have some sort of deployment support for low-carbon technologies, but they need to be increased to sufficient scale and ensure that potentially cost effective technologies are not ignored. International co-operation

<sup>&</sup>lt;sup>48</sup> Integrated Gasification Combined Cycle and more traditional Pulverised Coal plants and dominant gas generators -Combined Cycle Gas Turbine generators.

can complement national support strategies in enhancing investors' confidence for future markets, and thus encouraging innovative investments<sup>49</sup>.

It is possible to conceive innovative policy structures to ensure that these goals are delivered. If the cost of developing technologies were not uncertain it would be possible to spread these globally in an equitable fashion. Given the inherent uncertainty, policymakers could agree a target level of deployment support and technology priorities and measure the contribution through the leaning cost incurred in each country (the cost beyond that of existing technologies within each country). However data on such costs may be hard to produce credibly and counterfactuals are unclear.

#### Informal sharing of experiences and, in some regions, co-ordination of deployment support appears to have provided an important boost to the use of renewable energy around the world.

Support for renewable energy sources is common throughout the OECD and in some non-OECD countries such as India and China. The structure and ambition of this support varies greatly across countries and often within countries. There are now 41 states, provinces or countries with feed-in-policies (price support) and 38 with renewable portfolio standards (quantity targets) including many outside the OECD<sup>50</sup>. In addition, a number of countries use tax incentives to encourage the deployment of renewables. China applies a much lower rate of VAT to renewable energy technologies, and Mexico offers tax relief on clean energy R&D.

There is no formal co-ordination but the Bonn and Beijing Renewables Conferences and the REN21 network <sup>51</sup> have provided a powerful mechanism to gather and share information on different national approaches and to raise awareness of the scale of national efforts amongst policymakers and industry.

It is possible to make comparisons of the level of deployment support in different countries. This is easier for price support, mechanisms as the price is clearly evident. While recognising that other ancillary benefits may justify support it is possible to calculate the implicit carbon price for different policies. The price required to support a technology indicates the current cost of the technology and the degree to which it is a viable technology or a learning investment for the future. It is possible to calculate the cost of price support for new technologies in terms of carbon abatement (see table 24.1). It is harder to estimate costs from quantity based targets, such as the renewable portfolio standards used in the US, as the price is bound up in the overall electricity price. However, it is possible to make an estimate using deployment figures and cost estimates. This allows comparison of the scale of effort (in terms of learning investments) in different countries.

<sup>&</sup>lt;sup>49</sup> Neuhoff and Sellers (2006)

<sup>&</sup>lt;sup>50</sup> Source: REN 21 (2006)

<sup>&</sup>lt;sup>51</sup> REN 21 is the *Renewable Energy Policy Network for the 21st Century*. It is a global policy network that provides a forum for international leadership on renewable energy. More details of the conference are available at: http://www.renewables2004.de/en/2004/default.asp

Country	Application	Imputed carbon price, \$ per tonne CO <sub>2</sub>	2,
Germany	Onshore wind	73	
	Offshore wind	146	
	Solar	1048	
	Electricity from biomass	146	
Austria	Wind	122	
	Electricity from biomass	171	
Spain	Wind	73	
	Solar	804	

### More formal co-ordination of deployment support could include the use of internationally tradable policy instruments.

Currently, deployment policies such as renewables support mechanisms are implemented at the state or national level. However, learning depends on the overall global deployment, not where it takes place. The ability to trade obligations across borders would improve efficiency by ensuring that deployment takes place where it is cheapest to do so. The benefits from this may be significant where there are major differences between countries in, for instance, the availability of a natural resource such as sunshine, or in lower labour or other costs. Such harmonisation has yet to be attempted. Even the 22 states in the US with renewable portfolio standards cannot co-operate across state boundaries to help reduce costs. An IEA study<sup>53</sup> identified that deployment of some technologies within non-OECD countries could prove much more cost-effective, particularly in the case of solar technologies. Where this is the case, countries could consider including financial support for deployment in developing countries towards national deployment targets.

Harmonising existing instruments may be very challenging in practice. Within the EU, for instance, countries use a mix of quantity instruments, similar to US state renewable portfolio standards, and price instruments, such as the German feed-in tariffs (see Box 16.7). However, the scope for cross-border links should certainly be considered when developing new policy. This could help improve the value-for-money of deployment support. The likely widespread introduction of deployment policies for CCS technology over the next 5-10 years offers an opportunity to look seriously at how these could be designed to take advantage of possible efficiency gains from international trading (see Box 24.8 below).

<sup>&</sup>lt;sup>52</sup> Source: Dennis Anderson paper available at www.sternreview.org

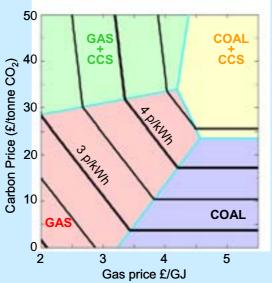
<sup>&</sup>lt;sup>53</sup> IEA (2005b)

#### Box 24.8 Options for supporting the deployment of carbon capture and storage

Carbon capture and storage technologies<sup>54</sup> have the significant advantage that their largescale deployment could reconcile the continued use of fossil fuels over the medium to long term with the need for deep cuts in emissions. In the IEA's base-case, energy production doubles by 2050 with fossil fuels accounting for 85% of energy<sup>55</sup>. Coal use is forecast to grow in OECD countries, Russia, India, and China. The IEA forecast that without action a third of energy emissions will come from coal in 2030. Successfully stabilising emissions without CCS technology would require dramatic growth in other low-carbon technologies. The role CCS plays in avoiding these emissions will depend on the policy options that are chosen to support its deployment.

CCS is dependent on government intervention. Unlike other alternative generating technologies, CCS will always be more expensive than traditional fossil fuel<sup>56</sup> based alternatives, as it will always be cheaper to emit the  $CO_2$  than to capture and store it. This is very similar to the problem of fitting flue gas desulphurisation equipment to tackle acid rain. This equipment is now widely used in OECD and developing countries, because it is recognised that the cost of using the technology is less than the cost of the externalities associated with sulphur dioxide emissions.

The economic viability of using CCS technology for power companies will reflect both the relative price of coal and natural gas and the level of the carbon price. Should the carbon price reach a sufficient level, with a credible expectation that it will remain there, widespread deployment of CCS can be expected. The choice of technology will also depend on the price of different fossil fuels, so if gas prices are high then coal will be chosen as shown in the figure below.



#### Impact of carbon and energy prices on CCS deployment<sup>57</sup>

Alternatively, international agreement could focus on a regulatory approach to deployment.. At the simplest level this would involve a commitment by participating countries to regulate that all new coal or fossil fuel electricity generation be fitted with CCS from a certain date. An example of this sort of regulation is the EU's Large Combustion Plant Directive, that places emission limit values on large plants with increasing stringency over time. It specifies different treatment depending on the age of the plant. It will ensure that by 2015 all European power stations conform to a common standard for air pollution emissions. For CCS, an agreement could set out a timetable for new plant to be capture-ready or to be fitted with CCS, and could establish differentiated responsibilities by giving more time or applying to a lower proportion of new plant in developing countries. The timing could be significant as mitigation costs will increase if significant investments are made in new capacity without, or precluding the addition of, carbon capture and storage technologies.

Renewable portfolio standards offer an alternative model for national or internationally coordinated policy instruments for the deployment of CCS. A CCS portfolio standard could require that a certain proportion of power supplied by generation companies is from plants fitted with CCS technologies<sup>58</sup>. This could begin with a very low proportion (e.g. 0.5%), consistent with the establishment by one or two operators in a market of demonstration plants. Other operators would share the risk of these projects through long-term contracts to purchase power from these plants to meet the CCS portfolio standard, and would pass the incremental cost through to all electricity consumers. Governments could set out a timetable for a strong increase in the level of the portfolio standard provided that the demonstration projects showed that key criteria could be met. This policy approach could include a tradable element to pool efforts across larger markets, minimise costs across regions or maintain differentiated responsibilities between countries at different stages of development.

### 24.5 The use of international public-private co-operation to support commercialisation

Finding niche markets where new technologies can benefit from market learning and building these into large-scale commercialisation opportunities is a key challenge for companies with promising low carbon technologies.

### The private sector often succeeds in commercialising technologies, where the incentives are right, without intervention.

Partnerships between industry and academia can support the commercialisation of new research from universities, including across borders. The SETsquared Partnership<sup>59</sup> is a collaboration between four UK universities and two US universities to develop further their joint works, encouraging collaborative applied research and complimentary commercial ventures<sup>60</sup>. Together, the universities of the SETsquared Partnership represent the largest single source in the UK for academic knowledge transfer to the private sector as discussed in Section 16.5. This has led to the creation of many companies, for example, in marine energy. In the last  $2\frac{1}{2}$  years, three SETsquared Partnership companies have achieved IPOs, with a total market capitalisation of £150 million.

### Governments also play a role in supporting commercialisation, and could explore ways to extend this support across borders.

Organisations established by governments but independent of them, to allow the application of business acumen, have proved successful at encouraging commercialisation at a national level. Prominent examples include the Carbon Trust in the UK, Sustainable Development Technologies Canada, and a range of clean energy investment funds operated by around 20 US states. However, the niche markets may not exist in the innovator's own country, and it can take specialist support and expertise to identify overseas opportunities for new technology.

International co-operation between organisations such as the Carbon Trust could increase the access to international markets for technology developers. It is possible that a network of public-private investors could facilitate the creation of technology focused "commercialisation consortia", bringing together business participants and working to identify and overcome business, market and policy barriers to deployment.

# Formal multilateral co-operation can also help in phasing out the use of emissions intensive products or processes for which a viable alternative exists, or in co-ordinating the introduction of infrastructure networks that are required to allow the adoption of a new low emissions technology.

There is a historical precedent for this approach with the Technology and Economic Assessment Panels (TEAPs) that were established to deliver reductions in CFC emissions following the Montreal Protocol. These played an important role in ensuring the roll-out of alternative technologies. This approach had the advantage of bringing government and

business together to establish the technical feasibility of timetables for regulation. It built in some flexibility, with developing countries given more time to make the technological transition.

The scale and diverse range of sources of greenhouse gas emissions limits the applicability of the TEAP model in the case of the main greenhouse gases. It may be more relevant for setting limits on the creation of new sources of industrial gases with high global warming potential, such as Sulphur Hexafluoride (SF<sub>6</sub>) and Perfluorocarbons (PFCs) (see Table 8.1).

It could also be relevant in the case of a major shift in transport fuels. Given the international market for vehicles, a global dialogue between vehicle manufacturers, fuel suppliers and infrastructure planners could help smooth a transition to a biofuel or hydrogen based system.

#### 24.6 International co-ordination of performance standards, labels and endorsements

As outlined in Chapter 17, a range of failures and barriers in markets for energy efficiency determine that performance standards, labels and endorsements can complement or, occasionally, eliminate the need for, tax or trading instruments in order to elicit effective and efficient energy savings. In particular, such policies have the potential to drive demand for, and supply of, actions and investment to achieve energy savings. They can do this by: raising the visibility of energy costs; reducing uncertainty, complexity and transaction costs; inducing technological innovation; avoiding technology lock-in, for example where the credibility of carbon markets is still being established,. They can also help in communicating policy intentions to global audiences.

#### International co-ordination of performance standards, labels and endorsements can reduce costs and increase their effectiveness, particularly in markets for highly traded goods.

As outlined in Chapter 17, careful appraisal, design, implementation and management of successful performance standards, labels and endorsements is important to their cost effectiveness. The locus of market intervention (for example national, regional or global) is one important factor affecting their cost effectiveness. There are many successful examples of these policies implemented by individual countries within a range of markets (see Boxes 17.2 and 17.5 for details). In addition, policy leadership by individual countries is generally welcomed. However, it is often desirable to co-ordinate the design and delivery of such policies across national boundaries, where they apply to markets for highly traded goods and services, in order to:

- *Influence conditions within larger markets:* create stronger incentives to innovate by influencing conditions within a larger market, and encouraging greater competition between manufacturers of efficient products;<sup>61</sup>
- Increase transparency across markets: improve the capacity of consumers, producers and vendors to compare the performance of products and components across different markets, and provide policy makers and utilities with better information about the capabilities and limits of particular technologies;
- *Reduce compliance costs:* decrease design and production costs for manufacturers arising from differences in national or regional compliance requirements. Co-ordinated standards, labels and endorsements can reduce policy design and management costs by employing economies of scale;
- *Removal of trade barriers:* international co-operation to harmonise or increase the compatibility of test protocols can discourage protectionism and enhance competition for international technology procurement contracts.

There are widespread opportunities to elicit greater energy savings in a more cost effective way through co-operation, for example on: the efficiency of electrical appliances, ICT<sup>62</sup> technologies (see Box 24.9 on stand-by power below) and power supplies, support for a more formal international Energy Star endorsement programme, as well as co-ordination of test and compliance protocols more generally.

#### Box 24.9 Co-operation on Stand-by Power: The 1 Watt Initiative

Appliances and energy using consumer products are a major cause of growth in energy demand. They accounted for roughly two-thirds of the increase in electricity demand from buildings between 1973 and 1998 among IEA countries. Energy consumption used by appliances on stand-by mode is a major contributor.<sup>63</sup> In a typical Japanese or Danish household, for example, stand-by losses account for approximately 10% of total residential electricity consumption.<sup>64</sup>

International co-operation between policy-makers and stakeholders (including manufacturers and retailers) is necessary to reduce stand-by power related emissions (as well as those from the operating efficiencies of appliances). This is because the manufacturing, marketing and sales processes typically involve many countries. For example, a computer may be designed in the US, assembled in China using parts from Japan and Korea, and marketed and sold globally by a multinational company. As such, setting stand-by power use limits country by country would be unnecessarily difficult and costly.

The IEA launched the '1 Watt initiative' on the basis that more widespread use of existing power management technology could reduce total standby energy consumption by as much as 75% in some appliances and could form an important, cost-effective component of an overall global strategy to reduce greenhouse gas emissions. Countries including Australia have formally adopted the "1-watt plan" while others, including China, are seriously considering its adoption. In addition, the US now applies 1 Watt standards to federal procurement of energy using products (see Box 17.10). for further examples of driving efficiency through procurement.

### There is considerable potential from energy efficiency policies implemented across the EU.

Policies implemented at the EU level to raise energy efficiency have the potential to be more efficient compared to subsidiary actions by individual states (although leadership from individual member states is welcomed). The EU Commission published a Green Paper<sup>65</sup> on Energy Efficiency which sets out proposals for delivering 20% energy savings by 2020. This builds on a suite of regulatory, information based and financing policies, as part of, for example, directives on: Eco-Design of Energy Using Products; Energy Performance of Buildings; Co-generation Energy End-Use Efficiency; and Energy Services.

The Energy Efficiency Action Plan adopted by the Commission in October 2006 represents an important opportunity to accelerate progress and set out ambitious action on energy efficiency. It has identified a number of priorities for action, in particular to: keep energy labelling up to date as well as set and progressively raise eco-design requirements for traded, energy using products and components (including on energy use). It also expands the scope of the Energy Performance of Buildings Directive to apply minimum performance standards for new and renovated buildings; and to build on existing on existing policies in relation to vehicle emissions.

The EU has a powerful role in shaping markets for automotive technologies, and its standards for vehicle exhaust emissions have been adopted in China and India. A voluntary agreement between manufacturers in the EU, Japan and Korea aims to reduce CO2 emissions to 140g per km across all passenger vehicles 1995 and 2008 (a cut of approximately 25% on 1995 levels). This agreement delivered reductions in CO2/km of approximately 12% between 1995 and 2004. Since then progress has slowed and the achievement of the 2008 target now appears unlikely, leading to the Commission to consider a stronger regulatory approach<sup>66</sup>.

### Harmonisation of test protocols could reduce costs and, where appropriate, provide a foundation for future consolidation of labels and standards.

Harmonisation of test protocols would bring reduced testing and compliance costs for manufacturers. It would also help consumers and manufacturers compare the performance of products and components across national boundaries; and, where necessary, provide a first

step towards any future harmonisation of labels and standards. Successful harmonisation requires flexibility to account for regional and national differences in electricity, climate and local environments, product service features, and behavioural and product usage patterns.

# Harmonisation of labels and standards can reduce costs but the cost effectiveness is likely to be greatest in markets where product characteristics and patterns of usage patterns vary least.

Harmonisation of labels and standards has the potential to deliver benefits in terms of increased transparency, reduced compliance and programme costs, and the promotion of innovation and growth. These opportunities are likely to be greatest for products in which characteristics and usage patterns vary least from country to country or region to region, for example, air conditioning units in South East Asia. However, significant barriers exist in certain product markets, for example in 'wet' goods (such as washing machines and dishwashers), in which regional and national differences in behavioural and product characteristics may mean the potential benefits for greater harmonisation are outweighed by the costs in terms of establishing tests, labels and standards at the lowest common national or regional denominator.

#### 24.7 Conclusions

International technology co-operation can help speed the development and adoption of lowcarbon technologies. It encourages the sharing of knowledge and information and the risks and rewards from major investments. It can also be used to monitor the pace of technological progress and the diversity of the portfolio of mitigation technologies being developed and ensure that investments are not disproportionately focused on particular technologies or regional interests.

This co-operation can take many forms with the complexities and uncertainties meaning that a range of approaches will be required in the future. Technology co-operation can build on existing experience and institutions though there may be some value in developing international programmes for research, demonstration and early stage deployment to complement national programmes.

#### 24.8 References

For an exploration of the economic case for technology-based treaties see Barrett, 2006 "Climate treaties and 'breakthrough' technologies" and Carraro and Buchner, 2004 "Economic and Environmental Effectiveness of a Technology-based Climate Protocol" (full references below).

International co-operation by providing markets for low-carbon technologies and how this can be designed to encouraging market learning through is explored in Neuhoff and Sellers, 2006 "Mainstreaming new renewable energy technologies". For a broader exploration of technology co-operation and some case studies see IEA, 2005 "International Energy Technology Collaboration and climate change mitigation".

Barrett, S. (2003): 'Environmental Statecraft: The strategy of environmental treaty-making', Oxford: Oxford University Press.

Barrett, S. (2006): 'Climate treaties and 'breakthrough' technologies', American Economic Review, Papers and Proceedings **96**(2): 22-25

Benedick, R. (2001): 'Striking a New Deal on climate change', Issues in Science and Technology, available from <u>http://www.issues.org/18.1/benedick.html</u>

Carraro, C. and B. Buchner (2004): 'Economic and environmental effectiveness of a technology-based climate protocol', FEEM working paper, available from http://www.feem.it/NR/rdonlyres/05692881-5EB2-4EC4-9140-B05681635257/1135/6104.pdf

European Community (EC) (2005a): 'The support of electricity from renewable energy sources', Communication from the Commission, available from <a href="http://ec.europa.eu/energy/res/biomass">http://ec.europa.eu/energy/res/biomass</a> action plan/doc/2005 12 07 comm biomass electri <a href="http://ec.europa.eu/energy/res/biomass">city en.pdf</a>

European Community (EC) (2005b): 'Doing more with less', Green paper, available from <u>http://ec.europa.eu/energy/efficiency/doc/2005\_06\_green\_paper\_book\_en.pdf</u>

Gibbins, J. et al. (2006): 'Interim results from the UK Carbon Capture and Storage Consortium project', Paper presented at GHGT8, Trondheim, Norway, June 2006, available from <a href="http://www.ghgt8.no">www.ghgt8.no</a>

Global Energy Technology Strategy Program (GTSP), (2005): 'Addressing climate change initial findings from an international public-private collaboration', available from <u>http://www.pnl.gov/gtsp/docs/infind/cover.pdf</u>

International Energy Agency (2000): 'Labels and Standards', Paris: OECD/IEA.

International Energy Agency (2002): 'Reducing standby power waste to less than 1 watt: A relevant global strategy that delivers', Paris: OECD/IEA.

International Energy Agency (2003): 'Cool appliances: Policy strategies for energy-efficient homes', Paris: OECD/IEA.

International Energy Agency (2005a): International Energy Technology Collaboration and climate change mitigation, Synthesis report, available from <a href="http://www.iea.org/Textbase/papers/2005/cp\_synthesis.pdf">http://www.iea.org/Textbase/papers/2005/cp\_synthesis.pdf</a>

International Energy Agency (2005b): Deploying climate-friendly technologies through collaboration with developing countries, Paris: IEA/OECD, available from www.iea.org/Textbase/Papers/2005/Climate\_Friendly\_Tech.pdf

International Energy Agency (2006): 'Energy technology perspectives - scenarios & strategies to 2050', Paris: OECD/IEA.

International Rice Research Institute (2006): 'Climate change and rice cropping systems: Potential adaptation and mitigation strategies'. Philippines: IRRI.

Intergovernmental Panel on Climate Change (2005): IPCC Special Report on Carbon dioxide Capture and Storage, available from <a href="http://www.ipcc.ch/activity/ccsspm.pdf">http://www.ipcc.ch/activity/ccsspm.pdf</a>

Jaccard, M. (2006): 'Sustainable fossil fuels: the unusual suspect in the quest for clean and enduring energy', Cambridge: Cambridge University Press.

Neuhoff, K. (2005): 'Large-scale deployment of renewables for electricity generation', Oxford Review of Economic Policy, Oxford University Press, **21**(1): 88-110, Spring.

Neuhoff, K. and Sellers, R. (2006): 'Mainstreaming new renewable energy technologies', Electricity Policy Research Group Working paper, Cambridge <u>http://www.electricitypolicy.org.uk/pubs/wp/eprg0606.pdf</u>

OECD (2006): 'Do we have the right R&D priorities and programmes to support energy technologies of the future'. 18th Round Table on Sustainable Development background paper, available from <a href="http://www.oecd.org/dataoecd/47/9/37047380.pdf">http://www.oecd.org/dataoecd/47/9/37047380.pdf</a>

Pindyck, A.K. and R.S. Dixit (1994): 'Investment under uncertainty', Princeton NJ: University Press.

REN 21 (2006): Renewables Global Status Report: 2006 update Washington, DC: Worldwatch, available from http://www.ren21.net/globalstatusreport/download/RE GSR 2006 Update.pdf

#### 25 Reversing Emissions from Land Use Change

#### **Key Messages**

**Curbing deforestation is a highly cost-effective way of reducing greenhouse gas emissions** and has the potential to offer significant reductions fairly quickly. It also helps preserve biodiversity and protect soil and water quality. Encouraging new forests, and enhancing the potential of soils to store carbon, offer further opportunities to reverse emissions from land use change.

Policies on deforestation should be shaped and led by the nation where the forests stand but there should be strong help from the international community, which benefits from their actions.

At a national level, establishing and enforcing clear property rights to forestland, and determining the rights and responsibilities of landowners, communities and loggers, is key to effective forest management. This should involve local communities, and take account of their interests and social structures, work with development goals and reinforce the process of protecting the forests.

**Compensation from the international community should be provided** and take account of the opportunity costs of alternative uses of the land, the costs of administering and enforcing protection, and managing the transition. Research carried out for this report indicates that the opportunity cost of forest protection in 8 countries responsible for 70 per cent of emissions from land use could be around \$5 billion annually, initially, although over time marginal costs would rise.

**Carbon markets could play an important role in providing such incentives in the longer term.** But there are short-term risks of de-stabilising the crucial process of building strong carbon markets if deforestation is integrated without agreements that increase demand for emissions reductions, and an understanding of the scale of transfers likely to be involved.

Action to preserve the remaining areas of natural forest is urgent. Large-scale pilot schemes are required to explore effective approaches to combining national action and international support.

#### 25.1 Introduction

The earth's vegetation and soils currently contain the equivalent of almost 7500 Gt  $CO_2^1$ , more carbon than that contained in all remaining oil stocks<sup>2</sup>, and more than double the total amount of carbon currently accumulated in the atmosphere. The carbon presently locked up in forest ecosystems alone is greater than the amount of carbon in the atmosphere<sup>3</sup>.

Plants and trees play a vital role in carbon sequestration. This is the natural process whereby living plants and trees remove carbon from the atmosphere through photosynthesis as they grow. Some of this is transferred to the soil through the roots and as leaves fall. But when soils are disturbed through ploughing or trees are cut down, the stored carbon oxidizes and escapes back into the atmosphere as  $CO_2$ .

Emissions from deforestation are very significant globally. Independent estimates of the annual emissions from deforestation more than 18% of global greenhouse gas emissions<sup>4</sup>,

<sup>&</sup>lt;sup>1</sup> Prentice et al (2001)

<sup>&</sup>lt;sup>2</sup> UNDP (2001) estimates this at 2400 Gt CO<sub>2</sub>. Includes both conventional unconventional oil, known reserves and as yet undiscovered resources.

<sup>&</sup>lt;sup>3</sup> Prentice et al (2001) gives ~4500 GtCO2 in forest ecosystems, compared with ~3000 GtCO2, the level with atmospheric concentration levels of 380ppm.

<sup>&</sup>lt;sup>4</sup> Although all estimates suggest that land use emissions are significant, estimates of the scale of land use emissions vary. The WRI estimates used in this report estimate that emissions from deforestation are about 8 GtCO2 per year (see fig 25.1). This is within the range of the Third Assessment Report of IPCC which estimates emissions from land

greater than produced by the whole of the global transport sector<sup>5</sup>. These emissions could potentially be cut significantly fairly quickly – no new technology has to be developed – although considerable challenges have to be addressed, as discussed below.

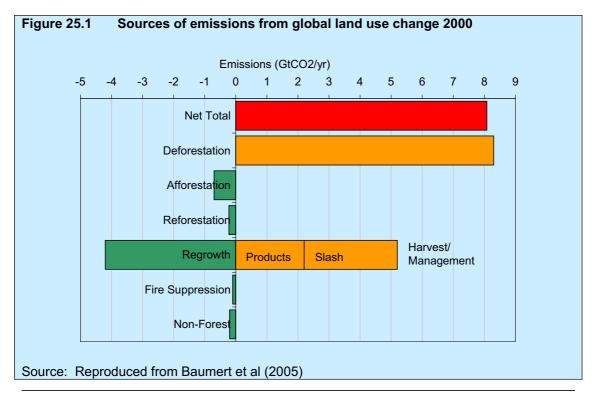
While planting new trees is an excellent long-term policy, trees take decades to absorb the equivalent amount of carbon to that which is instantaneously released into the atmosphere when mature trees are cut down and burnt. Depending on the species, a tree may take 100 years to reach maturity, and much more land would have to be allocated for new forests to obtain the same amount of carbon absorption as would be released from burning an existing forest of mature trees. The biodiversity and other co-benefits of new forests are also likely to be much lower than those for natural forests. For these reasons, international support for action to protect existing forests should be kept distinct from the creation of new forest, through the latter is also important.

This chapter sets out the drivers of the release of emissions through deforestation, and how these can be reduced. It briefly addresses how atmospheric carbon can also be absorbed through changing agricultural methods, such as moving from deep ploughing to conservation tillage, and generally planting more trees and plants. It then discusses the international framework that can best support national programmes of action, the challenges that need to be overcome, and pilot schemes to start the process of taking action now and allow learning by doing.

#### 25.2 Understanding deforestation

#### The drivers of deforestation are economic and challenging to reverse.

Action to prevent deforestation, as set out in Chapter 9, offers opportunities to reduce greenhouse gas emissions on a significant scale without much need for new technology except perhaps for monitoring. Action here can also bring significant national co-benefits in terms of local soil, water and climate protection, as well as opportunities for sustainable forest management and the protection of biodiversity and the livelihoods and rights of local communities.



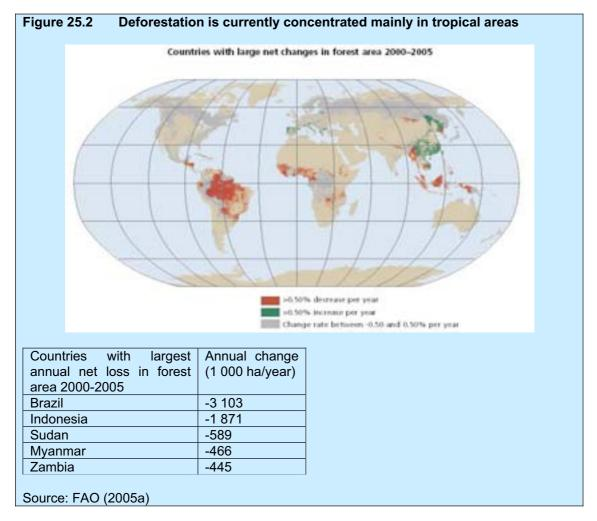
use change within the range equivalent to 2.2 to 9.9 GtCO<sub>2</sub>, with a central estimate of 6.2 GtCO<sub>2</sub>. A fuller discussion setting out the range of estimates can be found in Baumert KA et al. (2005).

<sup>&</sup>lt;sup>5</sup> CAIT, WRI. 2000 figures used.

As Figure 25.1 shows, deforestation is the main source of emissions from land use change. Harvesting leads to the release of  $CO_2$  emissions, but growth absorbs  $CO_2$ . The difference between the two reflects the unsustainable exploitation of forest resources, such as timber from unsustainable logging<sup>6</sup>. Planting new trees<sup>7</sup> partially offsets emissions by absorbing  $CO_2$ .

The bulk of emissions from deforestation arise when the land is converted to agricultural production. Mature forests contain large stocks of carbon locked up within trees, vegetation and soils. Dense tropical forests have especially high carbon stocks per hectare. Conversion to agricultural land through slash and burn techniques releases most of this as  $CO_2$ . Burning is a cheaper way of clearing land, releases  $CO_2$  and leaves behind ash that gives a short-lived fertiliser effect to the newly cleared land.

As shown in Figure 25.2, the areas of globally significant forest most vulnerable to deforestation are mainly concentrated in tropical countries. The forces driving demand for additional agricultural land vary globally. In Africa, the main clearers are small-scale subsistence farmers. In South America, the drivers are large farming enterprises producing beef and soya for export. In South East Asia, the driver is a mixture of the two, with oil palm, coffee and construction timber the main products.



Logging, which is the process of harvesting large, valuable, mature trees mainly releases  $CO_2$  from the cut trees and those damaged in gaining access to them. If logging is limited to valuable, single trees, forest recovery through re-growth can offset this over time. For these

<sup>&</sup>lt;sup>6</sup> Although they are classified separately in this figure, unsustainable exploitation of a forest is similar to deforestation.

<sup>&</sup>lt;sup>7</sup> Reforestation (re-establishing former forests) and afforestation (establishing new forests).

reasons, logging itself need not be a major driver of deforestation. Also if the timber is used for long-lived wooden products it actually conserves carbon during the product lifetime. Logging plays a greater role in specific cases such as Indonesia and elsewhere in South East Asia, where an unsustainable rate of logging is fuelled by the strong demand for timber from fast growing regional economies. The wider impact from logging is that building access roads, to bring in cutting equipment and take out the logs, makes forests more vulnerable to conversion to agricultural production. New logging access roads help to open up former closed regions and allow access to markets for agricultural products.

#### Changing economic incentives to reduce deforestation 25.3

Effective action to protect existing forests and encourage afforestation and reforestation requires changes to the structure of economic incentives that lead to unsustainable logging and to the conversion of forestland to agriculture.

In Chapter 9 we summarised the findings of research into the direct costs of reducing deforestation. These include net income from the sale of timber, the opportunity costs of agricultural production, the costs of administering and enforcing forest protection, and some transitional costs.

Research commissioned by the Review, suggests that the direct yields from land converted to farming, including proceeds from the sale of timber, are equivalent to less than \$1 per tonne of CO<sub>2</sub> in many areas currently losing forest, and usually well below \$5 per tonne.<sup>8</sup> The opportunity costs to national GDP would be somewhat higher, as these would include value added activities in country and export tariffs. Other modelling studies, using alternative methodologies, have suggested that, whilst there are significant opportunities to protect forests in some regions at low costs, the marginal abatement cost curve could rise from low values up to around \$30 per tonne of  $CO_2^9$  were deforestation to be eliminated completely.

Although the direct costs could be low at first, there are major institutional and policy challenges that have to be overcome in achieving the transition away from economic activities leading to deforestation towards those consistent with forest conservation. This means that forest conservation and management projects, to be successful, need to be part of a much wider, integrated resource management programme. Many countries have national forest programmes in place that increasingly take a broad inter-sectoral approach to the management and conservation of forests. They espouse a participatory approach to policy formulation and planning, involving stakeholders at the local, sub-national and national levels. The more developed of these programmes are closely linked to higher level policy and planning frameworks, such as poverty reduction strategies, and provide a focus for directing development assistance. Such programmes can be amended so that, in a more targeted and effective way, they can tackle the main drivers to deforestation and unsustainable land use.

A recent World Bank study <sup>10</sup> of deforestation and related issues highlights two key public policy challenges that forested countries face.

The first is to determine who has rights over the forest and what these rights should be. The situation varies widely. In some countries, landowners clear forest legally. Elsewhere, forests owned by the government are illegally encroached upon by subsistence farmers, logging companies and agricultural businesses. Specific circumstances require policies tailored to particular local and national conditions. Over the last 20 years 26 tropical countries have experienced armed conflicts in forested areas, and in some cases timber sales have financed the fighting<sup>11</sup>.

<sup>&</sup>lt;sup>8</sup> Grieg-Gran (2006), calculation assumes CO<sub>2</sub> levels per hectare of tropical forest preserved is 500-750 t per hectare <sup>9</sup> Sohngen (2006), Obersteiner (2006)

<sup>&</sup>lt;sup>10</sup> At Loggerheads?: Agricultural Expansion, Poverty Reduction, and Environment in the Tropical Forests. Chapters 5 and 6 have comprehensive discussion of forest management policies. This section draws from the work of this report, and especially from the expertise of Ken Chomitz for which we are grateful. <sup>11</sup> FAO 2005(b)

The second challenge concerns the social and economic decisions that national governments make about managing land use, including how to balance global and local environmental benefits with the opportunities for production of wood, food, fuel and fibres.

The World Bank study cites several examples of successful efforts to preserve forests and highlights some common themes. Reducing deforestation requires effective and capable institutions at the national, regional and local levels. Involvement of local communities is key to finding solutions that support local development goals.

### Clarifying both property rights to forestland and the legal rights and responsibilities of landowners is a vital pre-requisite for effective policy and enforcement.

A lack of clear and enforceable property rights means that forests are often vulnerable to damage and destruction. Loggers can quickly exploit lack of clear ownership and their actions often open up the land for subsequent illegal conversion to farming. Historically there have been violent clashes between landless groups and large landowners, which stemmed from legal ambiguity, conflicting laws made both groups consider they had rightful claims to land and timber<sup>12</sup>. Clarity over boundaries and ownership, and the allocation of property rights regarded as just by local communities, will enhance the effectiveness of property rights in practice and strengthen the institutions required to support and enforce them.

#### Box 25.1 Local and community ownership of forests

Latin America and South Asia have increasingly involved local communities in the ownership and stewardship of forests, and communities have often opted for more sustainable longterm programmes as a result. Another example is the Joint Forest Management Program in India. This has both improved forest regeneration and had a positive impact on livelihoods. Similarly in Guatemala 13 community concessions, almost all certified by the Forest Stewardship Council, have managed to combine highly profitable mahogany enterprises with deforestation rates lower than in protected or outside areas<sup>13</sup>. Other approaches have allowed local communities to benefit from timber revenues. This helps promote local support. In Cameroon, for example forest concessions were allocated through transparent auctions, with 50% of the royalties going to local communities<sup>14</sup>.

Land use planning has a key role to play in determining what kinds of activities are appropriate in forest areas: a complete ban on all activities may be justified in some areas, while in others, logging may be allowed subject to specific rights and duties. Logging concessions can be granted with conditions such as permissible extraction levels and sustainability requirements. Brazil has recently granted such contracts to private companies. The concessions run for 40 years, operations are required to meet key criteria for sustainability. The revenues have been used to set up and run the Brazilian Forest Service, which manages the concessions. In the first year of operation deforestation fell by an estimated 31%.

There are many examples of perverse outcomes from poorly designed forestry policies, including policies that inadvertently create incentives for forests to be cleared illegally. For example, in one case, a tax on timber obtained from legally converting forestland, led to some farmers clearing the land by simply burning the forest<sup>15</sup>. More restrictive regimes for forest management have meant that in practice, it can be easier to get a permit for forest conversion than forest management.<sup>16</sup> This has led loggers to clear-cut and then abandon forest plots they would have been otherwise content to harvest selectively.

Rigorous enforcement of forest protection in one country without action to reduce demand for timber can displace logging to neighbouring countries. Following floods associated with deforestation in the upper reaches of the Yangtze River, China banned the logging of natural

<sup>14</sup> World Bank (2006)

<sup>&</sup>lt;sup>12</sup> Alston, Libecap and Mueller (2000)

<sup>&</sup>lt;sup>13</sup> World Bank (2006) However deforestation is still present at a reduced rate.

<sup>&</sup>lt;sup>15</sup> Merry et al (2002)

<sup>&</sup>lt;sup>16</sup> World Bank (2006)

forest in 1998 and has greatly increased its own forest cover. However, timber imports from the Russian Far East, South East Asia and Africa have risen strongly since the ban has been enforced<sup>17</sup>.

There are further challenges in institutional capacity, governance, and weak law enforcement. It is difficult to turn round entrenched systems of vested interests, although some countries are making significant efforts to do so. Indonesia is trying hard to improve governance, including tenure reform for judges and stricter law enforcement. Efforts to stem the trade in illegal merbau logs between Papau Province and China in 2005 resulted in an 83% drop in Chinese imports of this species<sup>18</sup>.

Many frontier forests are remote and lack adequate communication facilities. This makes monitoring the forest difficult, and can cloak conflicts and resource grabs. However developments in remote sensing have started to improve real time monitoring for owners, the authorities and civil society.

### Changing economic incentives and encouraging alternative economic activities are essential elements of sustainable forest management.

Competition for, and sometimes conflict over land use, reflects the many potential uses of the land, with changing values depending on the type of crop, world prices and other factors. Land-use planning forms part of the response but may have little impact in practice if land users face strong incentives for non-compliance. Planning that takes more account of the behaviour of those with claims on property, and which seeks popular support, may achieve greater success.

Poverty is often one of the key drivers for people who have little choice but to use forests unsustainably. It is important that the interests and livelihoods of those who would have gained income from converting forestland to agriculture are taken into account. Tackling the causes of poverty through an approach that offers local communities alternatives to deforestation is an important part of efforts to reinforce and sustain action. In the Philippines, conversion of lowland farms to labour intensive integrated rice production, tripled the employment of uplanders, and halved the rate of forest clearance by them<sup>19</sup>. Cameroon drew up a zoning plan on the basis of existing land use patterns, which is thought to have deterred conversion from forest to agriculture.

Many countries have set up protected areas, with the overall area increasing threefold over the past 30 years, while annual spending on protected areas in developing countries is estimated to have risen to \$800m. The UN Global Environment Facility financed \$3.6 billion of such projects during 1992-2002<sup>20</sup>. Potential areas are often chosen for biodiversity and national heritage value, and may not be at immediate risk of logging or conversion to agriculture. Experience has shown, that for Protected Areas to operate successfully, they need to be an integral part of a wider integrated natural resource management programmes, as otherwise the drivers that lead to deforestation cannot be addressed adequately.

However where people live in or close to forests, preserving the forest does not mean that it has to stay untouched. There are other ways of producing income from forests, and logging can also be carried out in a sustainable way. Estimates indicate that up to 5% of trees can be removed each year without risk to the forest<sup>21</sup>. Reduced impact logging, using known methods<sup>22</sup> can also reduce impacts to the soil from heavy logging machinery by 25% and preserve up to 50% of the carbon stored in the remaining vegetation.

#### Managing the tension between agricultural land use and forests.

<sup>&</sup>lt;sup>17</sup> Chunquan et al (2004)

<sup>&</sup>lt;sup>18</sup> Research in progress by CIFOR (Center for International Forestry Research)

<sup>&</sup>lt;sup>19</sup> Shively and Pagiola (2004)

<sup>&</sup>lt;sup>20</sup> World Bank (2006)

<sup>&</sup>lt;sup>21</sup> C Kremen et al (2000)

<sup>&</sup>lt;sup>22</sup> Priyadi, H et al (2006)

Fluctuations in the rate of deforestation have occasionally been observed in response to global commodity prices. In Madagascar for example, deforestation increased sharply in response to higher maize prices<sup>23</sup>, and in Brazil, increases in world prices for beef, soya beans and pig iron in 1999 greatly increased the incentive for deforestation. They contributed to a 33% rise in the rate of deforestation over the following five years.<sup>24</sup>.

Opportunity costs of action essentially reflect the different returns on land depending on its use. The NPV of income<sup>25</sup> ranges from \$2 per hectare for pastoral use to over \$1000 for soya and oil palm, with one off returns of \$236 to \$1035 from selling timber. A study undertaken for the Stern report<sup>26</sup> estimates that these returns in 8 countries, responsible for 70% of emissions from land use, are \$5 billion a year including one -off timber sales. This level of financial incentive would offset lost agricultural income to producers, although it would not reflect the full value chain within the country. Nor would it reflect the possible response of existing timber markets to reduced supply, given the current margin between producers and final market value, Nethertheless, the high carbon density of each hectare of forest that would be preserved (up to the equivalent of 1000t CO<sub>2</sub>) suggests that reducing deforestation offers a major opportunity to reduce emissions at relatively low cost. Assuming a carbon price of \$35-50, a hectare containing 500t CO<sub>2</sub>, would be worth \$17500-25000 in terms of the carbon contained if it were kept as forest, a large difference compared with the opportunity costs at the low end of the range.

#### Box 25.2 Impact of avoided deforestation on availability of land for food production

The amount of potential agricultural production lost through better protecting forest, both within a country and globally, is likely in practice to be a small proportion of the existing farm output from converted former forest land. The level of output for any particular agricultural product is not fixed, and the additional output will in any case be small compared with total global agricultural output.

Completely eliminating deforestation in those countries covered in research carried out for the review would lead to an annual loss equal to 0.25% of land used globally for soybean production and 6% of land used for oil palm<sup>27</sup>. Depending on the elasticity of demand for products, this would be likely to have only a small impact upon commodity prices.

Much of the agricultural activity that currently takes place on converted forestland could be moved to other types of land, without a significant fall in productivity. For example, advancements in soil science have allowed farmers to grow soybeans and other crops in the infertile 'Cerrado' region of Brazil, a large area previously unusable by farmers. This has taken pressure off of the fertile Amazonian regions, whilst increasing overall agricultural production<sup>28</sup>.

### Direct incentives can create a value for maintaining forest and form a key part of national programmes to reduce greenhouse gas emissions.

As set out in Chapter 2 of this Review, market failures can be corrected by adjusting prices to include the value of the externalities that are not fully captured by behaviour. Incentives that reflect the full benefits of forests to society could reduce the attractiveness of the potential income from agriculture on converted land. But transparent and legitimate ownership is vital for the success of any scheme that seeks to use incentives to protect forests by changing behaviour.

<sup>&</sup>lt;sup>23</sup> Moser, Barrerr and Minton (2005), Minten and Meral (2005)

<sup>&</sup>lt;sup>24</sup> Data from INPE (www.obt.inpe.br/prodes)

<sup>&</sup>lt;sup>25</sup> These figures are calculated from income over 30 years, using a discount rate of 10%, except for Indonesia which uses 20%.

<sup>&</sup>lt;sup>26</sup> Grieg-Gran, (2006),

<sup>&</sup>lt;sup>27</sup> Calculations using Grieg-Gran (2006) and FAO Stat- available at http://faostat.fao.org

<sup>&</sup>lt;sup>28</sup> The former Brazil Minister of Agriculture H.E. Alysson Paolinelli and former Technical Director of EMBRAPA Cerrado Research Center Mr. Edson Lobato, both of Brazil; and Washington Representative of the IRI Research Institute, Dr. A. Colin McClung of the United States were Prize awarded 2006 World for the Food their work in this area. http://www.worldfoodprize.org/press\_room/2006/June/2006Laureates.html

Several countries have successfully included incentive payments as part of their programmes to protect forests. In Costa Rica landowners can receive up to \$45 a hectare per year if they if volunteer to maintain forests in the interests of carbon sequestration, biodiversity, hydrological protection and scenic beauty. Combined with other measures this has increased forest cover from 21% in 1977 to 51% in 2005, reducing rural poverty by benefiting 7000 families. Mexico has used similar payments involving payments of up to \$28 a hectare a year to preserve forests, in a programme motivated by water scarcity and the need to raise water quality.

#### 25.4 Project-based approaches to increasing carbon storage in land use

Protecting existing forest is the key to maintaining the large stocks of carbon contained in forests that are currently at risk. Action to protect these forests can be complemented by action to increase and store the uptake of atmospheric  $CO_2$  in soils and trees. As with other types of mitigation, this can take place anywhere in the world, and produce the same benefits from reducing atmospheric carbon levels.

#### Planting new trees could be cost effective in many countries.

Forest cover can be increased in most areas of the world. Eight thousand years ago, 50% of the global land surface was covered by forest, compared with only 30% now. At modest carbon prices, there are potentially large areas of land in many countries where new forests could be planted, should the enabling environment be conducive. The costs of planting new forests depend on the value of an alternative land use and may be offset in the medium term by revenues from sustainable forest use. Reforestation (re-establishing former forests) and afforestation (establishing new forests) in marginal agricultural land and on abandoned land offer significant local benefits by reducing vulnerability to soil erosion and desertification

Table 25.1 Countries with largest recent net gains in forest area					
Countries with largest annual net gain in forest area 2000-2005	Annual change (1 000 ha/year)				
China	4 058				
Spain	296				
Vietnam	241				
United States	159				
Italy	106				
Source: FAO (2005a)					

Some countries already have programmes to encourage farmers to convert land and plant trees. For example China, as shown in Figure 25.2 and Table 25.1, in area terms has added forests at a rate equal to nearly half of global deforestation over the past 5 years. Measures include a programme that offers seedlings, cash and grain to farmers who retire marginal or steep, erosion-prone farmland and replant it with grass, fruit bearing trees or trees for timber. Under this plan 7m hectares of farmland was converted in the first 5 years. Vietnam is aiming to establish 3 million hectares of production forest, mainly via plantations, and 2 million hectares of protection forests by 2010. The programme has a strong focus on smallholder reforestation and allocation of forestland to private households, organizations and individuals. More than 1.4 million hectares have been allocated to 500000 families for periods up to 50 years.

An international framework for incentives for reforestation and afforestation is already in place for Parties to the Kyoto Protocol, see Box 25.3.

#### Box 25.3 Land use change in the Kyoto Protocol

Article 3, paragraph 3 of the Kyoto Protocol requires developed countries to account for afforestation, reforestation minus deforestation, since 1990 in meeting their commitments for the first commitment period. In other words they must take account of forestry activities that increase or decrease forest carbon stocks (or cause other greenhouse gas emissions) since the base year of the Protocol.

The Marrakesh Accords established that afforestation and reforestation would be eligible as project based activities for the CDM. By October 2006 no afforestation or reforestation projects had been registered by the CDM Executive Board, although one reforestation project was requesting registration and two reforestation projects were under consideration. Three afforestation and reforestation methodologies had been approved. Under Joint Implementation (JI), there was one afforestation project at the validation stage, to be hosted in Romania.

The agreement on forest activities has been criticised for its relative complexity, though this was regarded as necessary to reach agreement as the negotiations evolved over time. It is likely to be possible to simplify the inclusion of forestry in future.

#### Changing agricultural practice can store carbon in soils and biomass.

As discussed in Chapter 9, cost effective carbon sequestration from agricultural land use change practices could amount to 1Gt of  $CO_2$  in 2020. When soils are exposed to microbial activity,  $CO_2$  emissions are released. These emissions can be reduced by disturbing the soil less, for example by using conservation tillage techniques and turning land into permanent set-aside.

Carbon emissions can also be reduced by improving the fertility of the soil because this increases the ability of the soil to sequester carbon, for example by using techniques known as conservation tillage, and by setting aside land to return to grassland. Techniques include planting particular crops and trees together to improve soil nutrient levels (agroforestry), erosion control, restoration, crop residue management and crop rotation.

Market based instruments can be used alongside agricultural extension activity to encourage biological carbon sequestration. The Chicago Climate Exchange<sup>29</sup> (CCX) allows participants (companies who have taken on voluntary commitments to reduce emissions) to purchase Carbon Financial Instruments from eligible projects. These eligible projects include reforestation, afforestation and soil carbon offsets. Soil carbon offsets are created through the use of conservation tillage and grass planting. There is a minimum four-year commitment to continuous no-till on enrolled areas. The projects must be enrolled through an intermediary registered with the CCX that serves an administrative and trading representative on behalf of multiple individual participants, known as an "Offset Aggregator". The first sale of an exchange of verified  $CO_2$  offsets generated from agricultural soil sequestration took place in April 2005. By June 2006, approximately 350,000 acres of conservation tillage and grass plantings had been enrolled in Kansas, Nebraska, Iowa and Missouri.

Measures to enhance natural soil fertility and carbon sequestration potential can also have spin-off benefits in the form of reduced need for man-made fertilisers, reducing the need to deforest land, improved water quality and reduced power and fuel requirements to till land<sup>30</sup>. The Nhambita project in Mozambique, described in Box 25.4 provides an example of how these measures formed the basis of a carbon-offsetting project and also helped to reduce poverty.

<sup>29</sup> Source: www.chichagoclimateexchange.com

<sup>&</sup>lt;sup>30</sup> International Soil Tillage Research Organization (ISTRO)

#### Box 25.4 Sustainable agriculture and forestry project in Nhambita, Mozambique

The Nhambita Community project in Mozambique provides an example of the potential for a beneficial relationship between emissions reductions and poverty reduction. The natural habitat of the Gorongosa National Park was deforested and degraded during the country's 16 year civil war. The aim of the Nhambita project is to regenerate the environment, reduce CO<sub>2</sub> emissions and reduce poverty by incentivising local people to adopt sustainable agricultural and forestry practices. The following activities help to achieve these aims:-

- Agro-forestry is the practice of planting special types of trees and crops, such as the pigeon pea nitrogen fixing crop, to improve the fertility of the soil. This increases crop yields, reduces the need to use synthetic fertilisers that produce GHGs, and enhances the natural carbon absorption of the soil. It also saves emissions because by improving the soil fertility, the land can be farmed for longer and there will be no need to deforest other land to convert it to agriculture.
- Afforestation and planting other crops reduces GHG emissions as the biomass grows and sequesters carbon. Local people are paid to plant trees and crops appropriate to the local habitat and maintain the land. The Nhambita Community project has planted 150,000 trees over the last three years. The sustainable harvest of crops and trees provides a supply of fuel wood and other forest products.
- Forest fire fighting limits damage to crops and forest land. The Nhambita community has purchased mechanised fire fighting equipments and earns money for responding to forest fires.

To date there has been limited success in accrediting small-scale sustainable agriculture and forestry initiatives as CDM projects because the transaction costs are too great. The Nhambita community undertakes the sustainable practices described above under contract with Envirotrade, an organisation that brokers the carbon. The carbon credits from this project are independently verified, then purchased by organisations such as the Carbon Neutral Company on behalf of people who want to offset their emissions on a voluntary basis. The sustainable practices adopted by people in Nhambita are estimated to save 90 t  $CO_2$  per hectare.

Source: Girling (2005) and Envirotrade<sup>31</sup>.

#### 25.5 International support for avoided deforestation

Existing international frameworks and processes relevant to deforestation include the United Nations Forum on Forests (UNFF), the International Timber Trade Organisation (ITTO) and initiatives on forest law enforcement, governance and trade (FLEG and FLEGT). There are also forest certification schemes that can be linked to procurement programmes and bilateral and multilateral initiatives.

However there are currently only limited international frameworks that focus upon reduced emissions from deforestation. Action to protect forest incurs costs, requires commitment of resources, and has to compete with other priorities. The pressure for deforestation is greatest in a small number of developing countries, but all countries gain from preserving forests that provide global public goods.

Emissions from deforestation are within the Kyoto Protocol for Annex I countries, but non Annex I countries are where the vast majority of emissions take place. The Marrakesh accords rejected the inclusion of deforestation within CDM projects during the first commitment period, primarily because of concern about the risk that protecting forest in one project area would simply displace deforestation which would just take place elsewhere.

<sup>&</sup>lt;sup>31</sup> www.envirotrade.co.uk

The scale of the problem is daunting. Without prompt action emissions from deforestation between 2008 and 2012 are expected to total 40Gt  $CO_2$ , which alone will raise atmospheric levels of  $CO_2$  by ~2ppm, greater than the cumulative total of aviation emissions from the invention of the flying machine until at least 2025<sup>32</sup>.

Taking action to protect forests is therefore too important to wait until the next commitment period. This means that pilot schemes outside the Kyoto Protocol are necessary. These need not be limited in scope - the more ambitious the reductions, the greater the benefit.

Currently, there are a number of schemes involving governments, companies, NGOs and individuals seeking to protect areas of rainforest. Examples include

#### • Debt forgiveness in return for forest protection

Debt-for-nature swaps are designed to free up resources in debtor countries for conservation activities. The US Government has forgiven debt in exchange for forest protection in 10 countries under the 1998 Tropical Forest Conservation Act. A debt swap involves purchasing foreign debt at a discount and converting the debt into local currency to establish a Tropical Forest Fund, The fund then makes grants to local NGOs engaged in a variety of forest conservation activities. These include research on the protection and sustainable use of local plants and animals, development of sound forest management systems, training of local organizations in forest conservation management, and establishment and maintenance of protected areas. Signed agreements will generate over \$100m over the next 10-25 years.

#### • Using insurance markets to protect forest

Rather than increase premiums, insurance companies can reduce the cost of premiums payouts by improving forest management practice and selection of risk. This needs to be done in parallel with the realignment of forest insurers risk profile. For example the forestry insurance company, ForestRe proposes to use insurance premium criteria to reinforce the benefits from adopting a sustainable forest management system. As such, management is likely to reduce their risks of catastrophic loss, and their premiums will be reduced. It is also exploring linkages to ensure that sound environmental management (including reforestation and watershed management) is required to gain cover for large infrastructure projects, such as refurbishment of the Panama Canal.

#### • International Finance to back national action

National action can be strengthened by the assistance of NGOs and International agencies. For example, the Amazon Regional Protected Area scheme, a collaboration between the Brazilian Government, the Global Environment Facility, the World Bank and the WWF has set up a project to create 18 million ha of Conservation Units. It includes areas where the forest is fully protected, and areas where sustainable exploitation is possible. Rights of indigenous people are respected and there is biodiversity monitoring and funding for protection of parks and reserves. Another example is the proposed \$300m Carbon Partnership between the Nature Conservancy, the World Bank and other partners., This would create a Forest Carbon Fund (FCF) to implement and evaluate a market-oriented incentive programme designed to reduce net deforestation rates by 25% in three to five developing countries over the next decade.

These initiatives offer the opportunity to learn what action is most effective, but they are not sufficient to ensure that forests are protected on a large scale.

#### Carbon markets could play an important part in providing incentives

Bringing deforestation into the broader multilateral mitigation framework would potentially allow trading of credits earned through preserving forests. The proposal by Papua New

<sup>&</sup>lt;sup>32</sup> Calculation using IPPC data and IEA data and forecasts

Guinea with other rainforest nations identifies a possible approach to integrating action to protect forests (see box 25.5)

In the long term, the main advantage of inclusion in a system of deep and liquid global markets for carbon is that this would support large-scale action. However any integration with the carbon market should be managed carefully since bringing in a substantial tranche of new emission reductions, particularly if they are cheap to generate, could destabilise the carbon market. They could for example, represent a substantial disincentive on action to reduce emissions from long-lived energy and transport infrastructure unless national targets in participating countries were substantially increased.

Integration for the first commitment period in the Kyoto Protocol is in any case not possible under the existing agreement because the rules are already set. They do not include any provision in the CDM for reduced emissions from avoided deforestation. Beyond the first commitment period the level of commitments can be adjusted to accommodate the new reduction potential. In the longer term there are reasons to believe that the marginal costs of reducing deforestation will rise and that the technical challenges to include avoided deforestation in carbon markets can be overcome. Early crediting for the second commitment period could be a feature of pilot schemes discussed below.

#### Box 25.5 Compensated Reductions – Proposal by Papua New Guinea and Costa Rica

In the run up to the COP11 meeting in Montreal, Papua New Guinea (PNG) and Costa Rica, on behalf the Coalition of Rainforest Nations<sup>33</sup>, led a move to reconsider approaches to "stimulate action to reduce emissions from deforestation". Their key proposal (commonly known as the PNG proposal) was to develop a mechanism to enable carbon saved through reduced deforestation in developing countries to be traded internationally.

Specifically, a country establishes a national baseline rate of deforestation (converted into carbon emissions) and negotiates a voluntary commitment (over a fixed commitment period) for reducing emissions below the baseline. Any reductions that are achieved below the baseline could then be sold under Kyoto or other carbon markets. No trading would be allowed if emissions were above the baseline in a commitment period.

The proposal has focused attention on how deforestation might be included, either as part of future commitments under the Protocol or under the Climate Change Convention itself. The proposal is now being reviewed by the UNFCCC's Subsidiary Body for Scientific and Technological Advice (SBSTA) to report back for COP13 in late 2007.

#### Challenges to integrating deforestation into carbon markets.

Looking beyond initiatives and project-based approaches in the longer term, there are good reasons to integrate action to reduce deforestation within carbon markets. This is challenging for a number of reasons.

#### • Carbon measurement

Estimating carbon emissions to a uniform standard from forest preservation activities is more difficult than for energy-related projects. This is because the carbon content of forests varies significantly depending on the density, age and type of trees, and the soils. Detection of forest degradation, as opposed to actual deforestation, is particularly challenging. However, standard inventory methods have been developed by the IPCC and a combination of ground based and remote sensing methods is likely to be feasible. Brazil already uses advanced remote sensing methods, which are increasing in effectiveness while falling in cost. Such remote monitoring can also be used to monitor compliance.

<sup>&</sup>lt;sup>33</sup> Submission by the governments of Bolivia, Costa Rica, Nicaragua, and Papua New Guinea, supported by the Central African Republic, the Dominican Republic and the Solomon Islands. The Coalition currently consists of Bolivia, Central African Republic, Chile, DR Congo, Congo, Costa Rica, Fiji, Guatemala, Nicaragua, Panama, Papua New Guinea, Solomon Islands and Vanuatu

#### • Natural/accidental deforestation

Forests can be reduced through natural or accidental causes, such as fires or disease, causing unplanned fluctuations in emissions. Whilst inclusion with carbon markets would incentivise action to reduce the risks, the potential scale of events mean that that the markets would need to allow for this in some way. One approach would be to extend the period over which compliance was assessed, so as to average out fluctuations. The Chicago Climate Exchange<sup>34</sup> dealt with this for their Forestry Carbon Emissions Offsets by creating a carbon reserve pool of 20% of emissions to allow for catastrophic loss, released at the end of the programme. Losses could also be counted against future credits against the baseline or reference level. The way in which this issue is handled will affect credibility and could influence the price at which units are traded.

#### • Ensuring climate benefits

A key challenge is to ensure that emissions reductions are additional. The nature of the drivers of reforestation implies a substantial risk that, if small areas are protected, leakage to other areas could take place and overall emissions would not be reduced. The only way this can be overcome is to have projects over a large enough area to reduce this risk and induce a genuine change to behaviour of the people involved. This means a strategy for action will probably have to be adopted at a country level rather than relying only on local projects, and national baselines are a feature of the current proposed approaches from the Papua New Guinea and the Coalition of Rainforest Nations. The greater the international coverage, the lower the potential for leakage between countries.

#### • Agreeing an equitable basis for participation and incentives

Setting baselines that are regarded as fair will be an important part of any future agreement to extend climate change agreements to include incentives to reduce deforestation, whether by emissions trading, a fund-based scheme or some other approach.

Determining the baseline of emissions from deforestation beyond which tradable credits would be earned will not be easy. Getting the level right may involve assessment of the historical trend and is a technical challenge given variability in deforestation rates year by year and lack of historical data in some countries. Setting a baseline incorrectly could lead to distortion in the level of effort.

As with the inclusion of any new sector, allocated limits would have to be re-examined to make sure they were appropriate, given the extended scope of the trading scheme and the limits and incentives adopted by new participants. Agreeing the terms under which countries can earn carbon credits will require consideration of the rate at which action can earn tradable credits. As discussed in Chapter 22, quota allocation must embody criteria of equity.

A particular challenge, when setting baselines, is how to treat countries that have already implemented policies to avoid deforestation such as China and Costa Rica. Focusing only on current deforestation would mean the countries currently removing forests most rapidly could benefit the most. Deforestation can occur at any time, and the potential returns from doing so, could rise if action elsewhere is successful. Potentially, as highlighted by Stiglitz<sup>35</sup>, the combination of existing incentives in place to plant new forests, but no or insufficient incentives to preserve existing forests, could encourage perverse behaviour with forests being cut down, and then replanted. The result would be an increase in atmospheric carbon and a likely loss in biodiversity.

Under a global scheme, commitments by all countries to preserve natural forests and plant new forests could be rewarded appropriately. The design of a scheme should address the

<sup>&</sup>lt;sup>34</sup> See www.chicagoclimatex.com

<sup>35</sup> Stiglitz (2006)

incentives so that the scheme is effective. Understanding and deciding upon the scale of transfers will be relevant to negotiations.

Finding agreement will need consideration by countries as to how to distribute available resources, and could prove challenging if a scheme were considered to channel excessive flows to a limited number of countries, or at the national level to particular interest groups within countries. This might happen it a situation where the price of carbon was far higher than the cost of avoided deforestation. The difference might be considered rents or pure profits. Discounting and taxing credits offer options to handle the creation of excess rents.

### Early action can reduce emissions significantly and allow learning to understand how to successfully address challenges arising from large-scale action.

International support for action by countries to prevent deforestation should start as soon as possible. Action starting with a few countries could start to turn the tide, and allow learning from the experience gained. In this way implementation can be used to refine and strengthen action as more countries choose to participate.

Since the rules for the first commitment period are already set, and do not include provision to credit reduced emission from deforestation, and there are difficulties with an immediate integration of deforestation into global markets, there is a need for pilot schemes. These pilot schemes will have to be separate from carbon markets in the first commitment period under the Kyoto Protocol, although the possibility for early crediting for the second commitment period exists.

The important step is to establish pilots to gain practical experience. Pilot schemes could be based on funds with voluntary contributions from developed countries, businesses and NGOs, This approach could also be an alternative to access to carbon markets for the longer term. Fund-based and market-based approaches largely share the preconditions just identified so it is not be necessary to make a final decision at the pilot stage. Practical experience will be needed for integration into global carbon markets or maintaining separate schemes.

Longer-term alternatives to inclusion in the carbon markets, by maintaining a separate but complimentary approach, offer the possibility of being more closely targeted on reducing deforestation and the issues associated with it. These alternatives might deliver savings more cheaply, depending on the long-term carbon price and the level of incentive required. These include:

#### • Specialised funds

The advantage of specialised funds is that they can be targeted and directed to where they can provide most benefit. The stand-alone nature of protecting forests – there are few direct tradeoffs with other forms of mitigation -make it suitable for focused funds. A fund could work at country level, offering tailored support that provides resources at the outset of a programme and incentives to encourage success. It could also allow countries to generate resources for successfully tackling poverty and the other underlying drivers. The proposal by Brazil, see Box 25.6 could be developed into a specialised fund.

#### Box 25.6 Brazilian proposal of voluntary scheme<sup>36</sup>

At the UNFCCC Workshop in Rome in August 2006 Brazil proposed a scheme to offer positive incentives to developing countries that voluntarily reduce the greenhouse gas emissions from deforestation.

This would be a voluntary arrangement in the context of UNFCCC, that does not generate future obligations, and would not count towards emissions reductions commitments of Annex I countries. There would be a reference emission rate based upon previous deforestation rates, which would be periodically updated. This would allow annual or periodical emissions from deforestation to be compared to the reference level with standard values of carbon per hectare. Countries could earn credit, or debits (deducted from future incentives), with incentives distributed, according to the ratio of emissions reductions achieved.

This scheme has several elements in common with the Rainforest Coalition proposal - with the crucial difference that funding will be outside carbon markets. The proposal is that developed countries voluntarily share the cost of the scheme.

Targeting funding could allocate resources to individual country programmes depending on the opportunity costs faced, and could sharpen incentives. This could be better than a simple fixed global rate, which, depending on the level, could cost more overall or reduce the overall amount of action.

An example of a specialised fund for forests is the BioCarbon Fund, created in 2004 as a private sector trust managed by the World Bank. So far, the Fund is committed to a diversified portfolio of 23 projects worth \$54m. Examples of the types of projects financed include, restoring forest ecosystems by connecting forest fragments with corridors, agroforestry projects, planting trees and improved forest management to enhance carbon storage.

#### Establishing separate markets for forest credits

A particular form of funding that could also be explored in the pilot phrase could be delivered through markets for biodiversity credits or deforestation credits. These credits would operate in a similar way to carbon credits, with demand coming in from those who wanted to invest in forestry projects linked to corporate social responsibility or other goals.

The credits could recognise a wider range of benefits than just avoided emissions. They could, for example, be based on the area of forest protected rather than complex measurement of carbon saved. If the credits were non-fungible with carbon finance, emissions reductions need not be the denomination, and it would not be necessary to look for parity with the global carbon price.

<sup>&</sup>lt;sup>36</sup> Presentation by Mr. Joao Paulo Ribeiro Capobianco to UNFCCC Workshop on Reducing Emissions from Deforestation in Developing Countries, Rome 30 Aug to 1 Sept 2006 "Positive incentives to reduce emissions from deforestation in developing countries: Views from Brazil"

#### References

Alston, L.J., G.D. Lipecab and B. Mueller (2000): 'Land reform policies, the sources of violent conflict, and implication in deforestation in Brazilian Amazon', Journal of Environmental Economics and Management **39** (2): 162-188

Baumert, K.A., T. Herzog and J. Pershing (2005): 'Navigating the numbers: Greenhouse gas data and international climate policy'. Washington, DC: World Resources Institute.

Chunquan, Z., R. Taylor and F. Guoqiang (2004): 'China's wood market, trade and the environment', Washington, DC: WWF/Science Press USA Inc.

Food and Agriculture Organization of the United Nations (2005a): 'Global Forest Resources Assessment 2005: Progress towards sustainable forest management' Washington, DC: United Nations.

Food and Agriculture Organization of the United Nations (2005b): 'State of the world's forests', Washington, DC: United Nations.

Grieg-Gran, M. (2006): 'The cost of avoiding deforestation' – report prepared for Stern Review, International Institute for Environment and Development.

Girling, R. (2005): 'We're having a party', Sunday Times Magazine, July 3<sup>rd</sup> 2005.

Kremen, C., J. O. Niles, M. G. Dalton, et al. (2000): 'Economic incentives for rain forest conservation across scales', Science **288**(5472): 1828 – 1832, June.

F.D. Merry, P.E.Hildebrand, P. Pattie and D.R. Carter (2002): 'An analysis of land conversion from sustainable forestry to pasture: a case study in the Bolivian Lowlands'. Land Use Policy **19**: 207-215

Minten, B. and P. Méral (2005): 'International trade and environmental degradation: A case study on the loss of spiny forest cover in Madagascar', in Minten, Bart, eds.Trade, Liberalization, Rural Poverty, and the Environment: the Case of Madagascar, Washington, D.C: WWF.

Moser, C., C.B. Barrett, and B. Minten (2005): 'Missed opportunities and missing markets: Spatio-temporal arbitrage of rice in Madagascar'. SAGA Working Paper. 180. New York: Cornell and Clark Atlanta Universities.

Kindermann, G., M. Obersteiner and E. Rametsteiner (2006): 'Potentials and cost of avoided deforestation', presentation made at the Workshop on Reducing Emissions from Developing Countries, Bad Blumau, Austria, May.

Prentice et al. (2001): 'The carbon cycle and atmospheric CO<sub>2</sub>', in Climate Change 2001: The Scientific Basis. Contribution of Working Group I to the Third Assessment Report of the Intergovernmental Panel on Climate Change [Houghton J. et al. (eds.)]. Cambridge: Cambridge University Press.

Priyadi, H., P. Gunarso, P. Sist and H. Dwiprabowo (2006): 'Reduced-impact logging (RIL) research and development in Malinau research forest, East Kalimantan: a challenge of RIL adoption', Proceedings ITTO-MoF Regional Workshop on RIL Implementation in Indonesia with Reference to Asia-Pacific Region: Review and Experiences, I. Gusti Made Tantra, E. Supriyanto (eds.). Bogor: ITTO and Center for Forestry Education and Training, Ministry of Forestry, pp 153-167.

Shively, G. and S. N. Pagiola (2004): 'Agricultural intensification, local labor markets, and deforestation in the Philippines', Environment and Development Economics **9**: 241-266

Sohngen, B. (2006): 'Cost and potential for generating carbon credits from reduced deforestation', presentation made at Workshop on Reducing Emissions from Developing Countries, Bad Blumau, Austria, May.

Stiglitz, J.E., (2006): 'Making globalization work', New York: WW Norton.

UNDP (2001): 'World Energy Assessment: Energy and the challenge of sustainability', New York, UNDP.

World Bank (2006): 'At Loggerheads? Agricultural expansion, poverty reduction, and environment in the tropical forests', Washington, DC: World Bank.

#### 26 International Support for Adaptation

#### Key Messages

Adaptation efforts in developing countries must be accelerated. Adaptation is essential to manage the impacts of climate change that have already been locked into the climate system.

The poorest developing countries will be hit earliest and hardest by climate change, even though they have contributed little to causing the problem. The international community should support them in adapting to climate change. Without such support there are serious risks that development progress will be undermined.

Transfers to developing-country governments and civil society will be necessary to support adaptation. Additional costs to developing countries of adapting to climate change could run into tens of billions of dollars. Donors and multilateral development institutions should mainstream and support adaptation across their assistance to developing countries.

Public-private partnerships for climate-related insurance can help to support adaptation. At the household level, remittances are likely to have an important role in supporting autonomous adaptation.

The international community should also support adaptation through investment in global public goods, including:

- Improved monitoring and prediction of climate change;
- The development and deployment of drought- and flood-resistant crops;
- Methods to combat land degradation;
- Better modelling of impacts.

In addition, efforts should be increased to improve mechanisms for improving risk management and preparedness, disaster response and refugee resettlement.

The scale of the challenge makes it more urgent than ever for developed countries to honour their existing commitments - made in Monterrey 2002, and strengthened at the EU in June 2005 and at the G8 Gleneagles meeting in July 2005 - to double aid flows by 2010. Strong growth and development will enhance countries' ability to adapt.

Strong and early mitigation has a key role to play in limiting the long- run costs of adaptation. Without this, the costs of adaptation will rise dramatically.

#### 26.1 Introduction

Adaptation is different from mitigation in two key respects: first, it will in most cases provide local benefits, and second, these benefits can be realized without long lead times (as discussed in Chapter 18). As a result, private actors - households, communities and firms - will carry out much adaptation on their own, without the active intervention of policy, in response to actual or expected climate change. People in even the smallest and poorest developing countries would benefit from any action they undertake to adapt their economies and societies in ways that make climate change less costly to them.

However, there are many barriers to effective adaptation – ranging from a poverty-driven low adaptive capacity to market failures, such as incomplete information. Government policy and support will therefore be critical in assisting and complementing individual responses, as set out in Part V. But governments in turn will require support from the international community. As Chapter 2 notes, the poorest countries are the most vulnerable to the impacts of climate change *and* are particularly short of the resources required to manage a changing climate. The ethical foundations for this support were discussed in Chapter 2. Briefly they are (i) that common humanity points to support for the poorest members of the world community, and to efforts to build a more inclusive society, (ii) the historical responsibility of industrialised

countries for the bulk of GHGs concentrations, and (iii) a common interest in avoiding the instabilities that could arise from the transfer of the dislocation of climate change.

The developed world should provide support for adaptation, including through existing aid delivery mechanisms for development and investment in global public goods. Under Article 4.8 and 4.9 of the UNFCCC, the least developed countries are recognized as being among the most vulnerable to the adverse impacts of climate change, and all signatory countries are obligated to help developing countries adapt. Furthermore, many developed countries have acknowledged that there is a strong case for assistance. At the ninth Conference of the Parties (COP), Canada, the EU, Iceland, New Zealand, Norway and Switzerland reconfirmed an earlier pledge of \$410 million by 2005 for the Special Climate Change Fund (SCCF) and the Least Developed Country Fund (LDCF).<sup>1</sup>

This chapter is divided into four broad issues that will require international collective action: honouring and improving current international commitments to assistance for development and, specifically, adaptation to climate change (Section 26.2); recognising and facilitating the role of international private financing for adaptation (Section 26.3); promoting and providing global public goods (Section 26.4); and improving international support for disaster risk reduction (Section 26.5).

#### 26.2 International assistance for adaptation

The scale of the challenge posed by climate change and adaptation makes it more urgent than ever that donor countries honour their commitments - made in Monterrey 2002, and strengthened at the EU in June 2005 and at the G8 Gleneagles meeting in July 2005 - to double aid flows by 2010.

As Part V explained, autonomous adaptation may consist of a single farmer changing crop varieties or changing planting dates, at the most basic level, to moving production or distribution facilities, or even leaving a country/region entirely. A major role of governments in tackling climate change will be to ensure that the private sector has the tools and incentives necessary to adapt autonomously. Helping people to build and develop their human capacity through investment in health and education, facilitating growth and diversification, and encouraging general development will be critical in supporting individual action to adapt. In addition, there will be an important role for Government:

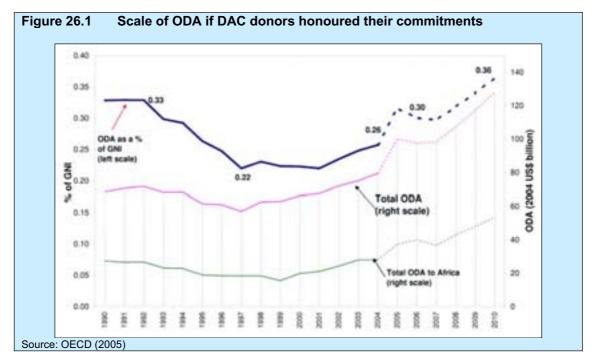
- Providing and disseminating information about climate change, and its likely impacts;
- Providing the additional services, and infrastructure investment that may be required to manage and prevent the impacts of climate change. For example, better water management, flood defences and agricultural extension services.

For developing countries, and especially the poorest developing countries, adaptation to climate change will substantially raise the costs of some investments, and may also require investments in new areas. These new demands will place pressure on already very scarce public resources. Meeting the Millennium Development Goals already requires international assistance to support action by developing countries. Climate change – and the need for adaptation - will pose an additional challenge for countries' growth and poverty reduction ambitions.

A major aspect of accelerating adaptation should be implementing good development practice. As Chapter 20 argued, many actions to promote growth and development should also help to reduce the vulnerability of developing countries to climate change and raise their ability and capacity to adapt. Scaling up development assistance will therefore be essential. And the developed country commitments to increase overall ODA - made at Monterrey in 2002, and reaffirmed at the G8 summit in Gleneagles in July 2005 - will therefore take on an even greater importance. The recent DFID White Paper on eliminating poverty summarises those historic commitments: donor countries pledged to "increase aid by \$50 billion a year by

<sup>&</sup>lt;sup>1</sup> Nevertheless, many developing countries still believe too little is being done. For example, at Montreal in 2005, Bangladesh, suggested a shift from the politics of aid to one of legal obligation where there could be `compensation for damages due to unavoidable adverse impacts of climate change', and suggested that `if voluntary obligations are not working then binding commitments might be necessary to secure adequate funds.'

2010, with \$25 billion of that to go to Africa; cancel debt worth another \$50 billion; and provide AIDS treatment to all who need it by 2010".<sup>2</sup> (See Figure 26.1 below). ODA from DAC donors alone could double between 2004 and 2015 if the commitments and EU targets for 0.7% GDP in ODA by 2015 are met. So far, five DAC donors have met the 0.7 ODA/GNI ratio, and five others have announced timetables to meet this target.<sup>3</sup>



Recent increases in the efficiency of aid should make these flows more effective in helping recipient countries to tackle the additional challenge of adaptation. As emphasized in the Commission for Africa report, three sets of factors have increased aid efficiency over the past decade or more: (i) improvements in policies, governance, and investment climate in recipient countries; (ii) aid allocations that have shifted more resources to countries that can use them well; and (iii) better quality of aid delivery.<sup>4</sup> In addition, the projected phase-in of aid increases over several years will also make it easier for recipients to use aid efficiently.

Looking to the future, and as set out in Part III, the international community should also recognise the crucial role of mitigation in limiting the potential damage from climate change. Without strong and early mitigation, the long-run costs of adaptation will rise sharply, and substantial additional resources will be necessary to finance this and to realise the internationally agreed poverty reduction goals.

# To complement the broader increases in development budgets, a range of different funds have been developed under the UNFCCC to develop and integrate approaches to adaptation.

The main mechanisms for supporting adaptation are donor contributions to the Global Environment Facility (GEF) special funds for adaptation, the Adaptation Fund, and ODA and concessional lending of which a very small proportion (significantly less than 1%) is specifically focused on adaptation.<sup>5</sup> (See Box 26.1). World Bank (2006a) estimates of the costs of adaptation in developing countries are in the tens of billions of dollars (discussed in Chapter 20). Contributions to dedicated adaptation funds are projected to amount to between \$150 - \$300 million per year. In this context, the World Bank recently recognised the essential role of the International Financial Institutions in "ensuring that maximum impact is obtained from these funds by mainstreaming appropriate assessment and response to climate risk in the global development portfolio".<sup>6</sup>

<sup>&</sup>lt;sup>2</sup> UK Department for International Development (2006a)

<sup>&</sup>lt;sup>3</sup> Additional ODA growth will come from non-DAC donors who are growing in importance.

<sup>&</sup>lt;sup>4</sup> Commission for Africa (2005). See Chapter 9 Where will the money come from: Resources

<sup>&</sup>lt;sup>5</sup> World Bank (2006a)

<sup>&</sup>lt;sup>6</sup> World Bank (2006a:46)

International support to manage the effects of climate change will be significantly more effective if it fits with the rest of the international ODA architecture. This includes the Paris Declaration on Aid Effectiveness that focuses on the need to develop and reinforce national development plans, strategies and budget processes.<sup>7</sup>

<sup>&</sup>lt;sup>7</sup> Key principles include: ownership, alignment, harmonisation, managing for results, accountability and governance. <u>www.oecd.org/dataoecd/11/41/34428351.pdf</u>.

#### Box 26.1 Existing sources of dedicated funding for adaptation

A range of funding streams is available to support adaptation in developing countries:

#### GEF and associated funds

To help countries adapt to the adverse impacts of climate change, the Global Environment Facility (GEF) supports projects that reduce countries' vulnerability to climate change impacts and helps them build adaptive capacity. The GEF has adopted a three-stage approach to adaptation:

- Stage I: *planning* through studies to identify vulnerabilities, policy options, and capacity building.
- Stage II: *identifying measures to prepare* for adaptation and further capacity building.
- Stage III: *promoting measures to facilitate adaptation*, including insurance and other interventions.

GEF resources (established under the Climate Convention) include:

**Least Developed Country Fund (LDCF):** The GEF established the LDCF to address the extreme vulnerability and limited adaptive capacity of Least Developed Countries (LDCs). The LDCF initially supported preparation of National Adaptation Programmes of Action (NAPAs). To date, a majority of LDCs have received funds to prepare their NAPAs, many of which are now close to completion. The NAPAs conclude with a list of prioritized project profiles to be subsequently implemented with support from the LDCF. Pledges and contributions to the LDCF amount to \$89 million as of April 2006.<sup>8</sup>

**Special Climate Change Fund (SCCF):** Adaptation activities to address the adverse impacts of climate change have top priority for funding under the SCCF, which is aimed at supporting activities in adaptation, technology transfer, economic diversification, and energy, transport, industry, agriculture, forestry, and waste management. The SCCF addresses the special needs of developing countries in long-term adaptation, with priorities given to health, agriculture, water and vulnerable ecosystems. To date, \$45 million has been pledged in contributions to support adaptation and the transfer of technology.<sup>9</sup> There is currently a lack of agreement over the operational guidelines on economic diversification for this fund that has proved to be a constraint.<sup>10</sup> This issue relates to whether oil-producing countries should be compensated for lost revenues as a result of global agreement on reducing carbon emissions.

Neither fund is subject to the resource allocation framework of the main GEF Trust Fund and may receive between \$100 million to \$200 million per annum in donations.

#### Adaptation Fund

With the entry into force of the Kyoto principle, a 2% levy on most Clean Development Mechanism (CDM) transactions will be directed to an adaptation fund. The size of funding this will generate depends on both the extent to which the CDM is used and the carbon price (discussed in Chapter 23). The World Bank (2006a) has estimated that the Adaptation Fund will generate funding in the range of \$100-\$500 million through to 2012. The priorities and management of the Adaptation Fund is still being negotiated.

Procedures for accessing international funding streams should be simple and transparent to ensure easy access by developing countries. Some commentators have suggested that the current adaptation funds should be unified and the process for access simplified to facilitate uptake by developing countries.<sup>11</sup> The role and demand for these funds should be kept under review to ensure that they are well placed to develop approaches to adaptation, are adequately resourced, and support the overall goal of ensuring that the pressures and risks posed by climate change are taken into account across all aspects of development.

<sup>&</sup>lt;sup>8</sup> World Bank data

<sup>&</sup>lt;sup>9</sup>World Bank data, as of 25<sup>th</sup> September, 2006

<sup>&</sup>lt;sup>10</sup> World Bank (2006a)

<sup>&</sup>lt;sup>11</sup> For example Burton (2005), Huq (2006), Bouwer and Aerts (2006)

#### New mechanisms to raise additional funding for development have also been proposed, with proposals for funding streams earmarked to particular activities, including adaptation.

A variety of additional mechanisms to scale up international funding for development have been proposed.<sup>12</sup> For example, the French government is introducing an air ticket tax linked to funding for HIV/AIDS. A number of specific suggestions have been made for mechanisms earmarked for adaptation. Box 26.2 summarizes briefly some of those options.

#### Box 26.2 Some alternatives for new dedicated funding streams for adaptation

A number of commentators have suggested possible dedicated financing mechanisms for adaptation in developing countries:

Levies on Joint Implementation Projects: As noted above, a 2% levy is applied on projects included within the CDM. This levy could apply also to Joint Implementation projects undertaken in transition countries. However, it should be noted that the existing levy has a perverse effect: while supplying funds for adaptation, the levy reduces the incentive for the private sector to invest in mitigation in developing countries and thus, ultimately, countries will have to adapt further.13

Adaptation levy: Some commentators have proposed the use of adaptation levies.<sup>14</sup> In particular, they suggest an air ticket levy may be particularly relevant given the low levels/exemptions from taxation from which it has benefited historically, and the projected growth in aviations emissions.<sup>15</sup> Such a levy could distinguish between short- and long-haul flights and classes of travel, and could be argued to have advantages on grounds of both equity (taxing "luxury" emissions rather than "survival" emissions) and efficiency (using a price instrument rather than quantity).<sup>16</sup> This type of levy would help to create disincentives to emit GHGs. The idea, which has been mooted by various commentators, has already been put into practice in the context of funding for health and education, among other sectors. The UK and France have recently made announcements in this area. France began collecting an air ticket levy in July 2006 and expects it to generate annual revenues of euros 200 million. They will hypothecate part of the duties raised to provide a long-term source of funding to an international drug purchase facility called UNITAID. The UK has an existing air ticket tax - the Air Passenger Duty – and some of the revenue from this will be allocated to the International Financing Facility for Immunisations (IFFIm).<sup>17</sup>

Auctioning of emissions permits: If auctioning were used to allocate some of the permits to emit GHGs, it would be theoretically possible to apportion a part of the auctioning revenue to help fund adaptation. There will, however, be many calls on the revenue that this generates. Finance Ministers will have to take decisions with regard to priorities, what will achieve the best value for money and the likely effects on the economy as a whole.

A new GDP-based levy on Annex 1 countries: Some commentators have suggested that a new levy on Annex 1 countries, set at a fixed percentage of GDP and allocated to adaptation, would be one way to give a clear funding commitment under the UNFCCC.<sup>18</sup> This option should be distinguished from using ODA increases, since this levy would provide a separate dedicated funding stream.

<sup>&</sup>lt;sup>12</sup> Atkinson (2004)

<sup>&</sup>lt;sup>13</sup> This assumes that the CDM levy is kept - from an efficiency perspective it would be better to remove the levy from the CDM entirely.

Mueller and Hepburn (2006).

<sup>&</sup>lt;sup>15</sup> According to the IPCC (1999) this amounts to up to 15% of global emissions by 2050.

<sup>&</sup>lt;sup>16</sup> Benito Mueller (2006)

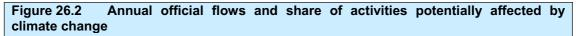
<sup>&</sup>lt;sup>17</sup> The IFFIm will use up-front long-term financial commitments from donors to provide additional resources more quickly and predictably.

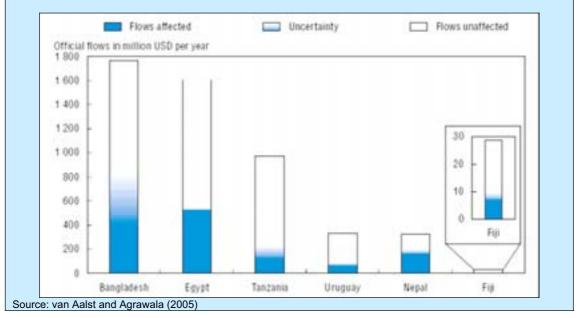
Bouwer & Aerts (2006)

While some of these options may have potential, they all suffer from the disadvantages common to all dedicated funds. Public finance principles would generally militate against the earmarking of revenues, on the grounds that it prevents efficient resource allocation across government. Dedicated funding sources could also make it harder to mainstream adaptation, if the funded activities are viewed as being outside the normal budgetary process. Given the far-reaching nature of the adaptation challenge, stand-alone funds and activities financed by supplementary levies and divorced from overall development budgets might make more difficult the task of integrating adaptation into the mainstream of development and its funding. Any additional funding for adaptation should therefore aim to feed into normal budgetary processes, and clearly within national development plans.

## Donors should mainstream adaptation across their development programmes, to address the affects of climate change in all countries and sectors.

Chapter 20 discussed the importance of national governments integrating adaptation into their budgets and programmes. The same is true for donors - there is a role for the international community, including the development banks, in working with partner countries to promote a coherent response to climate change. A major aspect of accelerating adaptation should therefore be ensuring that development projects take account of climate change. An OECD analysis of ODA flows to six developing countries indicates that a significant portion of this aid is directed to activities potentially affected by climate risks, including climate change. Estimates range from as high as 50-65% of total national aid flows in Nepal, to 12-26% in Tanzania.<sup>19</sup> This is illustrated in Figure 26.2.





The international community has an important role in assisting countries as they develop their national development strategies (or poverty reduction strategies) to take account of adaptation across all government departments. Linked to this, the group of 50 LDCs have been asked to prepare National Adaptation Programmes of Action (NAPAs, discussed in Chapter 20). Effective NAPAs should help to ensure that national development strategies reflect adaptation priorities, and also help in the allocation of resources for adaptation. To date, five countries (Bangladesh, Bhutan, Malawi, Mauritania, and Samoa) have completed their NAPAs, and the costs of the priority projects they have identified total \$133 million. Whilst NAPAs are useful in identifying funding priorities, it is important that the priorities they highlight are factored into broader national planning to ensure they are sustainable and effective – especially where they involve long-term investment decisions. For example,

<sup>&</sup>lt;sup>19</sup> van Aalst and Agrawala (2005)

improving the resilience of drainage systems to the effects of climate change should be considered in the context of overall urban planning.

#### 26.3 The role of international private financing for adaptation

## Private-sector financing for adaptation will come not only from domestic firms and households, but also potentially from international sources.

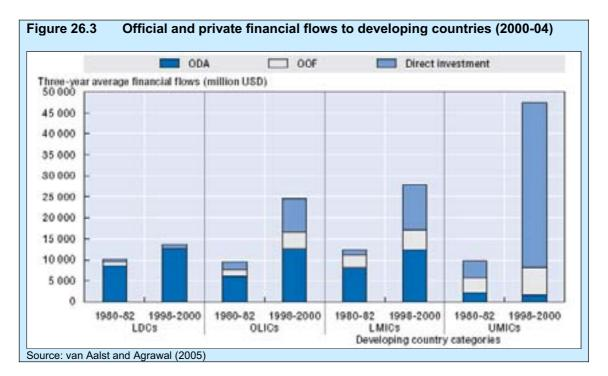
Remittances are the largest source of external financing in many developing countries. In 2005, remittance flows are estimated to have exceeded \$233 billion globally, of which developing countries received \$167 billion. Unrecorded flows amount to an additional 50% of the recorded flows.<sup>20</sup> In Ghana, for example, remittances account for 10-15% of national income compared with 3% from foreign investment, whilst in Bangladesh the wealth of the diaspora and the prevalence of migrant labour have led to remittances totalling \$3.6billion in 2005, more than double ODA.<sup>21</sup> Remittances are especially important in times of crisis where they can provide very rapid and targeted financial assistance to those affected by climatic events and other crises. Banks and money transfer companies recorded sharp rises in remittances sent to the areas affected by the Pakistan earthquake and Asian tsunami immediately following those events, with increases of up to 400% in some cases. Because remittances usually accrue at the household level, they may be particularly important in funding autonomous adaptation of households.

Both private and public sector actions are needed to further unlock the potential of remittances to support adaptation. For example through making financial services, including remittance transfers, more accessible and better tailored for low-income senders and recipients. The public sector needs to ensure that favourable policies and legal environments are in place to encourage low value remittances to flow through licensed remittance providers (rather than informally), and that developing country payment systems are sufficiently well developed to distribute remittance flows efficiently and equitably to low income recipients too, who may not yet be banked with a country's largest banks.

Foreign direct investment (FDI) has also become important in many developing countries, particularly those in the upper middle-income category. While FDI flows will continue to be driven by the profit motive, they may - in some instances – also help to meet the incremental investment costs of adaptation. This may be the case, if, for example, the host country has regulatory requirements in place (such as building codes and standards for infrastructure). In such circumstances, foreign investors have the potential to demonstrate new ideas and technologies for dealing with and accelerating adaptation. The significance of FDI in facilitating and supporting adaptation will, however, vary between developing countries according to the scale of flows. Official flows, in the form of grants and loans, are much more significant for low-income countries, as demonstrated in Figure 26.3, and thus a higher priority area for integrating into development activities.<sup>22</sup>

<sup>&</sup>lt;sup>20</sup> World Bank (2006b). Remittance flows are defined as the sum of workers' remittances, compensation of employees, and migrant transfers in the balance of payments statistics collected by the IMF.
<sup>21</sup> IMF (2005)

<sup>&</sup>lt;sup>22</sup> van Aalst and Agrawala (2005)



# Public-private partnerships, which harness the power of the market for public goals, are an attractive mechanism for supporting adaptation. Donors are beginning to use PPPs to promote the development and use of climate-related insurance markets in developing countries. There is great potential for expansion in this area.

It is crucial to develop insurance markets that can spread the growing climate-change risks, especially away from the most vulnerable households and countries. Part V discussed the importance of national-level action to develop such markets, but this action will require international support. Scale is crucial for insurance to be effective in reducing risk, because of the benefits of diversification across individuals and communities with uncorrelated risks (through re-insurance, for example). International risk-sharing mechanisms can also help in providing an element of subsidy for the poorest people and the poorest countries.

One approach to providing this international support is through public-private partnerships (PPP), which unite public institutions, private companies, and NGOs in an attempt to meet public goals by harnessing private efficiency and resources. A new example of such PPPs in the area of insurance is the Global Index Insurance Facility (GIIF), now being set up by the World Bank and the EU. This will help countries to access insurance markets for weather and natural disasters.

The GIIF will combine private and donor capital to support index-based insurance schemes (like weather derivatives) in developing countries. This risk-taking entity would originate, intermediate and underwrite indexable weather, disaster and commodity price risks in developing countries. The GIIF would lower the entry barrier to international insurance markets by pooling smaller transactions, thereby scaling up the transfer of risk from developing countries to those better able to carry these risks. At the local level the GIIF will promote capacity development of the financial sector. Current estimates are that annual risks totalling \$0.2 - \$11.7 billion could be transferred to the market. A rough potential GIIF pipeline overview, based only on the projects led by the World Bank, suggests overall expected volumes of risk of \$136 million in 2006, \$214 million in 2007, and \$302 million in 2008.<sup>23</sup> Adoption of index-based insurance schemes will be more straightforward in those developing countries with relatively more sophisticated and deep financial systems (such as in South East Asia). The GIIF could help to stimulate adoption of insurance schemes in low-income countries, though may need to be supplemented with publicly-funded technical assistance.

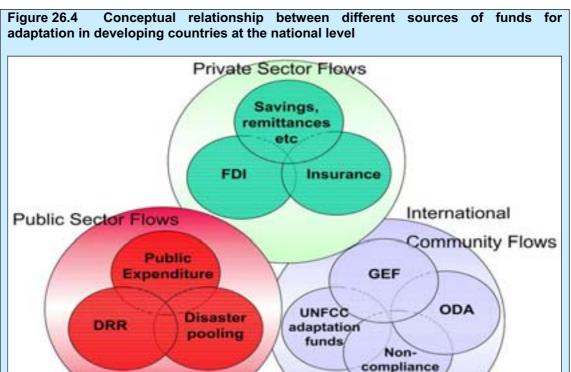
<sup>&</sup>lt;sup>23</sup> CRMG (2006)

### Part VI: International Collective Action

One concern about using market-based insurance mechanisms to share risk is that the poorest households and countries will not be able to afford the premiums. Specific support to address weaknesses in developing countries' financial markets - for example, through technical assistance and capacity building - can help to tackle gaps in the domestic market. Precedents already exist for donor-supported insurance mechanisms; for example, the World Bank provides low-interest capital backup to the (public-private) Turkish Catastrophe Insurance Pool (TCIP) to make it affordable to property owners. Such initiatives can be on a local level (the Ethiopian weather derivatives, for example), a national level (as with the TCIP), or regional level (as has been proposed for the Caribbean states). Again, it is essential for any scheme to include incentives for participants to reduce their risks and, in the process, accelerate adaptation (as discussed in Chapters 19 and 20).

While this section has focused on PPPs supporting development of insurance markets, the PPP approach can be used elsewhere for adaptation as well. To date, most PPP efforts have been limited to mitigation activities to reduce GHGs. A key area in which to explore PPP would be the development of climate-resilient crops. Experience from previous publicly supported crop research demonstrates the efficacy of this public-private approach. During the Green Revolution of the 1960s through 1980s, most crop research in wheat and rice particularly was financed by the public sector; now the majority is in the private sector. However, many advances are still prompted by publicly-funded research at universities and research institutions.

Figure 26.4 below summarizes current funding sources for adaptation from the public and private sectors and the international community.



funds

Source: Adapted from Bouwer & Aerts (2006)

#### 26.4 Global public goods

## In addition to providing financing directly to developing countries, the international community should invest in global public goods for adaptation.

Section 26.2 focused on mechanisms for direct international funding of the increased adaptation costs in developing countries. Given the arguments about mainstreaming, the key recommendation is for rich countries to deliver on their overall aid commitments. But there is much more that the international community can, indeed should, do to accelerate adaptation.

Ensuring global public goods (GPGs) are adequately financed will be especially important. While most adaptation measures will be at the individual, community, and country level, there are some global activities supporting adaptation where international co-ordination will be appropriate. These will tend to be characterized by benefits that can be shared widely at little cost, have economies of scale, and do not differ greatly across countries, so that the public good has international reach. Three important areas for global public good investment are discussed here:

Monitoring, forecasting, and researching climate change: Adaptation will depend on comprehensive climate monitoring networks, and reliable scientific information and forecasts on climate change - a key global public good. Chapter 20 argued that developingcountry governments should provide information to their own citizens but currently lack the capacity to do this, demonstrated by the shortage of weather watch stations. The international community should therefore support global, regional and national research and information systems on risk, including helping developing-country governments build adequate monitoring and dissemination programs at the national level. Priorities include measuring and forecasting climatic variability, regional and national floods, and geophysical hazards.<sup>24</sup> International networks of scientific organisations could enhance collaboration across national borders, such as the Global Climate Observation Systems (which are projected to cost \$62 million over 10 years). Following the Commission for Africa report, the G8 committed at Gleneagles in 2005 to help Africa obtain full benefit from the Global Climate Observing System with a view to developing fully operational regional climate centres in Africa. It is estimated that \$200 million over 10 years is required for the Climate for Development in Africa programme; so far, very few pledges have been committed. As another example of possible GPG contributions in this area, the UK's Hadley Centre has developed a portable version of its Regional Climate Model, which is freely available for researchers in developing countries to run on standard computers.<sup>25</sup>

• **Research to improve crop resilience and reduce GHG emissions from agriculture:** The Consultative Group for International Agricultural Research (CGIAR) has proposed a new global challenge program that couples advances in agricultural science with research to mitigate climate change and adapt agriculture to its anticipated effects. That research could focus on development of rice varieties and water-management practices that reduce methane emissions; and crop varieties that resist higher temperatures, tolerate greater disease and insect pressures. They also need to withstand exposure to drought and excess water. Research is also needed into more efficient use of nitrogen fertilizers; simpler and more accurate ways to measure soil carbon; and farming systems that sequester carbon more effectively.<sup>26</sup> Such GPG investments have the potential for very high returns: evaluation research has estimated that the \$7.1 billion (in 1990 US\$) invested in CGIAR in the past has had a benefit-cost ratio of at least 9.0.<sup>27</sup> This type of research, particularly when coupled with the objective of strengthening national agricultural research systems, is highly valuable to developing countries. Box 26.3 describes the beneficial effects of research into improving rice plants and better use of fertiliser which enables positive adaptation by increasing rice yields in a changing climate. This is also an important example of an activity that combines both

<sup>&</sup>lt;sup>24</sup> Benson and Clay (2004)

<sup>&</sup>lt;sup>25</sup> <u>http://precis.metoffice.com</u>

<sup>&</sup>lt;sup>26</sup> http://www.cgiar.org/impact/global/climate.html

<sup>&</sup>lt;sup>27</sup> Under the plausible assumption the benefits will continue at present rates through 2011, the ratio rises to 17.3. Raitzer (2003)

adaptation and mitigation benefits as the outcome contributes to a reduction in GHG emissions.

#### Box 26.3 Adaptation and mitigation in rice production

Research into new rice plants could produce greater resistance to the changing climate and better grain quality. Wetland rice agriculture is also a major source of methane emissions due to anaerobic (without oxygen) decay of organic material caused by extended flooding periods. Higher yielding rice plants could utilise more carbon in its growth and hence reduce its emissions of methane. These higher yielding plants could also sequester more atmospheric  $CO_2$  and utilize fossil fuel-based fertilisers more efficiently. New rice varieties could also yield higher revenues for rice farmers: for example, using one new rice variety, IR36, released in 1976 and planted on 11 million hectares in Asia in the 1980s, produced an additional 5 million tons of rice a year, boosting rice farmers' incomes by \$1 billion.

Changes in fertilser use can also have the dual benefit of reducing nitrogen oxide emissions from fertilisers and reducing indirect emissions from producing and transporting it. Rice plants can use the higher  $CO_2$  concentrations in the atmosphere to their advantage by assimilating more carbon and using it to produce higher yields. However this  $CO_2$  uptake effect can only be used when the plant has a sufficient nutrient supply. Site Specific Nutrient Management (SSNM) is an approach to application of fertilisers that uses the local characteristics of the land to determine how fertilisers should be applied. Balanced fertilisation, as developed under SSNM could improve nutrient supply using 30-40% less nitrogen fertiliser.

Initial evaluations of the use of SSNM in a large number of farmers fields in Asia finds significant environmental and financial benefits of SSNM over a range of fertiliser and rice prices. The costs associated with SSNM include additional time requirements for farmers' decision-making, but no significant up-front investment costs. In many rice growing countries fertilisers are subsidised, so lower use would also bring savings to the public finances: for example, in Indonesia the government spends \$300 million on fertiliser subsidies and its minister of agriculture has requested a review of the subsidy level following roll-out of SSNM in the country.

Source: International Rice Research Institute (2006)

• **New methods to combat land degradation:** An important element of adaptation will be to prevent projected increases in the frequency of drought from leading to desertification. Approximately 2 billion people live in expanding drylands that currently cover 40% of the earth's surface. Protecting the biophysical foundations of agriculture – biodiversity, forests, livestock, soils, and water, are essential to combating the spread of desertification.<sup>28</sup> New techniques such as applying small amounts of fertilizer, or micro-dosing, increased grain yields by 30-50% in West Africa. Improved agro-forestry practices are helping regenerate nutrient-depleted soils in east Africa, while watershed programmes are reducing soil loss and increasing cropping intensity. Most adaptive practices will involve changes to farming or land management systems. Sometimes these systems can be transposed from elsewhere, others have to be developed and tested. This will require coherent programmes of information sharing, modelling of impacts, pilot programmes and extension services. Developing and testing such techniques is a global public good that would be a good focus for investments by the international community.

These global public goods are to some degree already funded internationally (for example, through the CGIAR or the World Bank), but they should be targeted more directly at adapting to future climate-change challenges, in addition to responding to current problems. Given the extent of the inevitable climate change that is already on the way work on these GPGs should be intensified.

<sup>&</sup>lt;sup>28</sup> In recognition of the problem, the United Nations declared 2006 the International Year of Deserts and Desertification.

#### Investment in these global public goods should be scaled up; through existing mechanisms or through new instruments.

As already noted, for adaptation to climate change to be tackled effectively it should form an integral part of national development plans and budget planning. In addition, it is important to ensure the specific GPGs discussed above are funded fully. As such there may be a case for greater dedicated sources of funding to support these initiatives. This could be achieved either through existing mechanisms such as the GEF and the CGIAR, or through a new dedicated global fund and partnership.

Experience suggests that such dedicated funds can play a useful role where insufficient attention is being paid to an area, or where working across countries would add value.<sup>29</sup> These funds take advantage of returns to scale and collaboration in cases where action is urgently needed. Past efforts have had some success. A recent review by the World Bank of 26 global funds (including the Prototype Carbon Fund and the Fund for the Implementation of the Montreal Protocol (MLF)) found that programmes delivering global public goods often add value, and rate well in their impacts on tackling the policy, institutional, infrastructural, and technological constraints that developing countries face.<sup>31</sup>

Effectiveness and efficiency suggests that the approach of choice should be built on existing mechanisms (such as the GEF). There are risks associated with a proliferation of vertical funds - in particular they can complicate efforts to co-ordinate aid and gain the full support of national governments.

#### 26.5 Risk management and risk preparedness: responding to disasters and resettling refugees.

#### More investment is required to manage and reduce the consequences of climate change.

Given the projected increase in frequency and intensity of climate-related disasters, the international community should support greater investment in managing and reducing the consequences of climate change through better risk management and preparedness, including improving mechanisms for refugee resettlement. This is especially important given that a recent World Bank report concludes: "[r]e-allocation is the primary fiscal response to natural disasters. Disasters have little impact on trends in total aid flows" <sup>3</sup>

Disaster risk reduction (DRR) includes the whole spectrum of prevention, preparedness, response and recovery. It focuses primarily on reducing the vulnerability of poor people by building capacity and livelihood resilience. DRR involves learning lessons from previous natural disasters, and working with governments at the local, national and regional levels to address the fundamental causes and consequences of the loss of lives and livelihoods. This includes:

- Reforming national disaster management agencies and establishing stronger co-. ordination mechanisms between relevant line ministries;
- Linking community-level experience with national-level policy making;
- Strengthening building codes and land-use;
- Establishing well-resourced and prepared response systems with a focus on national and local capacity.

The key to successful DRR is ensuring it is integrated into development and humanitarian policy and planning. More effective financing for DRR should be based on country led approaches where national governments are accountable and committed to long-term investment.

<sup>&</sup>lt;sup>29</sup> For a discussion of strengths and weaknesses of vertical funds, see DFID Practice Paper (2006b) How to work effectively with global funds and partnerships

World Bank (2004)

<sup>&</sup>lt;sup>31</sup> Benson and Clay (2004)

While DRR will be essential in improving the resilience and capacity of poor people to manage a changing climate, it is impossible to avoid disasters altogether. Funding for humanitarian aid and improvement in the institutions and mechanisms for disaster recovery are critical. (See Parts II and V for a discussion of disaster recovery.) The international community has recognized the need for better, more integrated disaster-recovery systems that can react with greater agility, and has taken steps in that direction.

The disaster relief fund administered by the UN Office for the Co-ordination of Humanitarian Affairs has recently been renamed and re-launched as the Central Emergency Response Fund. The fund, launched in March 2006, has a target of \$500 million (of which \$222 million has been contributed so far).<sup>32</sup> UN agencies will be able to access these funds within 72 hours of a crisis. Individual agencies are also proposing to increase the sums that they can allocate to emergencies.<sup>33</sup> As discussed in Chapter 20, this is reactive adaptation funding; but climate change will bring more disasters to react to, even with investment in preventive measures. This funding will need to continue to rise significantly.

At the macroeconomic level, the IMF has recently introduced an exogenous shocks facility (ESF) that should help with recovery from natural disasters or commodity price shocks, or indeed any "event that has a significant negative impact on the economy and is beyond the control of the government". The ESF will become effective once the multilateral debt relief initiative is officially implemented. The IMF already has facilities to provide assistance to countries hit by certain types of shocks - those in post-conflict situations (Emergency Post-Conflict Assistance, or EPCA) and countries afflicted by natural disasters (Emergency Natural Disaster Assistance, or ENDA). Assistance is also provided under the Compensatory Financing Facility (CFF). These instruments have not been heavily used and the effectiveness of the ESF should therefore be monitored; but, in principle it is a sound idea, and the emphasis should be on ensuring it can work well and is co-ordinated with other facilities.

Even with strong and rapid action to manage the consequences of climate change through adaptation, in some cases the only effective adaptation response will be to migrate to higher land or safer areas with greater access to food and water. Adequate arrangements will be required in extreme cases where populations must be resettled, most notably in the case of the vulnerable small island states. (See Part II for details). The United Nations Refugee Agency, United Nations Office for the Co-ordination of Humanitarian Affairs, and the International Organisation for Migration (UNHCR, OCHA, and IOM) should take on expanded roles for resettlement if others do not step forward to do so, given the permanent nature of such migration in response to climate change.

Recipient countries should develop reception and resettlement terms and strategies, with possible cost sharing across a broader range of countries on equity grounds. There are some very limited precedents from other organized resettlements of populations, often in forced circumstances. For example, when volcanic eruptions made much of Montserrat's housing uninhabitable in the 1990s, residents were given the option of moving to the UK or Antigua, and more than half of the population resettled. In that case, because Montserrat is a British overseas territory, responsibility for action was relatively clear. By contrast, in the future much of the resettlement may have to be across international borders, so arranging it and sharing costs will likely be much more complex.<sup>34</sup> Managing these resettlements will require not only funding, but also political will and co-operation.

#### 26.6 Conclusion

Reducing the vulnerability of poor people to climate variability and climate change should be the starting point for adaptation efforts in developing countries. Poverty limits the ability to cope with and recover from climate shocks — particularly when combined with other stresses, such as a high disease burden, land degradation, weak institutions, governance challenges and conflict. Poor people do adapt, but are constrained by limited additional resources.

<sup>&</sup>lt;sup>32</sup> Note that this is not only for climate related disasters.

<sup>&</sup>lt;sup>33</sup> For example, in 2006 UNICEF proposes to increase their Emergency Programme Fund ceiling from \$25million to \$75million per biennium. <sup>34</sup>Commission for Africa (2005); UN Habitat

If the international community is to continue its commitment to ambitious development aspirations, support to developing countries in adapting to climate change will be essential. The key mechanism for doing this will be following through delivery on commitments to scale up aid for development, since adaptation is a crosscutting challenge that will affect all aspects of development. Specifically, it is crucial that developed countries live up to the commitments they made at Monterrey 2002, EU June 2005 and the G8 Gleneagles meeting in 2005 and related recent international fora. And mainstreaming climate change into development priorities and measures will help ensure consistency between action to achieve adaptation to climate change and action for growth and poverty reduction, on all its dimensions.

The other major area for action is in providing global public goods (GPGs) for adaptation. This will require increased international co-operation and perhaps also dedicated funding sources for GPGs. Key GPGs include improved monitoring and prediction of climate change, better modelling of impacts, the provision of drought- and flood-resistant crops. It also requires planning approaches and infrastructure design better suited to a world of climate change. Further investment will also be required to improve mechanisms for improving risk management and preparedness, disaster response and refugee resettlement.

#### References

<u>Adger W. N.</u>, (2005): 'Governing natural resources: institutional adaptation and resilience'. In F. Berkhout, M. Leach and I. Scoones (eds.) Negotoating Environmental Change: New Perspectives from Social Science. 193-208. Cheltenham: Edward Elgar.

Agrawala, S. ed. (2005): 'Bridge over troubled waters: Linking climate change and development', Paris: OECD.

Atkinson, A. B ed. (2004) 'New sources of development finance — UNU-WIDER Studies in Development Economics', Oxford: Oxford University Press.

Baer, P (2006:) 'Adaptation to Climate Change: Who Pays Whom?' in Fairness in Adaptation to Climate Change, eds. W.N. Adger et al. Cambridge, MA: MIT Press

Bals, C., I. Burton, S. Butzengeiger, Andrew Dlugolecki, Eugene Gurenko, Erik Hoekstra, Peter Höppe, Ritu Kumar, Joanne Linnerooth-Bayer, Reinhard Mechler, Koko Warner, MCII (2005): 'Insurance related options for adaptation to climate change, available from <a href="http://www.germanwatch.org/rio/c11insur.pdf">http://www.germanwatch.org/rio/c11insur.pdf</a>

Benson, C. and E. Clay, (2004): 'Understanding the economic and financial impacts of natural disasters', World Bank, Disaster Risk Management Series No. 4.

Burton, I. (2006) `Adapt and Thrive: Options for Reducing the Climate Change Adaptation Deficit' in Policy Options issue December 2005-January 2006 Global Warming - A Perfect Storm available from <a href="http://www.irpp.org/po/archive/dec05/burton.pdf">http://www.irpp.org/po/archive/dec05/burton.pdf</a>

Bouwer, L.M. and J.C. Aerts, March 2006H (2006): 'Financing climate change adaptation', Disasters 30: No 1.

Commission for Africa (2005): 'Our Common Interest – report of the Commission for Africa', London: Penguin.

CRMG/World Bank (2006): 'Global Index Insurance Facility (GIIF), Concept Note (Synopsis)', Washington, DC: Commodity Risk Management Group (CRMG), ARD, World Bank, available from <u>http://www.proventionconsortium.org/themes/default/pdfs/GIIF\_overview\_Feb06.pdf</u>

Environmental Resources Management (2006): 'Natural disaster and Disaster Risk Reduction Measures- a desk review of costs and benefits' London: DIFID.

Huq, S. (2006): 'Adaptation funding after Montreal' a report for Tiempo Climate Newswatch, available at <u>http://www.cru.uea.ac.uk/tiempo/newswatch/report060401.htm</u> - Huq 2006 is referred to several times in refs – which publication specifically?

Huq, S. (2006): 'Climate change and development links', Gatekeeper Series 123 with Hannah Reid and Laurel A Murray. Huq 2006 is referred to several times in refs – which publication specifically

IMF (2005): Finance & Development **42**(4), December.

IPCC (1999): 'Aviation and the Global Atmosphere. A Special Report of IPCC Working Groups I and III in collaboration with the Scientific Assessment Panel to the Montreal Protocol on Substances that Deplete the Ozone Layer', J.E. Penner et al. eds., Cambridge: Cambridge University Press.

International Rice Research Institute (2006): 'Climate change and rice cropping systems: Potential adaptation and mitigation strategies', Philippines: IRRI, available at www.sternreview.org.uk < http://www.sternreview.org.uk >

Mechler, R., J. Linnerooth-Bayer, D. Peppiatt (2006): ProVention/IIASA study, 'Micro insurance for natural disaster risks in developing countries: benefits, limitations and viability'

Mueller, B. (2006): 'Adaptation Funding and the World Bank Investment Framework Initiative', Background Report prepared for the Gleneagles Dialogue Government Working Groups Mexico June 2006.

Mueller, B. (2006): 'Montreal 2005: What happened and what it means', Working Paper of the Oxford Institute of Energy Studies, EV35, Oxford: Oxford Institute for Energy Studies.

Mueller, B. and C. Hepburn (2006 forthcoming): 'An international air travel adaptation levy (IATAL): an outline proposal', need permission to quote

OECD (2005) http://www.oecd.org/dataoecd/57/30/35320618.pdf

OECD (2004) International Development Statistics Online Databases, www.oecd.org/dac/stats/idsonline.

Pew Centre On Global Climate Change (2005): 'International Climate Efforts Beyond 2012: Report Of The Climate Dialogue At Pocantico', Virginia: Pew Centre.

Raitzer, D. A (2003) *Benefit-Cost Meta-Analysis of Investment in the International Agricultural Research Centres of the CGIAR.* Report prepared on behalf of the CGIAR Standing Panel on Impact Assessment, Science Council Secretariat, Food and Agriculture Organization of the United Nations (FAO)

Sperling, F., and F. Szekely, (2005): 'Disaster risk management in a changing climate', Discussion Paper, prepared for the World Conference on Disaster Reduction on behalf of the Vulnerability and Adaptation Resource Group.

Sperling, F. (ed) (2003): 'Poverty & Climate Change: Reducing the Vulnerability of the Poor through Adaptation', by a consortium of 10 donors including the AfDB, AsDB, DFID, Netherlands, EC, Germany, OECD, UNDP, UNEP and the World Bank (VARG).

Tol, R.S.J, S. Fankhauser and J.B. Smith (1998): 'The scope for adaptation to climate change: what can we learn from the impact literature?', Global Environmental Change, 8, Number 2(15): 109-123

UK Department for International Development (2006a): 'Eliminating world poverty: Making governance work for the poor', London: DIFID.

UK Department for International Development (2006b) 'Practice Paper: How to work effectively with global funds and partnership', London: DIFID.

UNCTAD (2005): 'World Investment Report - FDI from Developing and Transition Economies-Implications for Development', New York: United Nations.

Van Aalst, M. and Agrawala, S. (2005) "Analysis of Donor-supported Activities and national Plans" in Bridge Over Troubled Waters: Linking climate change and development, Agrawala, S. ed. Paris: OECD.

World Bank (2004): 'Addressing the challenges of globalisation: an independent evaluation of the World Banks approach to global programmes' Washington, DC: World Bank.

World Bank (2006a): 'An Investment Framework for Clean Energy & Development: A Progress Report', Washington, DC: World Bank.

World Bank (2006b): 'Global Development Finance: the Development potential of surging capital flows', Washington, DC: World Bank.

World Bank (2006c): 'World Development Indicators', Washington, DC: World Bank.

World Bank (2005): 'Scaling up micro insurance: the case of weather insurance for smallholders in India', Washington, DC: World Bank.

World Food Programme Executive Board Annual Session (2006): Progress Report on the Ethiopia Drought Insurance Pilot Project, Rome: WFP.

## 27 Conclusions: Building and Sustaining International Co-operation on Climate Change

#### **Key Messages**

- Very strong reductions in carbon emissions are required to reduce the risks of climate change. They are likely to provide benefits well in excess of the costs. Indeed the costs of not acting strongly are likely to be very high.
- Action is urgent since stocks of GHGs are rapidly approaching dangerous levels, there will be heavy investment in energy infrastructure that could lock in future emissions, and it will take time to develop technologies that deliver zero emissions at low cost.
- Without a clear perspective on **the long-term goals for stabilisation** of greenhouse gas concentrations in the atmosphere, it is unlikely that action will be sufficient to meet the objective.
- Action must include mitigation, innovation and adaptation, and there are many opportunities to start now, including where there are immediate benefits and where large-scale pilot programmes will generate valuable experience
- **Countries should agree a broad set of mutual responsibilities** to contribute to the overall goal of reducing the risks of climate change. These responsibilities should take account of costs and the ability to bear them, as well as starting points, prospects for growth and past histories.
- The challenge now is to broaden and deepen participation across all the relevant dimensions of action including co-operation to create carbon prices and markets, to accelerate innovation and deployment of low-carbon technologies, to reverse emissions from land-use change and to help poor countries adapt to the worst impacts of climate change,

#### 27.1 Introduction

This Report has considered the economics of climate change, and has come to some clear and strong conclusions.

That the science of climate change is robust, and that the risks of a "business as usual" path for climate change are very serious.

What happens in the next 10 or 20 years will have a profound effect on the climate in the second half of this century and in the next. Actions now and over the coming decades could create risks of major disruption to economic and social activity, on a scale similar to those associated with the great wars and the economic depression of the first half of the 20<sup>th</sup> century. And it will be difficult or impossible to reverse these changes.

Second, and in contrast, the costs of action – reducing greenhouse gas emissions to avoid the worst impacts of climate change – can be limited to around 1% of global GDP.

Third, prompt and strong action is, therefore, clearly warranted. Because climate change is a global problem, the response to it must be international. And it must be based on a shared vision of long-term goals and agreement on frameworks that will accelerate action over the next decade.

Fourth, the economics can provide a strong foundation for developing policy frameworks to guide action, reducing the costs by providing flexibility over how, when and where emissions are reduced. The costs of acting on climate change will be manageable if the right policy

frameworks are in place. There are also benefits along the way, if policy is designed well, for energy security, environmental quality, health and access to energy for poor people. These policy frameworks must deliver on three fronts: creating a price for carbon, via, taxes, trading or regulation; promoting the development and deployment of new technologies; and deepening understanding of the problems, thus changing preferences and behaviour and overcoming market barriers that might inhibit action, notably on energy efficiency.

This final chapter considers the next steps that could be taken to bring about more effective and better co-ordinated international action on climate change.

The key building blocks for any collective action include

- Developing a shared understanding of the long-term goals for climate policy
- Building effective institutions for co-operation
- Creating the conditions for collective action

#### 27.2 Developing a shared understanding of the long-term goals for climate policy

The voluntary nature of collective action means that each individual country has to be committed to playing their part in responding to the challenge. Commitment ultimately comes from the understanding that climate change is a serious and urgent issue, and that through co-operation the risks can be reduced to the benefit of all.

There is an urgent need for public and international debate on the appropriate range for stabilisation of greenhouse gases in the atmosphere. A broad consensus on the long-term goals for the stabilisation of greenhouse gases in the atmosphere, or for comparable measures including cumulative emissions over long time scales, would underpin a shared understanding of the scale of the challenge for both mitigation and adaptation. Without a long-term goal, there are grave risks that a series of fragmentary or short-term commitments would lead to inconsistent policies that would raise the costs of action and fail to make a significant impact in reducing emissions.

The IPCC plays a vital part in assessing the scientific evidence and providing clear nontechnical summaries that allow the issues to be widely debated. Long-term goals should be regularly revised in the light of its findings, and other developments, particularly concerning the development of technologies.

An improved understanding of the likely impacts of climate change on each region and country, and the impacts on the most vulnerable, should inform the international response. More research is required on key regional weather systems including the impact on monsoon rains, and funding is essential to fill the gaps in the Global Climate Observation System including over Africa. It will also be very important to deepen understanding of the implications of sea level rise for vulnerable people in low-lying countries and small island states.

Shared assessments of the potential of technologies for mitigation and adaptation are also essential to guide policy-makers in developing effective approaches to co-ordinate increases in national and international support.

#### 27.3 Building the institutions for effective co-operation

The current institutions for monitoring, reporting and verification of emissions, established under the UNFCCC and Kyoto Protocol are basically sound. They have laid important foundations and should form a key element of continuing co-operation. But they are just a beginning: the challenge now is to expand the scale of activities and put them on a secure footing for sustained and long-term action. In a number of dimensions this will require that the world advances strongly and develops and adapts to institutional structures and methods of collaboration.

The Kyoto Protocol has also established an effective basis for the registration of formal intergovernmental trading in emissions. The development of parallel regional emissions trading schemes, including some which are outside the Kyoto framework, presents a new set of challenges. Trading between these schemes requires further development of institutions and mechanisms.

A transformation of flows of carbon finance, linked to strong and effective national policy in developing countries, will be required to support the transition to a low-carbon global economy. Other sources of finance are also required to work alongside the carbon markets, including the Global Environment Facility and the range of instruments available to the IFIs. The IFIs can play a valuable role in accelerating the process: the establishment of a Clean Energy Investment Framework by the World Bank and the regional development banks offers significant potential to do this.

Both multilateral and co-ordinated action could be enhanced by building a stronger institutional base for monitoring and reporting policy action to reduce greenhouse gas emissions and support innovation. This could include developing an enhanced role for institutions such as the IMF, World Bank, OECD and IEA in monitoring and reporting on relevant policy implementation.

The challenges of mitigation and adaptation are becoming a core part of the management of the economy, and it is essential that economic and finance ministries develop their capacity to shape effective policy responses.

#### 27.4 Creating the conditions for collective action

Effective action to reduce global emissions to a level consistent with the stabilisation of greenhouse gases in the atmosphere will require the broadest possible participation. Achieving effective and co-ordinated action on climate change will require international frameworks that allow countries to establish mutual responsibilities across the full range of dimensions of action.

But this does not mean that no action can begin in advance of agreement on the next phase of multilateral co-operation. Pilot programmes could and should begin early, building on the recent initiatives by the multilateral development banks to develop frameworks for investment in clean energy and energy efficiency. This process will depend on early signals from developed countries about the likely role of carbon finance mechanisms beyond 2012.

The negotiating process could be designed to support energetic and mutually reinforcing action, bringing forward increasingly ambitious responses as countries begin to make tentative offers. It may be helpful to begin a dialogue on the basis of pre-commitments: offers from countries which do not become binding unless reciprocal offers are made. The EU has already begun to do this: the European Council declared in March 2005 that it was ready to begin exploring with other developed countries the scope for targets in the range of 15-30% reduction of emissions by 2020.

Creating the conditions for collective action will require a step change in political leadership. The first commitment period of the Kyoto Protocol ends in 2012. This is already too short a time horizon for those who are making investment decisions in long-lived capital stock. Uncertainty on the international framework makes it more difficult for national policy-makers to give clear signals to investors. Agreement on the key elements of international frameworks for action should be an urgent priority for all areas of government policy – extending beyond the remit of environment ministries to include heads of state, foreign ministers and ministers of finance

Some of the elements of future international co-operation are becoming clear. At a minimum, they should include

• *Emissions trading:* Expanding and linking the growing number of emissions trading schemes around the world are powerful ways to promote cost-effective reductions in emissions and to bring forward action in developing countries: strong targets in rich

countries could drive flows amounting to tens of billions of dollars each year to support the transition to low-carbon development paths. And it is these decisions by private investors that will, over time, drive emissions down. Governments must create the frameworks but it will be largely the private sector that makes the investments. For them to act effectively the market signals must be credible.

- *Technology co-operation:* Informal co-ordination as well as formal agreements can boost the effectiveness of investments in innovation around the world. Globally, support for energy R&D should at least double, and support for the deployment of new low-carbon technologies should increase up to five-fold. International co-operation on product standards is a powerful way to boost energy efficiency.
- Action to reduce deforestation: The loss of natural forests around the world contributes more emissions each year than the transport sector. Curbing deforestation is a highly cost-effective way to reduce emissions; large-scale international pilot programmes to explore the best ways to do this could get underway very quickly.
- Adaptation: The poorest countries are most vulnerable to climate change. It is essential that climate change be fully integrated into development policy, and that rich countries honour their pledges to increase support through overseas development assistance. International funding should also support improved regional information on climate change impacts and research into new crop varieties that will be more resilient to drought and flood.

#### 27.5 Conclusions

This Review has focused on the economics of risk and uncertainty, using a wide range of economic tools to tackle the challenges of a global problem with profound long-term implications. Much more work is required, by scientists and economists, to tackle the analytical challenges and resolve some of the uncertainties across a broad front. But it is already very clear that the economic risks of inaction in the face of climate change are very severe.

There are ways to reduce the risks of climate change. With the right incentives, the private sector will respond and can deliver solutions. The stabilisation of greenhouse gas concentrations in the atmosphere is feasible, at significant but manageable costs. Delay would be costly and dangerous.

The policy tools exist to create the incentives required to change investment patterns and move the global economy onto a low-carbon path. This must go hand-in-hand with increased action to adapt to the impacts of the climate change that can no longer be avoided.

Above all, reducing the risks of climate change requires collective action. It requires cooperation between countries, through international frameworks that support the achievement of shared goals. It requires a partnership between the public and private sector, working with civil society and with individuals. It is still possible to avoid the worst impacts of climate change, through strong collective action starting from now.